NEW ASTRA PRICE/SPECIFICATION GUIDE

4 October 2016 | Model Year 2017





PROUD SPONSOR OF OUR NATIONAL FOOTBALL TEAMS









NEW ASTRA CUSTOMER OFFERS

At Vauxhall we know that customers appreciate flexibility. Not only do we have an extensive range of New Astra models to choose from, but we have a range of ways to purchase too. Here's an example of our Flexible PCP programme:

IT'S LOOKING GOOD. **SRi 1.4i TURBO (150PS)**



FLEXIBLE PCP* Representative example:

47 Monthly Payments of	£199
On-the-road cash price including customer saving	£19,455.41
Vauxhall Deposit Contribution	£1,000
Customer Deposit	£3,999
Total Amount of Credit	£14,456.41
Interest Charges	£1,548.59
Total Amount Payable	£21,004
Optional Final Payment (GFV)	£6,652
Fixed Rate of Interest per year, true	3.64%
Mileage per annum	8,000
Excess mileage charge, per mile	£0.09
Duration of Agreement	48 months
APR Representative	3.7% APR

For even more great deals contact your local Retailer or call 0345 600 1500 or visit www.vauxhall.co.uk/offers

New Astra Price/

NEW ASTRA COMPANY CAR DRIVER/FLEET INFORMATION

 CO_2

DESIGN AND TECH LINE HIGH SPEC, LOW P11D

Specifically developed for businesses and company car drivers alike, our Design and Tech Line models are seriously fit for Fleet.

Design models (Insignia, Astra and Corsa) all feature very low P11D values, generous standard specification with a choice of high tech ecoFLEX engines for great fuel economy and low emissions including the 'whisper diesel' 1.6CDTi (from 88g/km and 85.6mpg combined).

For even more standard specification, step up to our Tech Line range (Insignia, Astra, Mokka, Zafira Tourer and Meriva) again you are guaranteed low P11D values, plus great standard kit including Sat Nav (in lieu of parking sensors and Winter Pack on Meriva), Bluetooth®, USB connection and digital radio (excluding Meriva).

With Design and Tech Line you can take for granted low Whole Life Costs and low company car driver taxation.

COMPANY CAR DRIVER FREE* 3 DAY TEST DRIVE

Our free* 3 Day Test Drive programme is open to all Company Car Drivers which allows you to choose any model in the current Vauxhall line-up (excluding all VXR models and Commercial Vehicles), with full insurance cover provided, to give you a meaningful length of time to make an informed decision about your next company car.

Click below to book your free* test drive www.vauxhall3dtd.co.uk or call 0870 240 4848**

BENEFIT IN KIND COMPANY CAR TAXATION†

The car benefit charge will be the car's list price (including VAT, options and accessories fitted, delivery to Retailer and number plates, but excluding Vehicle Excise Duty and new vehicle first registration fee) multiplied by the percentage charge for the $\rm CO_2$ emissions band in which the car falls (see table opposite). Multiply this figure by your personal income tax rate (20% for Basic Rate, 40% for Higher Rate) to calculate your annual benefit in kind tax liability.

Example:

New Astra Tech Line 1.6CDTi (110PS) Start/Stop ecoFLEX 5-door hatchback (CO₂ emissions 88g/km)

On-the-road RRP	£18815.00
Deduct: Vehicle Excise Duty	(£0.00)
New vehicle first registration fee	(£55.00)
Effective list price	£18760.00
Add: Optional two-coat metallic p	aint
	£555.00

List price for tax purposes (F	?11D value)
	£19315.00
Car benefit charge	
2016-17 tax year (18%)	£3476.00

benefit in kind tax dabidity	
(2016-17 tax year)	
Basic Rate (20%) tax paver	

Basic Rate (20%) tax payer	£695.20
Higher Rate (40%) tax payer	£1390.40

^{† =} Please note this Price Guide provides taxation information as a guide only. Vauxhall does not provide taxation guidance. Drivers should always take professional advice on their own tax position.

emissions	price to be taxed			
in grams per kilometre	Petrol 2016-17 tax year	Diesel 2016-17 tax year		
up to 50	7	10		
51-75	11	14		
76-94	15	18		
95-99	16	19		
100-104	17	20		
105-109	18	21		
110-114	19	22		
115-119	20	23		
120-124	21	24		
125-129	22	25		
130-134	23	26		
135-139	24	27		
140-144	25	28		
145-149	26	29		
150-154	27	30		
155-159	28	31		
160-164	29	32		
165-169	30	33		
170-174	31	34		
175-179	32	35		
180-184	33	36		
185-189	34	37		
190-194	35	37		
195-199	36	37		
200 and above	37	37		

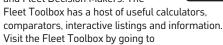
Percentage of car's

To calculate your own personal liability a car tax calculator is available at: https://www.vauxhallfleet.co.uk/toolbox

*The free 3 Day Test Drive programme is open to Company Car Drivers and excludes fuel and lubricants; congestion charges; parking and speeding fines and the £250 insurance excess (if applicable). It features a wide selection of models from the Vauxhall range (excluding all VXR models and Commercial Vehicles and subject to availability). Drivers must be aged 25 years or over, have held a full driving licence for at least a year and hold a major credit card. You will need to have your driving licence (and proof of identity (i.e. passport) where the driving licence is not a photocard licence) when your car is delivered. While every effort will be made to ensure that at least 3 days are provided for the test drive, this cannot always be guaranteed due to delivery and collection dates and timings. Available for UK Mainland only. Terms and conditions apply. **Telephone lines open Monday-Friday 9.00am to 5.00pm excluding Bank Holidays. Calls may be recorded or monitored for quality and/or training purposes.

FLEET TOOLBOX

Discover the facts in our online Toolbox for both Company Car Drivers and Fleet Decision Makers. The



www.vauxhall-toolbox.co.uk

ROADTRIP APP

The Vauxhall RoadTrip App is a free app that calculates and logs your mileage expenses for any UK business trips and generates reports to help you complete your mileage claims. Available for both iPhone and Android, visit www.vauxhall-toolbox.co.uk or visit the iPhone or Android stores and search for Vauxhall RoadTrip to download it to your smartphone or tablet.

CONTACT VAUXHALL FLEET

Please contact one of our dedicated sales teams who will be happy to help with your particular enquiry.

Company Car Drivers Call: 0345 111 2020

Email: company-car@vauxhallinfo.co.uk

Telephone lines are open

- Monday to Friday 8.00am-9.00pm
- Saturday and Sunday 9.00am-6.00pm

Fleet Decision Makers

Depending on the size of your fleet of vehicles, we have a dedicated team to handle your enquiries. The lines are open Monday to Friday excluding Bank Holidays.

1-24 vehicles

Call: **0845 076 2254** (8.30am-5.00pm) Email: **b2bsales@vauxhall.co.uk**

25+ vehicles

Call: **0870 010 0651** (8.30am-5.00pm) Email: **vauxhallfleet@vauxhall.co.uk**

Special Vehicles (Police, Fire and Ambulance) Call: **01525 408 320** (8.30am-5.00pm)

Email: vauxhallspecialvehicles@vauxhall.co.uk

New Astra Price/Specification Gui

NEW ASTRA RANGE HIGHLIGHTS

DESIGN £15,915-£21,410

Standard features include:

Exterior

- 16-inch alloy wheels
- Rear spoiler
- Chrome-effect upper window trim
- Black roof rails (Sports Tourer)

Interior

- Comfort front seats
- Steering column adjustable for reach and rake
- Steering wheel mounted audio controls
- Four speakers (front)

Infotainment

- R4.0 IntelliLink system
- IntelliLink smartphone projection
- 7-inch colour touchscreen
- AM/FM/DAB digital radio
- Bluetooth® audio streaming
- Bluetooth® mobile phone portal
- USB connection

Convenience

- Air conditioning
- Cruise control with speed limiter
- · Automatic lighting control
- Multi-function trip computer
- Electrically operated front and rear windows
- Electrically adjustable/heated door mirrors
- Remote control central locking

Safety

- Electronic Stability Programme (ESP) and Anti-lock Braking System (ABS)
- Hill start assist
- Driver's and front passenger's airbags
- Front seat side-impact airbags
- Full-size curtain airbags
- Tyre pressure monitoring system
- ISOFIX child seat restraint system for outer rear seats
- Seatbelt pretensioners for front and outer rear seats
- Height-adjustable front and rear seat head restraints
- Electronic engine deadlock immobiliser
- Door-to-door illumination
- LED daytime running lights

TECH LINE £16,615-£22,110

Features over Design:

Interior

- Leather-covered steering wheel
- Adjustable front armrest
- Six speakers (four front, two rear)

Infotainment

- Navi 900 IntelliLink system
- Fully integrated European sat nav system
- 8-inch colour touchscreen

ENERGY £17.915-£19.615

Features over Design:

Exterior

• 17-inch 10-spoke alloy wheels

Interio

- Heated three-spoke leather-covered steering wheel
- Heated front seats

SRi £18,515-£24,710

Features over Design:

Exterior

- 17-inch 5 twin-spoke alloy wheels
- Front fog lights
- Silver-effect roof rails (Sports Tourer)

Interior

- Leather-covered steering wheel
- Sports-style front seats
- Adjustable front armrest
- Storage pockets on front seat backs
- Six speakers (four front, two rear)

Convenience

- Rain-sensitive windscreen wipers
- Automatic lighting with tunnel detection
- Automatic anti-dazzle rear-view mirror
- Sport switch (not available on 1.4i (100PS) models)

Safety

- Vauxhall OnStar your personal connectivity and service assistant
- Driving Assistance Pack One featuring intelligent forward camera system:
- Lane departure warning with lane assist
- Traffic sign recognition
- Following distance indicator
- Forward collision alert with automatic city emergency braking
- Remote control alarm system (optional at extra cost on 1.4i (100PS) models)

SRi Nav models additionally feature

- Navi 900 IntelliLink system
- Fully integrated European sat nav system
- -8-inch colour touchscreen

ELITE £19,935-£25,430

Features over Design:

Exterior

- 17-inch multi-spoke alloy wheels
- Front fog lights
- Silver-effect roof rails (Sports Tourer)

Interior

- Heated leather-covered steering wheel
- Leather seat trim
- Sports-style front seats
- Four-way electrical lumbar adjustment
- Heated front and outer rear seats
- Adjustable front armrest
- Centre rear armrest
- Storage pockets on front seat backs
- Six speakers (four front, two rear)
- Front door sill covers
- Two rear USB charging points

Convenience

- Electronic dual-zone climate control
- Rain-sensitive windscreen wipers
- Automatic lighting control with tunnel detection
- Automatic anti-dazzle rear-view mirror
- Electrically folding door mirrors
- Electric parking brake

Safety

- Vauxhall OnStar your personal connectivity and service assistant
- Remote control alarm system

Elite Nav models additionally feature

- Navi 900 IntelliLink system
- Fully integrated European sat nav system
- -8-inch colour touchscreen

New Astra Price/Specification Guid

NEW ASTRA PRICES



Model 5-door hatchback	Price (£)	VAT (£)	Total (£)	On-the-road RRP (£)	CO ₂ (g/km)
DESIGN					
1.4i (100PS)	12633.33	2526.67	15160.00	15915.00	124
1.0i Turbo (105PS) S/S ecoFLEX	13216.67	2643.33	15860.00	16615.00	99
1.0i Turbo (105PS) S/S ecoFLEX Easytronic	13550.00	2710.00	16260.00	17015.00	96
1.4i Turbo (125PS)	13258.33	2651.67	15910.00	16665.00	124
1.4i Turbo (150PS) S/S auto	14633.33	2926.67	17560.00	1 8315.00	124
Diesel					
1.6CDTi (110PS)	14050.00	2810.00	16860.00		95
1.6CDTi (110PS) S/S ecoFLEX	14466.67	2893.33	17360.00		88
1.6CDTi (136PS) S/S	15037.50	3007.50	18045.00		99
1.6CDTi (136PS) auto	16137.50	3227.50	19365.00	20120.00	115
TECH LINE					
1.4i (100PS)	13216.67	2643.33	15860.00	16615.00	124
1.0i Turbo (105PS) S/S ecoFLEX	13800.00	2760.00	16560.00	17315.00	99
1.4i Turbo (125PS)	13841.67	2768.33	16610.00	17365.00	124
1.4i Turbo (150PS) S/S auto	15216.67	3043.33	18260.00	1 9015.00	124
Diesel					
1.6CDTi (110PS)	14633.33	2926.67	17560.00		95
1.6CDTi (110PS) S/S ecoFLEX	15050.00	3010.00	18060.00		88
1.6CDTi (136PS) S/S	15620.83	3124.17	18745.00		99
1.6CDTi (136PS) auto	16720.83	3344.17	20065.00	20820.00	115
ENERGY					
1.4i (100PS)	14300.00	2860.00	17160.00	17915.00	128
1.0i Turbo (105PS) S/S ecoFLEX	14883.33	2976.67	17860.00	1 8615.00	102
1.4i Turbo (125PS)	14925.00	2985.00	17910.00	18665.00	128
Diesel					
1.6CDTi (110PS)	15716.67	3143.33	18860.00	19615.00	97
SRi VAUXHALL@Star					
1.4i (100PS)	14800.00	2960.00	17760.00	1 8515.00	128
1.0i Turbo (105PS) S/S ecoFLEX	15383.33	3076.67	18460.00		102
1.4i Turbo (150PS)	15633.33	3126.67	18760.00	1 9515.00	128
1.4i Turbo (150PS) S/S auto	16800.00	3360.00	20160.00		127
1.6i Turbo (200PS) S/S	16795.83	3359.17	20155.00	21055.00	141
Diesel					
1.6CDTi (110PS)	16216.67		19460.00		97
1.6CDTi (110PS) S/S ecoFLEX	16633.33	3326.67	19960.00		91
1.6CDTi (136PS) S/S	17204.17	3440.83	20645.00		103
1.6CDTi (136PS) auto	18304.17	3660.83	21965.00		119
1.6CDTi BiTurbo (160PS) S/S	17716.67	3543.33	21260.00	22015.00	109

Model 5-door hatchback	Price (£)	VAT (£)	Total (£)	On-the-road RRP (£)	d CO ₂ (g/km)
SRI NAV VAUXHALL					
1.4i (100PS)	15383.33	3076.67	18460.00	19215.00	128
1.0i Turbo (105PS) S/S ecoFLEX	15966.67	3193.33	19160.00	19915.00	102
1.4i Turbo (150PS)	16216.67	3243.33	19460.00		128
1.4i Turbo (150PS) S/S auto	17383.33	3476.67	20860.00		127
1.6i Turbo (200PS) S/S	17379.17	3475.83	20855.00	21755.00	141
Diesel					
1.6CDTi (110PS)	16800.00	3360.00	20160.00		97
1.6CDTi (110PS) S/S ecoFLEX	17216.67	3443.33	20660.00		91
1.6CDTi (136PS) S/S	17787.50	3557.50	21345.00		103
1.6CDTi (136PS) auto	18887.50	3777.50	22665.00		119
1.6CDTi BiTurbo (160PS) S/S	18300.00	3660.00	21960.00	22715.00	109
ELITE VAUXHALL Star					
1.0i Turbo (105PS) S/S ecoFLEX	15983.33	3196.67	19180.00	19935.00	102
1.4i Turbo (150PS)	16233.33	3246.67	19480.00	20235.00	128
1.4i Turbo (150PS) S/S auto	17400.00	3480.00	20880.00	21635.00	127
1.6i Turbo (200PS) S/S	17395.83	3479.17	20875.00	21775.00	141
Diesel					
1.6CDTi (110PS)	16816.67	3363.33	20180.00		97
1.6CDTi (110PS) S/S ecoFLEX	17233.33	3446.67	20680.00		91
1.6CDTi (136PS) S/S	17804.17	3560.83	21365.00		103
1.6CDTi (136PS) auto	18904.17	3780.83	22685.00		119
1.6CDTi BiTurbo (160PS) S/S	18316.67	3663.33	21980.00	22735.00	109
ELITE NAV VAUXHALL@Star					
1.0i Turbo (105PS) S/S ecoFLEX	16566.67	3313.33	19880.00		102
1.4i Turbo (150PS)	16816.67	3363.33	20180.00	20935.00	128
1.4i Turbo (150PS) S/S auto	17983.33	3596.67	21580.00		127
1.6i Turbo (200PS) S/S	17979.17	3595.83	21575.00	22475.00	141
Diesel					
1.6CDTi (110PS)	17400.00	3480.00	20880.00		97
1.6CDTi (110PS) S/S ecoFLEX	17816.67	3563.33	21380.00		91
1.6CDTi (136PS) S/S	18387.50	3677.50	22065.00		103
1.6CDTi (136PS) auto	19487.50	3897.50	23385.00		119
1.6CDTi BiTurbo (160PS) S/S	18900.00	3780.00	22680.00	23435.00	109

Please note: On-the-road recommended retail prices (RRP) include number plates and delivery to Retailer of £700.00 (inc. £116.67 VAT), 12 months' Vehicle Excise Duty and new vehicle first registration fee of £55.00. Excludes fuel and insurance. S/S = Start/Stop.

New Astra Price/Specification Gui

NEW ASTRA PRICES



Model Sports Tourer	Price (£)	VAT (£)	Total (£)	On-the-road RRP (£)	l CO ₂ (g/km)*
DESIGN					
1.4i (100PS)	13708.33	2741.67	16450.00	17205.00	127
1.0i Turbo (105PS) S/S ecoFLEX	14291.67	2858.33	17150.00	17905.00	100
1.0i Turbo (105PS) S/S ecoFLEX Easytronic	14625.00	2925.00	17550.00	18305.00	97
1.4i Turbo (125PS)	14333.33	2866.67	17200.00	17955.00	127
1.4i Turbo (150PS) S/S auto	15708.33	3141.67	18850.00	19605.00	125
Diesel					
1.6CDTi (110PS)	15125.00	3025.00	18150.00		96
1.6CDTi (110PS) S/S ecoFLEX	15541.67	3108.33	18650.00		89
1.6CDTi (136PS) S/S	16112.50	3222.50	19335.00		101
1.6CDTi (136PS) auto	17212.50	3442.50	20655.00	21410.00	119
TECH LINE					
1.4i (100PS)	14291.67	2858.33	17150.00	17905.00	127
1.0i Turbo (105PS) S/S ecoFLEX	14875.00	2975.00	17850.00	18605.00	100
1.4i Turbo (125PS)	14916.67	2983.33	17900.00	18655.00	127
1.4i Turbo (150PS) S/S auto	16291.67	3258.33	19550.00	20305.00	125
Diesel					
1.6CDTi (110PS)	15708.33	3141.67	18850.00	19605.00	96
1.6CDTi (110PS) S/S ecoFLEX	16125.00	3225.00	19350.00	20105.00	89
1.6CDTi (136PS) S/S	16695.83	3339.17	20035.00	20790.00	101
1.6CDTi (136PS) auto	17795.83	3559.17	21355.00	22110.00	119
SRi VAUXHALL Star					
1.4i (100PS)	15875.00	3175.00	19050.00	19935.00	131
1.0i Turbo (105PS) S/S ecoFLEX	16458.33	3291.67	19750.00	20505.00	103
1.4i Turbo (125PS)	16500.00	3300.00	19800.00	20555.00	130
1.4i Turbo (150PS)	16708.33	3341.67	20050.00	20805.00	130
1.4i Turbo (150PS) S/S auto	17875.00	3575.00	21450.00	22205.00	128
1.6i Turbo (200PS) S/S	17870.83	3574.17	21445.00	22345.00	142
Diesel					
1.6CDTi (110PS)	17291.67	3458.33	20750.00		99
1.6CDTi (110PS) S/S ecoFLEX	17708.33	3541.67	21250.00		92
1.6CDTi (136PS) S/S	18279.17	3655.83	21935.00		104
1.6CDTi (136PS) auto	19379.17	3875.83	23255.00		122
1.6CDTi BiTurbo (160PS) S/S	18791.67	3758.33	22550.00	23305.00	109

Model Sports Tourer	Price (£)	VAT (£)	Total (£)	On-the-road RRP (£)	d CO ₂ (g/km)*
SRI NAV VAUXHALL@Star					
1.4i (100PS)	16458.33	3291.67	19750.00	20635.00	131
1.0i Turbo (105PS) S/S ecoFLEX	17041.67	3408.33	20450.00	21205.00	103
1.4i Turbo (125PS)	17083.33	3416.67	20500.00		130
1.4i Turbo (150PS)	17291.67	3458.33	20750.00		130
1.4i Turbo (150PS) S/S auto	18458.33	3691.67	22150.00		128
1.6i Turbo (200PS) S/S	18454.17	3690.83	22145.00	23045.00	142
Diesel					
1.6CDTi (110PS)	17875.00	3575.00	21450.00		99
1.6CDTi (110PS) S/S ecoFLEX	18291.67	3658.33	21950.00		92
1.6CDTi (136PS) S/S	18862.50	3772.50	22635.00		104
1.6CDTi (136PS) auto 1.6CDTi BiTurbo (160PS) S/S	19962.50 19375.00	3992.50 3875.00	23955.00 23250.00		122
	19375.00	38/5.00	23250.00	24005.00	109
ELITE VAUXHALL @Star					
1.0i Turbo (105PS) S/S ecoFLEX	17058.33	3411.67	20470.00		103
1.4i Turbo (125PS)	17100.00	3420.00	20520.00		130
1.4i Turbo (150PS)	17308.33	3461.67	20770.00		130
1.4i Turbo (150PS) S/S auto	18475.00	3695.00	22170.00		128
1.6i Turbo (200PS) S/S	18470.83	3694.17	22165.00	23065.00	142
Diesel	17001 (7	2570.22	24 / 70 00	22225.00	00
1.6CDTi (110PS)	17891.67	3578.33	21470.00		99
1.6CDTi (110PS) S/S ecoFLEX 1.6CDTi (136PS) S/S	18308.33 18879.17	3661.67 3775.83	21970.00 22655.00		92 104
1.6CDTi (136PS) 3/5 1.6CDTi (136PS) auto	19979.17	3775.83	23975.00		122
1.6CDTi BiTurbo (160PS) S/S	19391.67	3878.33	23270.00		109
ELITE NAV VAUXHALL Star	17371.07	3070.33	23270.00	24023.00	107
- 	47//4/7	252222	04470.00		100
1.0i Turbo (105PS) S/S ecoFLEX	17641.67	3528.33	21170.00		103
1.4i Turbo (125PS) 1.4i Turbo (150PS)	17683.33 17891.67	3536.67 3578.33	21220.00 21470.00		130 130
1.4i Turbo (150PS) 1.4i Turbo (150PS) S/S auto	17891.67	3811.67	21470.00		128
1.6i Turbo (200PS) S/S	19054.17	3810.83	22865.00		142
Diesel	17034.17	3010.03	22003.00	23703.00	142
1.6CDTi (110PS)	18475.00	3695.00	22170.00	22925.00	99
1.6CDTi (110PS) S/S ecoFLEX	18891.67	3778.33	22670.00		92
1.6CDTi (136PS) S/S	19462.50	3892.50	23355.00		104
1.6CDTi (136PS) auto	20562.50	4112.50	24675.00		122
1.6CDTi BiTurbo (160PS) S/S	19975.00	3995.00	23970.00		109

Please note: On-the-road recommended retail prices (RRP) include number plates and delivery to Retailer of £700.00 (inc. £116.67 VAT), 12 months' Vehicle Excise Duty and new vehicle first registration fee of £55.00. Excludes fuel and insurance. S/S = Start/Stop.

SAFETY

Driver/passenger airbags

- Driver's airbag Front passenger's airbag Two front seat side-impact airbags
- Full-size curtain airbags for driver and front and outer rear seat passengers

Seating

- Height-adjustable front seat head restraints Three height adjustable rear seat head restraints
- Anti-submarining ramps in all seats Prevents occupants sliding underneath the lap belt during a collision

Seatbelts

• Height adjustable front inertia-reel lap and diagonal seatbelts • Three inertia-reel lap and diagonal rear seatbelts • Front and outer rear seatbelt pretensioner system - Pretensioners tighten the seatbelt in the event of an accident limiting forward movement • Front and outer rear seatbelt force limiters – Reduces potential upper body injuries during a frontal impact • Front and rear 'seatbelt unfastened' audible warning and warning light

Child safety

• Deactivation switch for front passenger seat front airbag – Permits the safe use of a child seat in the front passenger seat • ISOFIX child seat mountings incorporating top tether anchor points located on outer rear seats (does not include child seat) - Allows ISOFIX child safety seats to be securely fixed into the car. The ISOFIX mounting system reduces forward movement in an accident and makes the child seat easier to install • Child-proof locks on rear doors

Driver/passenger safety

- Energy-absorbing steering column Pedal release system Reduces potential injury to the driver's legs and feet during a severe frontal impact • Laminated windscreen • Side-impact protection beams • Reinforced passenger safety cell • Deformation zones front and rear
- Burst-proof door locks and anti-jam door design

Pedestrian safety

- Bonnet/headlight/wiper structure Designed to reduce pedestrian head and upper body injuries
- Upper and lower bumper design Reduces upper and lower leg injuries

Stability

• Electronic Stability Programme (ESP) – Works in conjunction with the vehicle's electronic braking and engine systems to keep the car stable in many different situations. ESP monitors many different inputs to determine when the car starts to lose traction, it can then immediately respond by varying the brake pressure between up to three wheels and adjust the engine output to help correct the loss of traction and improve stability. ESP functions include: • Cornering brake control • Straight line stability control • Rollover mitigation • Drag torque control - Maintain stability on slippery roads when lifting off the accelerator or changing gear

Braking

- Anti-lock Braking System (ABS) Prevents the vehicle's wheels from locking up under heavy braking by momentarily reducing brake pressure at the appropriate wheel, ensuring that you can maintain control of the steering • Additional braking features - The same electronic systems used in the ABS and ESP also deliver exceptional braking performance • Emergency brake assist – When emergency braking is detected the vehicle automatically applies the maximum possible braking assistance • Fading brake support - Compensates for the effects of brake fade • Electronic brakeforce distribution - Automatically apportions the optimum braking force to each wheel
- Adaptive brake lights Automatically warns other road users of heavy braking Hill start assist -Briefly maintains rear brake pressure to stop the vehicle rolling back on an incline • Hazard warning lights

Tyre pressure

• Tyre pressure monitoring system

SECURITY

- Thatcham approved
- = Standard equipment. Q = Optional at extra cost.
- Fiergy 12.50 V Price (£) Total (£) `&` exc. VAT inc. VAT Standard security features • 'Key left in ignition' audible warning • Electronically protected audio equipment • Engine deadlock immobiliser • Visible Vehicle Identification Number (VIN) • Locking wheel bolts for alloy wheels • Freewheeling door locks Remote control central locking • Operates on doors, tailgate and fuel filler flap • Deadlocking • Central locking activation switch on facia • One folding key/one static key each with integral remote control function Remote control ultrasonic security alarm system • Remote control (operates in conjunction with central locking) • Ultrasonic interior sensors • Tilt sensor O^1 O_{1,2} O^1 216.67 260.00

lew Astra Price/Specification Guid

DRIVER ASSISTANCE	Desi:	1 1 1 1 1 1 1 1 1 1 1 1 1 1 1 1 1 1 1	fine.	(A)	Filie	Price (£) exc. VAT	Total (£) inc. VAT
Steering • Speed sensitive electrically assisted power steering	•	•	•	•	•		
Cruise control with speed limiter: The cruise control feature enables you to maintain a constant speed – making it ideal for economical motorway driving. The speed limiter function can be set to ensure that you do not exceed the speed limit and can be easily overridden if required. • Steering wheel mounted controls	•	•	•	•	•		
Electric parking brake				0	•	195.83	235.00
Priving Assistance Pack One A wide range of class-leading driver assistance and safety features are controlled by the front camera system Forward collision alert with automatic city emergency braking: In certain circumstances and at speeds above 5mph warns when approaching another vehicle too quickly. At speeds above 5mph and up to 53mph the system provides additional braking support to help the driver brake more quickly and effectively in an emergency situation. At speeds above 5mph and up to 37mph if no avoiding action is taken by the driver, the system automatically slows the vehicle with emergency braking. • Visual warnings – projected onto windscreen and shown in the instrument cluster • Audible warning • Additional braking support • Low speed collision mitigation braking Traffic sign recognition: Detects and then displays speed limits, reducing uncertainty and the risk of speeding. • Recognises different road signs, including temporary speed restrictions • Displays reminder in the driver information centre Following distance indicator: Indicates how many seconds you are behind the vehicle in front – helping you maintain a safe distance. • Timings are shown in the driver information centre Lane departure warning with lane assist: If the driver has not actively steered or signalled, the lane departure warning system warns when the car moves outside of lane markings at speeds above 35mph. The lane keep assist function additionally provides gentle steering correction to help drivers keep in their lane if no active inputs are made. • Warning light in instrument cluster • Audible warning • Steering wheel 'nudge' warning • Facia on/off switch • Both systems switch to standby when in road works or when road markings are confused Please note: Design, Tech Line and Energy models are upgraded to include • Twin front reading lights with illuminated switches • Twin rear reading lights with illuminated switches • Ambient LED facia/centre console downlighter • Driver's and front passenger's illuminated	0	0	0	•	0	670.83 479.17	805.00 575.00
 Front and rear parking distance sensors (Design and Energy models upgraded to six speakers) Audible warning Distance warning graphic shown in driver information display 	0	0	0	0	0	383.33	460.00
Sport switch (not available on 1.4i (100PS) models) • Facia mounted sport switch				•			

DRIVER ASSISTANCE	Desi:	£ / 4	\$	بعد		Price (£)	Total (£)
DRIVER ASSISTANCE		\$\\\\\\\\\\\\\\\\\\\\\\\\\\\\\\\\\\\\\		Kijis /	<u> </u>	exc. VAT	inc. VAT
Parking Pack (includes front and rear parking distance sensors)							
Intelligent ultrasonic sensors form part of the solution for today's crowded roads and car parks – delivering exceptional assistance both							
when parking and protecting you on the open road.							
Advanced park assist:							
Advanced park assist not only detects suitable parking spaces but also expertly steers into them for you.							
All you have to do is to drive forward or reverse. The system works with both parallel and bay parking.							
 Ultrasonic side sensors with four-metre range Ultrasonic front and rear parking sensors with a two-metre range 							
Fully automated steering Detailed forward/reverse instructions are shown in the instrument cluster							
Side blind spot alert:							
Side blind spot alert helps prevent potential collisions with other vehicles 'hidden' in the vehicle's side blind spots. If a vehicle enters one of			0	0		512.50	615.00
the blind spots a warning light illuminates in the relevant door mirror.							
 Ultrasonic side sensors with three-metre range LED warning light in door mirrors 							
 Audible warning is sounded if the indicators are used and the system has detected another vehicle 							
Electrically folding door mirrors (fitted as standard on Elite models)							
Rear-view camera:							
The rear-view camera gives a clear view of the area behind your car and helps place the car perfectly, without needing to							
strain your neck.							
• Activated when reverse gear selected • Camera view appears in infotainment screen							
 Rear bumper and one-metre grid lines shown as reference points 							

DRIVER INFORMATION

		en		

• Speedometer • Rev counter • Digital fuel gauge with low fuel level warning	light • Digital water temperature
gauge with warning light • Shift-up/down indication light - Indicates when to	change gear for optimum fuel economy

Driver information display (centrally located in instrument cluster)

- Monochrome display (upgraded to colour on SRi Nav and Elite Nav models) Displays trip computer data Total mileage
- Service-due indicator Oil life Tyre pressure monitoring system

Multi-function trip computer (displayed on driver information display)

- Trip mileage Vehicle range based on remaining fuel Average speed Average fuel economy
- Instantaneous fuel economy Driving time

Central facia display (format dependent on infotainment unit)

- Audio information Digital clock with automatic RDS time adjustment Outside air temperature with ice warning function Additional features dependent on infotainment unit (see infotainment for details)
- = Standard equipment. = Optional at extra cost.

INTERIOR STYLING		\$ 25.3 20.3	Energi	i di	Ellie	Price (£) exc. VAT	Total (£) inc. VAT
Design interior décor							
Steering wheel: • Three-spoke design • Satin chrome-effect bezel							
Facia and door trim: • Black facia with Antelao Sand trim inserts • Black door panels with black Atlantis cloth inserts • Antelao Sand trim inserts on front doors • Chrome-effect interior door handles	•						
Seat trim: • Talino fabric seat trim inserts • Plain black fabric side bolsters and surrounds							
Tech Line/Energy interior décor							
Steering wheel: • Three-spoke design • Leather-covered with accent stitching • Satin chrome-effect bezel							
Facia and door trim: • Black facia with Antelao Sand trim inserts • Black door panels with black Atlantis cloth inserts		•	•				
• Antelao Sand trim inserts on front doors • Chrome-effect interior door handles							
Seat trim: • Talino fabric seat trim inserts • Plain black fabric side bolsters and surrounds							
SRi interior décor							
Steering wheel: • Three-spoke design • Leather-covered with accent stitching • Satin chrome-effect bezel							
Facia and door trim: • Black facia with Piano black trim inserts • Silver air vent surrounds • Black door panels with black Atlantis cloth inserts • Piano black trim inserts on front doors • Chrome-effect interior door handles				•			
Seat trim: • Formula fabric seat trim inserts • Plain black fabric side bolsters and surrounds							
Headlining: • Black roof lining							
Elite interior décor with Siena perforated leather seat trim							
Steering wheel: • Three-spoke design • Leather-covered with accent stitching • Satin chrome-effect bezel							
Facia and door trim: • Black facia with Piano black trim inserts • Silver air vent surrounds • Black door panels with black Leather-effect inserts • Piano black trim inserts on front doors • Chrome-effect interior door handles					•		
Seat trim: • Black Siena leather seat trim inserts • Black leather-effect side bolsters and surrounds							
Front door sill covers: • Alloy-effect							
·							
Elite interior décor with Athena cloth seat trim (featuring comfort front seats in lieu of ergonomic sports front seats)							
Steering wheel: • Three-spoke design • Leather-covered with accent stitching • Satin chrome-effect bezel							
Facia and door trim: • Black facia with Coronado brown trim inserts • Silver air vent surrounds • Black door panels with light neutral cloth inserts • Coronado brown trim inserts on front doors					N/C	No see	st option
Chrome-effect interior door handles					14/6	140-005	or ohrioii
Seat trim: • Athena cloth seat trim inserts • Leather-effect side bolsters							
Front door sill covers: • Alloy-effect							

^{● =} Standard equipment. ○ = Optional at extra cost. N/C = No-cost option.

AUDIO, COMMUNICATION AND NAVIGATION	/	Ossio,	25.5	Ener		Filie	Price (£) exc. VAT	Total (£)
4.0 IntelliLink touchscreen infotainment system								
For use with MP3 players, USB memory sticks, mobile phones and smartphone apps								
Onboard features: • 7-inch colour touchscreen • DAB digital radio/AM/FM stereo radio with 36 station presets • RDS with Traffic Programme Media connections:								
 USB connections: USB connection with iPod control Bluetooth® A2DP audio streaming (Advanced Audio Distribution Profile) 								
Mobile phone portal: • Bluetooth® connectivity • Handsfree calls via steering wheel controls • Vehicle microphone • Phone book access – Contacts/last calls/missed calls etc. are mirrored on IntelliLink's display and are easily navigated using the touchscreen (features dependent on mobile phone) Smartphone interface: • Apple CarPlay • Android Auto								
avi 900 IntelliLink touchscreen navigation and infotainment system								
For use with MP3 players, USB memory sticks, mobile phones and smartphone apps Onboard features: • 8-inch colour touchscreen • DAB digital radio/AM/FM stereo radio with 36 station presets • RDS with Traffic Programme • 60 configurable favourites including contacts, addresses, playlists, radio stations and voice recognition • Six premium speakers Navigation features: • Satellite navigation system • 3D street level mapping • European coverage Media connections: • USB connection with iPod control • Bluetooth® A2DP audio streaming (Advanced Audio Distribution Profile)	_ _ _		•	0	A 4	A 4	591.67	710.00
Mobile phone portal: • Bluetooth® connectivity • Handsfree calls via steering wheel controls • Vehicle microphone • Phone book access – Contacts/last calls/missed calls etc. are mirrored on IntelliLink's display and are easily navigated using the touchscreen (features dependent on mobile phone) Smartphone interface: • Apple CarPlay • Android Auto								
CD drive (only available in conjunction with Navi 900 IntelliLink)			0	0	0	0	112.50	135.00
our speakers (front)							112.50	135.00
x speakers (four front, two rear)			•			•		
eering wheel mounted audio controls				•				

^{● =} Standard equipment. O = Optional at extra cost. ▲ = Standard on Nav models, see pricing page for details.

^{4 = 8-}inch colour touchscreen is standard on Nav models.

AUDIO, COMMUNICATION AND NAVIGATION	Desir.	E 25.7	Ener L	\$ \\ \ \ \ \ \ \ \ \ \ \ \ \ \ \ \ \ \	Ellie	Price (£) exc. VAT	Total (£) inc. VAT
Vauxhall OnStar – your personal on board assistant* Many car brands talk about innovation as soon as they improve their cup holders but this innovative system, now available on selected models**, is revolutionary: 24/7, 365 days a year, Vauxhall OnStar puts you in touch with a trained advisor, not a machine. With OnStar you have access to a host of innovations, from Vehicle Diagnostics and Smartphone Function to a fully integrated 4G Wi-Fi Hotspot*. In the event of an accident, Vauxhall OnStar even automatically calls for help, for an incomparable feeling of safety. * = Includes 12 months of OnStar services from date of first registration and a 3 month/3 GB Wi-Fi free trial period (whichever comes first) effective from the date the customer accepts the nominated network operator Wi-Fi T&C's. Destination download feature only operates on models fitted with Navi 900 IntelliLink satellite navigation system. Theft alert feature only operates on models fitted with security alarm system. ** = The OnStar Services require activation and are subject to mobile network coverage and availability. Wi-Fi Hotspot service requires account with nominated network operator. † = 4G is subject to mobile network coverage and availability. Charges apply after the free trial period. The OnStar subscription packages could be different from the services	0	0	0	•	•	337.50	405.00
included in the free trial package. Check www.vauxhall.co.uk/onstar for terms and conditions, details of availability, coverage and charges. HEATING AND VENTILATION							
Air conditioning							
 Air recirculation facility Cabin particulate filter – Removes dust, airborne particles and pollen Multi-speed fan Illuminated controls Rear floor heating ducts 	•	•	•	•			
Dual zone control - allowing different temperature settings for driver and front passenger Advanced predictive logic control system using sun and humidity sensors Partial air recirculation - Faster warm up/cool down • Cabin particulate filter - Removes dust, airborne particles and pollen Automatic air direction and fan speed with manual override • LCD temperature display • Illuminated controls Rear floor heating ducts				0	•	337.50	405.00
Additional features							
 Four adjustable facia vents Windscreen demist vents Heated rear screen with timed cut-off 	•	•		•			
Winter Pack				0		295.83	355.00
Heated leather-covered steering wheel Heated front seats						273.03	333.00
Elite Winter Pack							
Heated leather-covered steering wheel Heated front seats Heated outer rear seats							

● = Standard equipment. ○ = Optional at extra cost.

New Astra Price/Specification Gu

SEATING AND COMFORT	Ossi,	F 20.37	Energ		Ellio /	Price (£)	Total (£)
Reach and rake adjustable steering	/ 8	/&3		/ 5 ⁵		exc. VAT	inc. VAT
Comfort front seats Driver's seat (eight way adjustable): • Height (up/down) • Reach (fore/aft) • Backrest recline (upright/incline) • Head restraint (up/down)	•	•	•				
Front passenger's seat (six way adjustable): • Reach (fore/aft) • Backrest (upright/recline) • Head restraint (up/down) Sports-style front seats Driver's seat (eight way adjustable): • Height (up/down) • Reach (fore/aft) • Backrest recline (upright/incline) • Head restraint (up/down) Front passenger's seat (six way adjustable): • Reach (fore/aft) • Backrest (upright/recline) • Head restraint (up/down)				•			
Ergonomic driver's sport-style seat (AGR-approved*) with sports-style front passenger seat featuring Formula cloth Driver's seat (16-way adjustable): • Height (up/down) • Reach (fore/aft) • Tilt (fore/aft) • Backrest (upright/recline) • Seat cushion extension (fore/aft) • Lumbar adjustment (four-way electrical) • Head restraint (up/down) Front passenger's seat (six way adjustable): • Reach (fore/aft) • Backrest (upright/recline) • Head restraint (up/down)	0	0		0		216.67	260.00
Sports-style front seats featuring Siena Leather *Driver's and front passenger's seat (12-way adjustable): • Height (up/down) • Reach (fore/aft) • Backrest (upright/recline) • Lumbar adjustment (four-way electrical) • Head restraint (up/down)					•		
Heated front and outer rear seats Centre rear armrest					•		
Ergonomic sports-style front seats (AGR-approved*) Driver's and front passenger's seat (16-way adjustable): • Height (up/down) • Reach (fore/aft) • Tilt (fore/aft) • Backrest (upright/recline) • Seat cushion extension (fore/aft) • Lumbar adjustment (four-way electrical) • Head restraint (up/down)					0	170.83	205.00
Power front driver's seat 5 Driver's seat additional features: • Massage function via three air cushions • Active ventilation backrest/seat cushion • Electrically operated adjustment with seat memory function • Pneumatically adjustable backrest side bolsters Front passenger's seat additional feature: • Active ventilation backrest/seat cushion					0	420.83	505.00
• Athena cloth front and rear seats (available in Light Neutral) • Heated and leather-covered steering wheel • Heated front and outer rear seats **Driver's seat (eight way adjustable): • Height (up/down) • Reach (fore/aft) • Backrest (upright/recline) • Head restraint (up/down) **Front passenger's seat (six way adjustable): • Reach (fore/aft) • Backrest (upright/recline) • Head restraint (up/down)					N/C	No-cos	t option
• Three person layout • Three height-adjustable and removable head restraints • ISOFIX child seat mountings incorporating top tether anchor points located on outer rear seats (does not include child seat) – Allows ISOFIX child safety seats to be securely fixed into the car. The ISOFIX mounting system reduces forward movement in an accident and makes the child seat easier to install • Child-proof locks on rear doors	•	•	•	•	•		
• 60/40 split-folding rear seat back	•	•	•	•			
• 40/20/40 split-folding rear seat back • FlexFold rear seats with remote electrical release (Sports Tourer only)					●6		

^{• =} Standard equipment. O = Optional at extra cost. N/C = No-cost option. * = AGR (The Campaign for Healthier Backs) is an independent centre of excellence for ergonomics, based in Germany.

^{5 =} Only available in conjunction with optional Ergonomic sports-style front seats. 6 = Not available in conjunction with Athena cloth/Morrocana seat trim.

INTERIOR CONVENIENCE	Desir.	15. 15. 15. 15. 15. 15. 15. 15. 15. 15.	Ene.	\$ \\\\\\\\\\\\\\\\\\\\\\\\\\\\\\\\\\\\	Ellie	Price (£) exc. VAT	Total (£) inc. VAT
Keyless entry and start • Two transmitter fobs • Engine Start/Stop button • Back-up key				0	0	337.50	405.00
 Convenience features Front 12-volt electrical accessory socket Dipping rear-view mirror 	•	•	•	•	•		
Luggage compartment 12-volt electrical accessory socket (Sports Tourer)	•	•		•	•		
Driver's and front passenger's illuminated vanity mirrors with flip-up cover				•			
Automatically dimming anti-dazzle rear-view mirror				•			
Adjustable front centre armrest with storage facility		•		•			
PowerFlex bar	0	0	0	0	•	45.83	55.00
Smartphone holder for smartphones with maximum dimensions of up to 150mm x 73.5mm x 11mm (only available in conjunction with optional PowerFlex bar, cable supplied is compatible with selected Android phones only)	0	0	0	0	0	41.67	50.00
Air Wellness fragrance diffuser (only available in conjunction with optional PowerFlex bar)	0	0	0	0	0	41.67	50.00
Twin USB power sockets for rear seat passengers					•		

INTERIOR LIGHTING

Standard lighting • Central front courtesy light • Central rear courtesy light • Fade up/fade down	•	•	•	•	•
 Premium lighting Twin front reading lights with illuminated switches Twin front reading lights with illuminated switches Ambient LED facia/centre console downlighter Driver's and front passenger's illuminated vanity mirrors with flip-up covers 				•	•
Ambient LED lighting in front doors					

INTERIOR STORAGE

Interior storage • Storage box on driver's side lower facia • Glovebox with lid • Front door pockets • Two drinks holders in centre console • Rear door pockets	•	•	•	•	•		
Storage pockets on front seat backs				•	•		
Fixing points for vertical load-restraining net (Sports Tourer only)	0	0		0	0	54.17	65.00
Vertical load-restraining net (Sports Tourer only) – requires fixing points for vertical load-restraining net	0	0		0	0	112.50	135.00
Luggage area • Luggage compartment cover (Hatchback only) • Luggage compartment retractable cover (Sports Tourer) • Illuminated load area • Fully carpeted load area • Interior tailgate handle • Four load restraint lashing eyes • Twin gas-assisted tailgate struts	•	•	•	•	•		
FlexOrganiser® Pack (Sports Tourer only) • FlexOrganiser® rails • 3D storage net • Side net pocket • Four side rail books	0	0		0	0	87.50	105.00

EXTERIOR LIGHTING	Desi	15. 15. 15. 15. 15. 15. 15. 15. 15. 15.	Ener	\$ \\\\\\\\\\\\\\\\\\\\\\\\\\\\\\\\\\\\	Elifo	Price (£) exc. VAT	Total (£) inc. VAT
Standard lighting features • LED daytime running lights • Automatic lighting control • Halogen projector headlights • LED side repeat indicators • Lights-on audible warning • Manual headlight beam levelling • High-level LED centre rear brake light • Rear fog light • Reversing light • Hazard warning lights • Door-to-door illumination	•	•	•	•	•		
Automatic lighting control with tunnel detection				•	•		
Front fog lights				•	•		
IntelliLux LED Matrix headlights IntelliLux LED Matrix headlights work with the Driving Assistance Pack One incorporating front camera system, to provide outstanding lighting performance and enhanced safety. Each headlight features a matrix of eight individual LED lights. These lights replace the main beam function and supplement the dipped beam function. Each LED illuminates a separate part of the road ahead meaning that by automatically switching lights on and off, illumination is varied to suit traffic and road conditions. The IntelliLux system calculates which LED lights are activated and deactivated using additional data such as ambient light conditions, vehicle speed, steering angle and when the indicators are used. For example, when the front camera system detects an oncoming vehicle, the individual LED lights that would dazzle the oncoming driver are automatically switched off and then switched back on once the vehicle has passed. All other areas remain fully illuminated. Studies shown that the enhanced roadside illumination of IntelliLux LED Matrix headlights gives the driver an extra 1.5 seconds of reaction time at 50mph. • Dipped beam: halogen projector headlights • Main beam and dynamic lighting: 16 electronically controlled LED lights (eight per headlight) • Driving Assistance Pack One incorporating front camera system • Intelligent main beam control • Automatic headlight levelling • LED tail lights Every type of driving environment has been considered: Urban light: With street lighting and speeds up to 34mph, the system automatically enhances the dipped beam function. Highway light: The system recognises when the car is on a dual carriageway or motorway. At higher speeds the light distribution on the right is reduced to minimise glare from the crash barriers. Country light: As speeds increase, so does the lighting's performance. Static Cornering light: At lower speeds corners and bends are illuminated to match steering inputs. Parking light: When reversing, additional side-facing lights a				0	0	837.50 1308.33	1005.00 1570.00
Energy saving mode: On Start/Stop models, the IntelliLux LED Matrix system goes into energy saving mode when the engine is							
automatically stopped.	+			_	+	170.00	
LED tail lights (standard with IntelliLux LED Matrix headlights)				0	0	170.83	205.00

● = Standard equipment. ○ = Optional at extra cost.

EXTERIOR CONVENIENCE	Desir.	15 10 15 15 15 15 15 15 15 15 15 15 15 15 15	Ener	\$ \\ \tag{\tag{\tag{\tag{\tag{\tag{\tag{	Ellie	Price (£) exc. VAT	Total (£) inc. VAT
Windscreen wipers • Two-speed windscreen wipers with variable intermittent wipe • Intermittent rear window wash/wipe	•	•	•	•		CACI VAI	me. vz.
Rain-sensitive windscreen wipers				•	•		
Door mirrors • Twin electrically adjustable/heated door mirrors • Manually folding door mirrors	•	•	•	•			
Electrically folding door mirrors					•		
Windows ◆ Electrically operated front and rear windows with safety autoreverse and one-touch facility ◆ Heated rear window	•	•	•	•	•		
Power tilt and slide sunroof Please note: Design, Tech Line and Energy models are upgraded to include: • Twin front reading lights with illuminated switches • Driver's and front passenger's illuminated vanity mirrors with flip-up covers • Twin rear reading lights with illuminated switches	0	0	0	07	0	425.00	510.00
Roof rails (Sport Tourer) • Black	•	•					
• Silver-effect				•	•		
Power tailgate with under bumper release sensor (Sports Tourer only) ⁸				0	0	300.00	360.00
Towing Pack • Detachable tow bar • Trailer stability programme integrated into ESP system	0	0	0	0	0	445.83	535.00
EXTERIOR STYLING							
Body styling							

,,					
 Chrome-effect front grille bar 	•	Chrome-effect	headlight detail	•	Body-colour

- r door handles Body-colour door mirrors
- Chrome-effect upper window trim Body-colour rear roof spoiler
- Matt black B-pillars Gloss black C-pillars
- Gloss black B-pillars Gloss black C-pillars

- Solar heat-absorbing windscreen Tinted windows
- Dark-tinted rear windows
- = Standard equipment. O = Optional at extra cost.
- 7 = Changes headliner from black to titanium. 8 = Only available in conjunction with optional keyless entry and start.

285.00

0

0

237.50

EXTERIOR COLOU	IRS	Desin.	12 12 12 12 12 12 12 12 12 12 12 12 12 1	Energ	Sp. 145	Elifo	Price (£) exc. VAT	Total (£) inc. VAT
	Royal Blue • Solid paint	•	•	•	•	•		
	Summit White • Brilliant paint • Brilliant paint	0	0	0	0	0	237.50	285.00
	Sovereign Silver • Two-coat metallic paint Deep Sky Blue • Two-coat metallic paint							
	Mineral Black • Two-coat metallic paint Flip Chip Silver • Two-coat metallic paint	0	0	0	0	0	462.50	555.00
	Cosmic Grey • Two-coat metallic paint							
	Granite Grey • Two-coat metallic paint Dark Caramel • Two-coat metallic paint							
	Soft Bronze • Two-coat metallic paint Emerald Green • Two-coat pearlescent paint	0	0		0	0	462.50	555.00

^{● =} Standard equipment. ○ = Optional at extra cost.

WHEELS AND TYRES	Design	10 10 10 10 10 10 10 10 10 10 10 10 10 1		\$.W	Ellie /	Price (£) exc. VAT	Total (£) inc. VAT
Steel emergency spare wheel (in lieu of emergency tyre inflation kit) 9	0	0	0	0	0	91.67	110.00
Full-size 16-inch steel spare wheel (in lieu of emergency tyre inflation kit) 10	0	0				91.67	110.00
16-inch alloy wheels • 205/55 R 16 tyres • Emergency tyre inflation kit (in lieu of spare wheel)	•	•					
16-inch structure wheels • 205/55 R 16 tyres • Emergency tyre inflation kit (in lieu of spare wheel)	N/C	N/C				No-cos	t option
17-inch 10-spoke alloy wheels • 225/45 R 17 tyres • Emergency tyre inflation kit (in lieu of spare wheel)	0	0	•			337.50	405.00
17-inch five twin-spoke alloy wheels • 225/45 R 17 tyres • Emergency tyre inflation kit (in lieu of spare wheel)				•			

- = Standard equipment. = Optional at extra cost. N/C = No-cost option.
- 9 = Loadspace capacity is reduced. 10 = Sports Tourer only, not available with optional 17-inch alloy wheels.

WHEELS AND TYRES	Design	15 15 15 15 15 15 15 15 15 15 15 15 15 1	Energy (, ig.	Ellie	Price (£ exc. VA	
17-inch multi-spoke alloy wheels • 225/45 R 17 tyres • Emergency tyre inflation kit (in lieu of spare wheel)					•		
18-inch bi-colour alloy wheels • 225/40 R 18 tyres • Emergency tyre inflation kit (in lieu of spare wheel) • Not available with 1.4i (100PS), 1.0i Turbo (105PS) or 1.6CDTi (110PS) ecoFLEX engines				0	0	337.50	405.00
18-inch five twin-spoke alloy wheels • 225/40 R 18 tyres • Emergency tyre inflation kit (in lieu of spare wheel) • Not available with 1.4i (100PS), 1.0i Turbo (105PS) or 1.6CDTi (110PS) ecoFLEX engines				0		400.00	480.00

● = Standard equipment. ○ = Optional at extra cost.

TYRE RATING

T:	Fuel efficiency	Wet grip	Externa	al noise
Tyre size	group	performance	Measured (dB)	Group
205/55 R 16	B-C	A-C	70-71	(C·))
225/45 R 17	С	A-B	71	(C·))
225/40 R 18	E	В	70	(C·))

Tyre rating according to EU Regulation 1222/2009

PETROL ENGINES

	1.0i Turbo (105PS) with Start/Stop	1.4i (100PS) ECOTEC	1.4i Turbo (125PS)
Capacity	999cc	1399cc	1399cc
Maximum power	105PS (77kW) @ 5500rpm	100PS (74kW) @ 6000rpm	125PS (92kW) @ 4000-5600rpm
Maximum torque	170Nm (125 lb.ft.) @ 1800-4250rpm	130Nm (95 lb.ft.) @ 4300rpm	245Nm (180 lb.ft.) @ 2000-3500rpm
Configuration	3 cylinders, 4 valves per cylinder, double overhead camshafts	4 cylinders, 4 valves per cylinder, double overhead camshafts	4 cylinders, 4 valves per cylinder, double overhead camshafts
Fuel/induction system	Water-cooled turbocharger with intercooler. Variable Valve Timing (VVT). Central direct fuel injection	Naturally aspirated Variable Valve Timing (VVT), Multi-point sequential fuel injection	Water-cooled turbocharger with intercooler. Variable Valve Timing (VVT). Central direct fuel injection
Emission compliance	Euro 6	Euro 6	Euro 6
Service interval	20,000 miles or 1 year (whichever occurs sooner)	20,000 miles or 1 year (whichever occurs sooner)	20,000 miles or 1 year (whichever occurs sooner)

	1.4i Turbo (150PS) with and without Start/Stop	1.6i Turbo (200PS) with Start/Stop
Capacity	1399сс	1598cc
Maximum power	150PS (110kW) @ 5000-5600rpm	200PS (147kW) @ 4700-5500rpm
Maximum torque	245Nm (180 lb.ft.) @ 2000-4000rpm	300Nm (221 lb.ft.) @ 1700-4700rpm
Configuration	4 cylinders, 4 valves per cylinder, double overhead camshafts	4 cylinders, 4 valves per cylinder, double overhead camshafts
Fuel/induction system	Water-cooled turbocharger with intercooler. Variable Valve Timing (VVT). Central direct fuel injection	Water-cooled turbocharger with intercooler. Variable Valve Timing (VVT). Central direct fuel injection
Emission compliance	Euro 6	Euro 6
Service interval	20,000 miles or 1 year (whichever occurs sooner)	20,000 miles or 1 year (whichever occurs sooner)

DIESEL ENGINES

	1.6CDTi (110PS) Turbo diesel with and without Start/Stop	1.6CDTi (136PS) Turbo diesel with and without Start/Stop	1.6CDTi BiTurbo (160PS) with Start/Stop
Capacity	1598cc	1598cc	1598cc
Maximum power	110PS (81kW) @ 3500rpm	136PS (100kW) @ 3500-4000rpm	160PS (118kW) @ 4000rpm
Maximum torque	300Nm (221 lb.ft.) @ 1750-2000rpm	320Nm (236 lb.ft.) @ 2000-2250rpm	350Nm (258 lb.ft.) @ 1500-2250rpm
Configuration	4 cylinders, 4 valves per cylinder, double overhead camshafts	4 cylinders, 4 valves per cylinder, double overhead camshafts	4 cylinders, 4 valves per cylinder, double overhead camshafts
Fuel/induction system	Turbocharger with intercooler. Common rail fuel injection	Variable geometry turbocharger with intercooler. Common rail fuel injection	Two stage turbocharger with intercooler. Common rail fuel injection
Emission compliance	Euro 6 with Diesel Particulate Filter	Euro 6 with Diesel Particulate Filter	Euro 6 with Diesel Particulate Filter
Service interval	20,000 miles or 1 year (whichever occurs sooner)	20,000 miles or 1 year (whichever occurs sooner)	20,000 miles or 1 year (whichever occurs sooner)

HATCHBACK PERFORMANCE, FUEL ECONOMY AND EMISSIONS

	Wheel		rmance rer's figures) Acceleration	m	Fuel economy mpg (litres/100km)# Extra-		CO ₂	Vahiala E	xcise Duty*	Benefit in kind company car
	Wheel size (inches)	speed (mph)	0-60mph (sec)	Urban driving	urban driving	Combined figure	emissions g/km#	First year rate	Standard rate	taxation rates – 2016/17 tax year
Manual										
1.4i (100PS)	16	115	12.6	38.7 (7.3)	67.3 (4.2)	52.3 (5.4)	124	£0.00	£110.00	21%
	17/18	115	12.6	37.7 (7.5)	64.2 (4.4)	51.4 (5.5)	128	£0.00	£110.00	22%
1.0i Turbo (105PS) Start/Stop ecoFLEX	16	121	10.5	55.4 (5.1)	74.3 (3.8)	65.7 (4.3)	99	£0.00	£0.00	16%
	17	121	10.5	54.3 (5.2)	72.4 (3.9)	64.2 (4.4)	102	£0.00	£20.00	17%
1.4i Turbo (125PS)	16	127	8.6	39.8 (7.1)	64.2 (4.4)	52.3 (5.4)	124	£0.00	£110.00	21%
	17	127	8.6	38.7 (7.3)	62.8 (4.5)	51.4 (5.5)	128	£0.00	£110.00	22%
1.4i Turbo (150PS)	17/18	134	7.8	38.7 (7.3)	62.8 (4.5)	51.4 (5.5)	128	£0.00	£110.00	22%
1.6i Turbo (200PS) Start/Stop	17/18	146	6.6	35.3 (8.0)	56.5 (5.0)	46.3 (6.1)	141	£145.00	£145.00	25%
1.6CDTi (110PS)	16	121	10.3	67.3 (4.2)	85.6 (3.3)	78.5 (3.6)	95	£0.00	£0.00	19%
	17/18	121	10.3	67.3 (4.2)	85.6 (3.3)	76.3 (3.7)	97	£0.00	£0.00	19%
1.6CDTi (110PS) Start/Stop ecoFLEX	16	124	10.2	74.3 (3.8)	91.1 (3.1)	85.6 (3.3)	88	£0.00	£0.00	18%
	17/18	124	10.2	72.4 (3.9)	88.3 (3.2)	83.1 (3.4)	91	£0.00	£0.00	18%
1.6CDTi (136PS) Start/Stop	16	127	9.0	64.2 (4.4)	83.1 (3.4)	74.3 (3.8)	99	£0.00	£0.00	19%
	17/18	127	9.0	61.4 (4.6)	80.7 (3.5)	72.4 (3.9)	103	£0.00	£20.00	20%
1.6CDTi BiTurbo (160PS) Start/Stop	17/18	137	8.1	55.4 (5.1)	78.5 (3.6)	68.9 (4.1)	109	£0.00	£20.00	21%
Easytronic										
1.0i Turbo (105PS) Start/Stop ecoFLEX	16	124	11.9	56.5 (5.0)	78.5 (3.6)	68.9 (4.1)	96	£0.00	£0.00	16%
	17	124	11.9	54.3 (5.2)	74.3 (3.8)	65.7 (4.3)	99	£0.00	£0.00	16%
Automatic										
1.4i Turbo (150PS) Start/Stop	16	130	8.4	39.8 (7.1)	64.2 (4.4)	52.3 (5.4)	124	£0.00	£110.00	21%
	17/18	130	8.4	39.2 (7.2)	62.8 (4.5)	51.4 (5.5)	127	£0.00	£110.00	22%
1.6CDTi (136PS)	16	124	9.1	51.4 (5.5)	76.3 (3.7)	64.2 (4.4)	115	£0.00	£30.00	23%
	17/18	124	9.1	49.6 (5.7)	74.3 (3.8)	62.8 (4.5)	119	£0.00	£30.00	23%

^{* =} Correct at time of publicatio

^{# =} Fuel consumption information is official government environmental data, tested in accordance with the relevant EU directive. Official EU-regulated test data is provided for comparison purposes and actual performance will depend on driving style, road conditions and other non-technical factors.

SPORTS TOURER PERFORMANCE, FUEL ECONOMY AND EMISSIONS

	Wheel		rmance irer's figures) Acceleration	m	Fuel economy pg (litres/100km Extra-	ı)#	CO ₂	Vehicle F	xcise Duty*	Benefit in kind company car taxation rates
	size (inches)	speed (mph)	0-60mph (sec)	Urban driving	urban driving	Combined figure	emissions g/km#	First year rate	Standard rate	- 2016/17 tax year
Manual										
1.4i (100PS)	16	115	13.1	37.7 (7.5)	65.7 (4.3)	51.4 (5.5)	127	£0.00	£110.00	22%
	17/18	115	13.1	36.2 (7.8)	62.8 (4.5)	49.6 (5.7)	131	£130.00	£130.00	23%
1.0i Turbo (105PS) Start/Stop ecoFLEX	16	121	11.0	54.3 (5.2)	72.4 (3.9)	65.7 (4.3)	100	£0.00	£0.00	17%
	17	121	11.0	53.3 (5.3)	70.6 (4.0)	62.8 (4.5)	103	£0.00	£20.00	17%
1.4i Turbo (125PS)	16	127	9.0	39.2 (7.2)	62.8 (4.5)	51.4 (5.5)	127	£0.00	£110.00	22%
	17/18	127	9.0	38.2 (7.4)	61.4 (4.6)	50.4 (5.6)	130	£0.00	£110.00	23%
1.4i Turbo (150PS)	17/18	134	8.2	38.2 (7.4)	61.4 (4.6)	50.4 (5.6)	130	£0.00	£110.00	23%
1.6i Turbo (200PS) Start/Stop	17/18	146	7.2	35.3 (8.0)	55.4 (5.1)	45.6 (6.2)	142	£145.00	£145.00	25%
1.6CDTi (110PS)	16	121	10.7	67.3 (4.2)	85.6 (3.3)	78.5 (3.6)	96	£0.00	£0.00	19%
	17/18	121	10.7	64.2 (4.4)	83.1 (3.4)	74.3 (3.8)	99	£0.00	£0.00	19%
1.6CDTi (110PS) Start/Stop ecoFLEX	16	121	10.6	74.3 (3.8)	91.1 (3.1)	83.1 (3.4)	89	£0.00	£0.00	18%
	17/18	121	10.6	72.4 (3.9)	88.3 (3.2)	80.7 (3.5)	92	£0.00	£0.00	18%
1.6CDTi (136PS) Start/Stop	16	127	9.5	62.8 (4.5)	83.1 (3.4)	74.3 (3.8)	101	£0.00	£20.00	20%
	17/18	127	9.5	60.1 (4.7)	80.7 (3.5)	72.4 (3.9)	104	£0.00	£20.00	20%
1.6CDTi BiTurbo (160PS) Start/Stop	17/18	137	8.4	55.4 (5.1)	78.5 (3.6)	68.9 (4.1)	109	£0.00	£20.00	21%
Easytronic										
1.0i Turbo (105PS) Start/Stop ecoFLEX	16	124	12.1	55.4 (5.1)	76.3 (3.7)	67.3 (4.2)	97	£0.00	£0.00	16%
	17	124	12.1	54.3 (5.2)	74.3 (3.8)	65.7 (4.3)	100	£0.00	£0.00	17%
Automatic										
1.4i Turbo (150PS) Start/Stop	16	130	8.8	39.8 (7.1)	64.2 (4.4)	52.3 (5.4)	125	£0.00	£110.00	22%
·	17/18	130	8.8	38.7 (7.3)	62.8 (4.5)	50.4 (5.6)	128	£0.00	£110.00	22%
1.6CDTi (136PS)	16	124	9.5	49.6 (5.7)	74.3 (3.8)	62.8 (4.5)	119	£0.00	£30.00	23%
	17/18	124	9.5	48.7 (5.8)	72.4 (3.9)	61.4 (4.6)	122	£0.00	£110.00	24%

^{* =} Correct at time of publication

^{# =} Fuel consumption information is official government environmental data, tested in accordance with the relevant EU directive. Official EU-regulated test data is provided for comparison purposes and actual performance will depend on driving style, road conditions and other non-technical factors.

TRANSMISSION

Five-speed manual gearbox

Standard on: 1.4i (100PS)/1.0i Turbo (105PS)

Six-speed manual gearbox

Petrol engines: 1.4i Turbo (125/150PS)/1.6i (200PS)

models

Diesel engines: 1.6CDTi (110/136PS)/1.6CDTi

BiTurbo (160PS) models

Five-speed Easytronic transmission

The five-speed Easytronic 3.0 transmission is optional on 1.0i Turbo (105PS) engines. Easytronic is a five-speed manual gearbox with no clutch pedal. In manual mode you simply push the lever forward or back to shift gears up or down, whilst in automatic mode Easytronic takes control. A new electrohydraulic actuator operates the clutch for faster and smoother gear changes plus increased economy through computer optimised gear changes.

Six-speed automatic transmission with ActiveSelect® function

A six-speed automatic transmission is optional on 1.4i Turbo (150PS) and 1.6CDTi (136PS) models. On the road, a wide selection of shift patterns is adapted to the style and habits of the driver, anticipating when maximum acceleration or maximum efficiency is required. The electronic control will also adapt to the prevailing road conditions, reducing gear shifting when climbing or descending and using engine braking assistance during down changes. The ActiveSelect® manual mode allows the gear lever to be used like a sequential manual gearbox you simply push the lever forward or back to change up or down the gears. The driver also benefits from a 'neutral' gear disengagement at idle, which reduces vibration and contributes to improved fuel consumption.

BRAKING AND STABILITY

- Electronic Stability Programme (ESP)
- Cornering brake control
- Straight line stability control
- Rollover mitigation
- Drag torque control
- Hill start assist
- Anti-lock Braking System (ABS)
- Emergency brake assist
- Fading brake support
- Electronic brakeforce distribution
- Adaptive brake lights

1.0i Turbo (105PS)/1.4i (100PS)

Front ventilated discs: 276mm diameter
Rear discs: 264mm diameter

1.4i Turbo (125/150PS)

Front ventilated discs: 276mm diameter
Rear discs: 264mm diameter

1.6i Turbo (200PS)

Front ventilated discs: 300mm diameter Rear discs: 264mm diameter

1.6CDTi (110PS) ecoFLEX

Front ventilated discs: 276mm diameter

Rear discs: 264mm diameter **1.6CDTi (110/136PS)**

Front ventilated discs: 300mm diameter Rear discs: 264mm diameter

1.6CDTi BiTurbo (160PS)

Front ventilated discs: 300mm diameter Rear discs: 288mm diameter

STEERING

- Power-assisted steering
- Turning circle (wall-to-wall):
- 11.05m (36.2ft.)

WEIGHTS AND TOWING DATA kg

	Gross vel	nicle weight		wing weights es (without brakes)
	Hatchback	Sports Tourer	Hatchback	Sports Tourer
1.4i (100PS)	1760	1830	900 (600)	800 (610)
1.0i Turbo (105PS) Start/Stop ecoFLEX	1780	1850	1220 (610)	1150 (620)
1.0i Turbo (105PS) Start/Stop ecoFLEX Easytronic	1790	1855	1230 (610)	1150 (620)
1.4i Turbo (125PS)	1820	1890	1550 (620)	1500 (640)
1.4i Turbo (150PS)	1820	1890	1550 (620)	1500 (640)
1.4i Turbo (150PS) Start/Stop automatic	1845	1915	1420 (620)	1420 (640)
1.6i Turbo (200PS) Start/Stop	1890	1960	1700 (650)	1650 (680)
1.6CDTi (110PS)	1865	1940	1500 (650)	1500 (680)
1.6CDTi (110PS) Start/Stop ecoFLEX	1850	1930	1400 (650)	1400 (670)
1.6CDTi (136PS) Start/Stop	1875	1950	1650 (650)	1500 (680)
1.6CDTi (136PS) automatic	1900	1975	1700 (650)	1500 (680)
1.6CDTi BiTurbo (160PS) Start/Stop	1910	1985	1700 (680)	1700 (700)

Gross vehicle weight is the total permissible weight of the vehicle including passengers and their luggage. The maximum roof rack loading should not exceed 75kg on all models. The maximum towing weights are based on the ability of the car, with two occupants of 75kg each, to restart on a 12% gradient, which is approximately 1 in 8.3, at sea level. The permitted trailer load applies up to the specified incline and up to an altitude of 1000 metres above sea level. The permissible gross train weight decreases by 10% for every 1000 metres of additional altitude. Any extra weight, such as luggage or additional passengers, should be deducted from the maximum towing weight. With a trailer fully loaded, maximum noseweight should not exceed 75kg. Always fit Vauxhall towing attachments and accessories available from your Vauxhall Retailer. They are designed specifically for Vauxhall models and carry a 12-month guarantee. During trailer towing do not exceed a maximum speed of 60mph. This speed limit is also applicable in countries with higher permitted speeds for trailer-vehicle combinations. Pay attention to the local speed limits. For trailers with low driving stability and caravans the use of an oscillation damper is strongly recommended.

SUSPENSION

Front: Independent. Lightweight MacPherson struts with gas-pressure dampers and coil springs. Antiroll bar.

Rear: Lightweight compound crank rear axle with one-piece, hollow cast trailing arms. Built-in antiroll bar. Progressive-rate double conical mini-block springs and gas-pressure dampers.

BODY

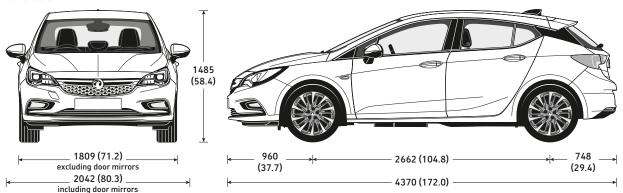
Aerodynamic drag co-efficient: Hatchback – Cd 0.285 Sports Tourer – Cd 0.278

FUEL TANK CAPACITY

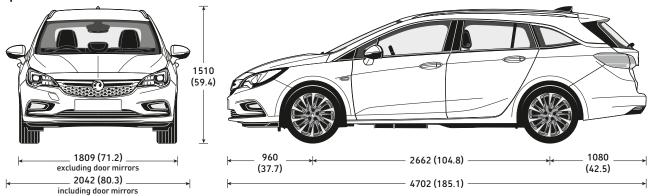
48 litres (10.5 gallons)

EXTERIOR DIMENSIONS millimetres (inches)

Hatchback



Sports Tourer



LOADSPACE DIMENSIONS mm (inches)

	Hatchback	Sports Tourer
Load floor length (rear seats folded)	1575 (62.0)	1705 (67.1)
Load floor length (behind rear seats)	828 (32.5)	1065 (41.9)
Load area width	1001 (39.4)	1050 (41.3)
Load area height	841 (33.1)	822 (32.3)
Tailgate aperture width (maximum)	1015 (39.9)	1032 (40.6)
Tailgate aperture height	600 (23.6)	747 (29.4)

LOADSPACE CAPACITIES* litres (cu.ft.)

	Hatchback	Sports Tourer
Rear seat up (under luggage compartment cover)	370 (13.0)	540 (19.0)
Rear seat down (measured to roof)	1210 (42.7)	1630 (57.5)

^{* =} Measured using the ECIE method. When an optional spare wheel is specified loadspace capacity is reduced due to a raised luggage compartment floor.

New Astra Price/Specification Guide

NEW ASTRA ACCESSORIES

Total (inc. VAT)

Tota	l (inc. VAT
INFOTAINMENT	
Sat Nav updates ¹	
Please consult your Retailer for latest map	updates o
visit www.vauxhall.co.uk/accessories.	
1 = For use with optional factory-fit satellite navigation	n systems.
CHILD SEATS 2	
BABY-SAFE ³ – 0-13kg/birth to 15 month	s £132.0
- ISOFIX base	£227.0
DUO ISOFIX ³ – 9-18kg/9 months to 4 year	
with top tether kit	£347.0
KID ³ –15-36kg or 4 to 12 years	£157.0
2 = Restrictions apply to the use of child seats, please Vauxhall Retailer or request a copy of the Child seats 3 = Without transponder.	
SECURITY	
Locking wheel nuts – set of four	£39.0
INTERIOR	
PowerFlex bar fro	m £110.0
Air freshener holder	£40.0
Air freshener refill	£11.0
Cupholder insert	
– Tissue	£26.0
– Notepad	£26.0
– Make-up	£26.0
Interior trim kit – Shaded Maori	£136.0
SAFETY	
Parking sensors	
– four fully flush front bumper mounted	
sensors	£304.0
– four fully flush rear bumper mounted	
sensors	£304.0
Safety Pack – first aid kit, warning triang	le,
hi-visibility vest, Vauxhall bag	£35.0
First aid kit	£14.0
Warning triangle	£17.0
	£36.0
Fire extinguisher – 2kg	£30.0
Fire extinguisher – 2kg Hi-visibility vest	
	£9.00 £149.00

Tota	al (inc. VAT)
FLEXCONNECT RANGE	
FlexConnect bracket	£20.00
FlexConnect hook	£25.00
FlexConnect coat hanger	£50.00
FlexConnect folding table	£65.00
FlexConnect iPad Mini cradle	£91.00
FlexConnect iPad (1-4) cradle	£99.00
FlexConnect iPad Air cradle	£99.00
FlexConnect Samsung Galaxy cradle	£89.00
PRACTICAL	
Spare bulb kit ⁴	£36.00
Spare bulb kit (white) 4	£37.00
Stretch tow rope – 3000kg	£34.00
Towing bar – 2500kg	£83.00
Privacy shades	
– rear window (Hatchback)	£84.00
– rear window (Sports Tourer)	£78.00
- rear side windows (Sports Tourer)	£105.00
Fog lamp wiring kit	
– Carbon fibre	£128.00
– Brushed aluminium	£115.00

 $\mathbf{4}$ = Excludes xenon headlight bulb for models with Adaptive Forward Lighting (AFL).

Please note:

Prices shown are a fully fitted and painted, where applicable and include VAT. Please check with your local Vauxhall Retailer for details. It is advisable to ensure your insurance policy is adequate to cover additional fitted accessories. Prices correct at time of publication.

Т	otal (inc. VAT)
PROTECTION	
Rubber floor mats – set of four	£55.00
Velour floor mats – set of four	£59.00
Economy floor mats – set of four	£29.00
Cargo liner	from £86.00
Cargo net – horizontal	£20.00
Cargo net – sidewall	£17.00
Cargo net – vertical (Sports Tourer)	£73.00
Valve covers (set of 4)	£22.00
Load compartment storage tray	
– hatchback only	£85.00
Mudflaps	
– front	£56.00
– rear (Hatchback)	£59.00
– rear (Sports Tourer)	£55.00
FlexRail divider bar (Sports Tourer)	£104.00
FlexOrganiser® (Sports Tourer)	
– storage box	£27.00
– rail hooks	£2.00
– divider net	£184.00
– sidewall net	£17.00
– fixation straps	£35.00
Dog guard (Sports Tourer)	£186.00
Door mirror caps	
– Black	£103.00
– White	£121.00
Storage net – front passenger seat	£33.00
Bumper load protection foil	from £61.00

TRANSPORT SYSTEMS	
Roof base carrier	£209.00
Roof carriers (requires base carrier)	
Bike roof carrier – Thule Freeride 532	£76.00
Surf board roof carrier – Thule 833	£101.00
Kayak roof carrier – Thule 837	£168.00
Ski roof carrier (400mm wide)	
– Thule Deluxe 726	£ 138.00
Ski roof carrier (600mm wide)	
– Thule 739	£235.00
Hard shell roof boxes (requires base	carrier)
Thule Ocean 80	
(320 litre / 1330 x 860 x 370mm)	£235.00
Thule Ocean 200	
(390 litre / 1750 x 820 x 450mm)	£316.00
Thule Pacific 200 (460 litre)	£372.00

	Total (inc. VAT)	
Thule Pacific 700 (460 litre)	£426.00	
Thule Dynamic M		
(320 litre / 2060 x 840 x 340mm)	from £625.00	
Thule Dynamic L		
(430 litre / 2350 x 940 x 350mm)	£846.00	
Thule Excellence		
(520 litre / 2180 x 940 x 400mm)	£898.00	
Thule Motion 800		
(460 litre / 2050 x 840 x 450mm)	from £515.00	
Thule Touring 200		
(400 litre / 1750 x 820 x 450mm)	£372.00	
Thule Touring 780		
(430 litre / 2320 x 700 x 420mm)	£460.00	
Soft roof boxes (requires base carrier)		
Thule Ranger 90		
(280 litre / 1100 x 800 x 400mm)	£285.00	
Thule Ranger 500		
(300 litre / 1900 x 500 x 300mm)	£378.00	
Tailgate carrier		
Bike tailgate carrier – Thule BacPa	£282.00	
Fitting kit	£48.00	
Tow bar carrier system		
Tow bar – voltage provider	£18.00	
– Harness adapter – 13 to 7-pin	£16.00	
– Harness adapter – 12S	£97.00	
Fixed tow bar ⁷	from £589.00	
Detachable tow bar ⁷	from £618.00	

- 6 = Must be used in conjunction with a base carrier.
- 7 = Available with 12N, 12N/12S or 13-pin electrics. Please consult your retail or for details.

STYLING	
Door sill plates	£44.00
Illuminated door sill plates	£156.00
Stainless steel pedal covers	_
– manual	£116.00
– automatic	£152.00

ALLOY WHEELS (set of four with centre caps)8 17-inch 5 twin-spoke £996.00 17-inch 10 V-spoke £996.00 18-inch 10 double-spoke £1472.00

8 = Different tyres and locking wheel bolts/nuts may be required at extra cost. Price excludes new tyres and locking wheel bolts/nuts, includes static wheel balancing.

NEW ASTRA ADDITIONAL INFORMATION

ON-THE-ROAD PRICES

To eliminate uncertainty about hidden costs when buying a new car, Vauxhall publishes on-the-road recommended retail prices (RRP) and these are shown in the pricing tables within this price guide. These prices include the recommended cost of number plates and delivery to a Vauxhall Retailer of £700.00 (including £116.67 VAT), 12 months' Government Vehicle Excise Duty (see opposite for details) and the DVLA new vehicle first registration fee of £55.00*.

Please note: The on-the-road recommended retail price (RRP) does not include fuel supplied by the Retailer, motor insurance or any other goods or services supplied by agreement between the Retailer and the customer.

PRICE PROTECTION

Order a new Vauxhall for build in the current model year (as confirmed by your Retailer) for delivery no more than three months in advance and the price you are quoted is the price you pay. This is irrespective of any subsequent price rises between placing your order and delivery of your new car, but you must take delivery as soon as the car is available. General Motors UK Limited is not liable for price adjustments caused by Government changes in the rate of VAT (currently 20%), Vehicle Excise Duty, DVLA new vehicle first registration fee or by any other applicable legislation or regulations.

VEHICLE EXCISE DUTY

The amount of Vehicle Excise Duty (road fund licence) payable on new cars varies depending on the level of carbon dioxide (CO_2) emissions produced by the vehicle. CO_2 emissions are measured in grammes (g) per kilometre (km) travelled and divided into 13 charging bands shown in the table below.

From 1 April 2010 the Government introduced a new 'first year rate' of Vehicle Excise Duty payable on all new cars. In subsequent years the amount of Vehicle Excise Duty payable will revert to the standard rate.

Vehicle Excise Duty*

	CO ₂ emissions (g/km)	First year rate	Standard rate
Band A	up to 100	£0.00	£0.00
Band B	101-110	£0.00	£20.00
Band C	111-120	£0.00	£30.00
Band D	121-130	£0.00	£110.00
Band E	131-140	£130.00	£130.00
Band F	141-150	£145.00	£145.00
Band G	151-165	£185.00	£185.00
Band H	166-175	£300.00	£210.00
Band I	176-185	£355.00	£230.00
Band J	186-200	£500.00	£270.00
Band K	201-225	£650.00	£295.00
Band L	226-255	£885.00	£500.00
Band M	over 255	£1120.00	£515.00

^{* =} Correct at time of issue.

E10 FUEL

E10 fuel is cleared for use in all petrol-engined Vauxhall vehicles excluding models with the 2.2 litre direct injection petrol engine (code Z22YH) used in Vectra, Signum and Zafira models. Owners of these vehicles should continue to use regular unleaded or premium unleaded petrol.

PROTECTING THE ENVIRONMENT

Vauxhall's commitment to the environment is demonstrated by our products' many environmental awards. For even more information on Vauxhall's efforts to achieve an environmentally sustainable future, and how to dispose of your end-of-life vehicle, see www.vauxhall.co.uk/recycling

VAUXHALL ASSISTANCE

Vauxhall Assistance is provided automatically with every new Vauxhall for 12 months from first registration and covers everything from accident assistance, roadside recovery and 'at home' service to flat tyres. With Vauxhall Assistance help is literally just a free** phone call away, 24 hours a day, 365 days a year!

** = Mobile phone users will be charged at their standard tariff.

VAUXHALL LEASING

As Vauxhall's own contract hire and fleet management operation, Vauxhall Leasing provides a one-stop-shop for competitive car and van leasing solutions – for business users and private individuals. Working with the Vauxhall Retailer network, we combine the support of a national contract with the convenience of a local contact.

For further information, please see your local Vauxhall Retailer or call us on **0870 737 2557.** Alternatively, you can visit our website at www.vauxhall-leasing.co.uk

IN THE EVENT OF AN ACCIDENT...

Vauxhall Accident Management helps keep you mobile following an accident. Benefits include vehicle recovery, Vauxhall-approved repairs and contacting your insurer. For more details, visit vauxhall.co.uk/AccidentManagement

VAUXHALL SERVICE PLAN

Vauxhall Retailers offer a great service for owners of all Vauxhall cars. Value for money, regular offers and free check-ups, combined with the peace of mind that comes from using Vauxhall-trained technicians and genuine parts, help keep your car in peak condition at all times.

FOR MORE PRODUCT INFORMATION

For a brochure on any Vauxhall model (up to a maximum of three per caller) or location of your nearest Vauxhall Retailer please call 0345 600 1500. Alternatively, details can be found on our website at www.vauxhall.co.uk

JOIN US ONLINE:









VAUXHALL INSURANCE WITH ADDED REASSURANCE

Comprehensive cover - Summary of benefits*

- · Competitive premiums
- Repairs by a Vauxhall-trained technician
- Genuine Vauxhall parts, guaranteed for three years when we repair your car within our Approved Repairer Network
- Free courtesy car as standard when using an Approved Repairer**
- 24 hour claims helpline
- · Personal Accident benefit
- Cover for audio equipment
- Windscreen cover

Call for a quote on 0844 463 2670†

*The benefits listed above are for comprehensive cover only. For details of Third Party, Fire and Theft cover, please call our sales team. **Should your car need repairing following an accident we provide a courtesy car (subject to availability) for the duration of the repair. Only genuine Vauxhall parts are used. Terms and conditions apply. † Calls may be recorded. Vauxhall Motor Insurance is underwritten by Ageas Insurance Limited.

