

Price and Specification Guide | 1 February 2019 | Model Year 2019.5



# CONTENTS

## RANGE HIGHLIGHTS

Explore the Combo Life range and find your perfect model.

## MODELS

Find all the information you need about your chosen model.

## **PRICES**

Find on-the-road recommended retail prices.

## FEATURES/OPTIONS

Tailor your chosen model to suit your needs with everything from a satellite navigation to rear-view camera and parking sensors.

## **EXTERIOR COLOURS**

Add some sparkle to your car with a metallic paint.

## WHEELS AND TYRES

Why not upgrade to a set of distinctive alloy wheels to give your car more presence.

# PERFORMANCE. FUEL ECONOMY AND EMISSIONS

Know how many miles you will get around town, the CO<sub>2</sub> figures and the 0-60 time.

## **DIMENSIONS**

Ensure your car will fit in the garage and know how much luggage you can take for a long weekend away.

# **SPECIFICATIONS**

Towing weights, engine details and other useful details you may need to know.

## **ACCESSORIES**

Add some practical touches to your car with our range of quality accessories.

## COMPANY CAR INFORMATION

Benefit in Kind company car tax, 3 day test drives and P11D.

## **FURTHER INFORMATION**

Insurance groups, vehicle excise duty, our range of additional products and much more.

# **COMBO LIFE RANGE HIGHLIGHTS**





### **DESIGN**

## OTR from £20,130

#### Standard features include:

#### Exterior:

- Electrically adjustable / heated door mirrors
- Electrically operated front windows
- Nearside and offside sliding side-access door with opening windows
- Daytime running lights
- Tailgate with heated rear window and wiper
- Body-colour front and rear bumpers
- Side protection mouldings
- · Emergency tyre inflation kit

#### Interior:

- Height-adjustable driver's seat
- · 60/40 split-folding rear seat back
- Air conditioning
- Steering wheel mounted audio controls
- · 3.5-inch colour display

#### Infotainment:

• AM/FM/DAB digital radio, Bluetooth®, USB audio connection with four speakers

### Safety / security:

- Automatic emergency braking with pedestrian detection
- Electronic stability programme with traction control
- Forward collision alert
- · Lane keep assist with lane departure warning
- Automatic lighting control
- Keyless entry and start (on automatic models)
- Cruise control with speed limiter
- Speed sign recognition
- Six airbags
- Driver drowsiness system

## **ENERGY**

### OTR from £21.530

### Features over Design:

#### Exterior:

- Body-colour exterior door mirrors and handles
- Front and rear parking sensors
- · Front fog lights
- 16-inch alloy wheels with 205/60 R16 tyres
- Automatic windscreen wipers
- High beam assist
- Body-colour side protection mouldings

#### Interior:

- Chrome-effect instrument rings
- Chrome-effect interior door handles

#### Infotainment:

- Touchscreen infotainment system
- 8-inch colour touchscreen

### 7-SEAT

## OTR from £22.230

### 7-seat models additionally feature:

- 35/30/35 split-folding second-row seats with fold-flat facility
- Two individual split-folding and removable third-row seats
- Sliding facility for third row seats (XL models only)
- Front-seat back pockets
- Two foldable tables with cupholders

KEY OPTIONS	Total inc. <b>VAT</b>
Cooking good:	
Brilliant paint	£285
Metallic / pearlescent paint	£565
Easier parking:	
Parking Pack	from £400
Winter warming:	
Winter Pack	£200
Driving assistance:	
Advanced park assist	£200
Satellite Navigation systems	from £450
Practicality:	
Full-length panoramic glass sunroo	f £840
All-weather Pack	£410
Wireless charger for mobile devices	£105

£250

£500

£150

Child Pack

Tow bar

Roof rails







		OTR RRP	CO₂(g/km)
Petrol	1.2 (110PS) Turbo S/S	£20,130	125
Diesel	1.5 (100PS) Turbo D S/S BlueInjection	£20,660	111
	1.5 (130PS) Turbo D S/S automatic BlueInjection	£23,180	114
DESIG	N XL ON-THE-ROAD PRICES		
Petrol	1.2 (110PS) Turbo S/S	£21,030	125
Diesel	1.5 (100PS) Turbo D S/S BlueInjection	£21.560	113

Please note: On-the-road recommended retail prices (RRP) include VAT at 20%, number plates and delivery to Retailer of £700.00 (inc. £116.67 VAT), 12 months' Vehicle Excise Duty and new vehicle first registration fee of £55.00. Excludes fuel and insurance.

S/S = Start/Stop.







## **FEATURES**

#### Infotainment:

- AM/FM/DAB digital radio, Bluetooth® audio streaming, Bluetooth® mobile phone portal, USB audio connection
- 3.5-inch colour display
- Four speakers

### Interior convenience / styling:

- Height-adjustable driver's seat
- Air conditioning
- Steering wheel mounted audio controls
- 60/40 split-folding rear seat back

### Exterior convenience / styling:

- Keyless entry and start Standard on automatic models only.
- Electrically adjustable / heated door mirrors
- Electrically operated front windows with safety autoreverse and one-touch up/down facility
- Nearside and offside sliding side-access door with opening windows
- Daytime running lights
- Tailgate with heated rear window and wiper
- Body-colour front and rear bumpers
- Moulded side-protection mouldings
- 16-inch steel wheels with 205/60 R16 tyres
- Full-diameter wheel covers
- Emergency tyre inflation kit

### Safety / security:

- Automatic emergency braking with pedestrian detection
- Electronic stability programme with traction control
- Anti-lock braking system
- · Forward collision alert
- · Emergency brake assist
- · Lane keep assist with lane departure warning
- Automatic lighting control
- Cruise control with speed limiter
- Speed sign recognition
- Six airbags
- Driver drowsiness system

# **ENERGY**



## **ENERGY ON-THE-ROAD PRICES**

		5-sea	at MPV	7-sea	t MPV*
		OTR RRP	CO <sub>2</sub> (g/km)	OTR RRP	CO₂(g/km)
Petrol	1.2 (110PS) Turbo S/S	£21,530	125	£22,230	125
Diesel	1.5 (100PS) Turbo D S/S BlueInjection	£22,060	111	£22,760	115
	1.5 (130PS) Turbo D S/S BlueInjection	£23,180	114	-	-
	1.5 (130PS) Turbo D S/S automatic BlueInjection	£24,580	114	-	-
ENER	GY XL ON-THE-ROAD PR	RICES			
Petrol	1.2 (110PS) Turbo S/S	£22,430	125	-	-
Diesel	1.5 (100PS) Turbo D S/S BlueInjection	£22,960	113	£23,760	115

Please note: On-the-road recommended retail prices (RRP) include VAT at 20%, number plates and delivery to Retailer of £700.00 (inc. £116.67 VAT), 12 months' Vehicle Excise Duty and new vehicle first registration fee of £55.00. Excludes fuel and insurance.

S/S = Start/Stop.







### **FEATURES**

#### Infotainment:

- Touchscreen infotainment system digital radio, Bluetooth® audio streaming, Bluetooth® mobile phone portal, USB audio connection
- · 8-inch colour touchscreen
- Apple CarPlay™ / Android Auto™
- Six speakers

#### Interior convenience / styling:

- Height-adjustable driver's seat
- Air conditioning
- Steering wheel mounted audio controls
- Chrome-effect instrument rings
- · Chrome-effect interior door handles
- 60/40 split-folding rear seat back (5-seat models)
- 35/30/35 split-folding second-row seats with fold-flat facility (7-seat models)
- Two individual split-folding and removable third-row seats (7-seat models)
- Sliding facility for third row seats (7-seat XL models only)
- Front-seat back pockets (7-seat models)
- Two foldable tables with cupholders (7-seat models)

#### Exterior convenience / styling:

- Keyless entry and start Standard on automatic models only.
- · Automatic windscreen wipers
- · High beam assist
- Front and rear parking sensors

- Front fog lights
- Electrically adjustable / heated body-colour door mirrors
- Electrically operated front windows with safety autoreverse and one-touch up/down facility
- Nearside and offside sliding side-access door with opening windows
- Daytime running lights
- Tailgate with heated rear window and wiper
- Body-colour bumpers, door handles and side-access door railcovers
- Body-colour side protection mouldings
- 16-inch alloy wheels with 205/60 R16 tyres
- · Emergency tyre inflation kit

#### Safety / security:

- Automatic emergency braking with pedestrian detection
- Electronic stability programme with traction control
- Anti-lock braking system
- Forward collision alert
- · Emergency brake assist
- · Lane keep assist with lane departure warning
- Automatic lighting control
- Cruise control with speed limiter
- Speed sign recognition
- Six airbags
- Driver drowsiness system

# **COMBO LIFE PRICES**

	Fuel Type	Price (£)	VAT (£)	Total (£)	On-the-road RRP (£)	CO <sub>2</sub> (g/km)
DESIGN						
1.2 (110PS) Turbo S/S	Petrol	16,008.33	3,201.67	19,210.00	20,130.00	125
1.5 (100PS) Turbo D S/S BlueInjection*	Diesel	16,416.67	3,283.33	19,700.00	20,660.00	111
1.5 (130PS) Turbo D S/S automatic BlueInjection*	Diesel	18,516.67	3,703.33	22,220.00	23,180.00	114
DESIGN XL						
1.2 (110PS) Turbo S/S	Petrol	16,758.33	3,351.67	20,110.00	21,030.00	125
1.5 (100PS) Turbo D S/S BlueInjection*	Diesel	17,166.67	3,433.33	20,600.00	21,560.00	113
ENERGY						
1.2 (110PS) Turbo S/S	Petrol	17,175.00	3,435.00	20,610.00	21,530.00	125
1.5 (100PS) Turbo D S/S BlueInjection*	Diesel	17,583.33	3,516.67	21,100.00	22,060.00	111
1.5 (130PS) Turbo D S/S BlueInjection*	Diesel	18,516.67	3,703.33	22,220.00	23,180.00	114
1.5 (130PS) Turbo D S/S automatic BlueInjection*	Diesel	19,683.33	3,936.67	23,620.00	24,580.00	114
ENERGY (7-seat)						
1.2 (110PS) Turbo S/S	Petrol	17,758.33	3,551.67	21,310.00	22,230.00	125
1.5 (100PS) Turbo D S/S BlueInjection*	Diesel	18,166.67	3,633.33	21,800.00	22,760.00	115
ENERGY XL						
1.2 (110PS) Turbo S/S	Petrol	17,925.00	3,585.00	21,510.00	22,430.00	125
1.5 (100PS) Turbo D S/S BlueInjection*	Diesel	18,333.33	3,666.67	22,000.00	22,960.00	113
ENERGY XL (7-seat)						
1.5 (100PS) Turbo D S/S BlueInjection*	Diesel	19,000.00	3,800.00	22,800.00	23,760.00	115

### S/S = Start/Stop.

<sup>\*</sup>Please note: Vehicles with BlueInjection technology will need regular AdBlue® top-ups also between servicing requirements. An indicator integrated into the on-board computer will warn you when you need to top up. More information under www.vauxhall.co.uk/adblue In accordance with regulations R (EC) No. 715/2007 and R (EC) No. 692/2008 (in the versions respectively applicable).

Driver / passenger airbags  Driver's airbag • Front passenger's airbag • Two front seat side-impact airbags  • Full-size curtain airbags for driver and front and outer rear seat passengers  Seatbelts  Lap and diagonal inertia-reel seatbelts (height-adjustable front)  • Front body-lock diagonal seatbelt pretensioner system — Tightens the seatbelt during the early stages of a frontal impact.  • Drivers and front passenger's lap belt pretensioner system  • Front seatbelt force limiters — Reduces potential upper body injuries during a frontal impact  • Anti-submarining ramps in front seats — Help prevent occupants sliding underneath the lap belt during a collision  • Seatbelt unfastened' audible warning and warning light.  Child safety  • Deactivation switch for front passenger's front and side-impact airbags — Permits the safe use of a child seat in the front passenger seat.  • ISOFIX child seat mountings incorporating top tether anchor points located on second-row rear seats (does not include child seat) — Allows ISOFIX child safety seats to be securely fixed into the car. The ISOFIX mounting system reduces forward movement in an accident and makes the child seat easier to install.  • Child-proof locks on rear doors  Driver / passenger safety  • Energy-absorbing steering column • Side-impact protection beams • Reinforced passenger safety cell  • Deformation zones front and rear		•	•	
Full-size curtain airbags for driver and front and outer rear seat passengers  Seatbelts  Lap and diagonal inertia-reel seatbelts (height-adjustable front) Front body-lock diagonal seatbelt pretensioner system – Tightens the seatbelt during the early stages of a frontal impact. Drivers and front passenger's lap belt pretensioner system Front seatbelt force limiters – Reduces potential upper body injuries during a frontal impact Anti-submarining ramps in front seats – Help prevent occupants sliding underneath the lap belt during a collision Seatbelt unfastened audible warning and warning light.  Child safety  Deactivation switch for front passenger's front and side-impact airbags – Permits the safe use of a child seat in the front passenger seat. ISOFIX child seat mountings incorporating top tether anchor points located on second-row rear seats (does not include child seat) – Allows ISOFIX child safety seats to be securely fixed into the car. The ISOFIX mounting system reduces forward movement in an accident and makes the child seat easier to install. Child-proof locks on rear doors  Driver / passenger safety Energy-absorbing steering column • Side-impact protection beams • Reinforced passenger safety cell Deformation zones front and rear		•	•	
Lap and diagonal inertia-reel seatbelts (height-adjustable front) Front body-lock diagonal seatbelt pretensioner system – Tightens the seatbelt during the early stages of a frontal impact. Drivers and front passenger's lap belt pretensioner system Front seatbelt force limiters – Reduces potential upper body injuries during a frontal impact Anti-submarining ramps in front seats – Help prevent occupants sliding underneath the lap belt during a collision Seatbelt unfastened' audible warning and warning light.  Child safety  Deactivation switch for front passenger's front and side-impact airbags – Permits the safe use of a child seat in the front passenger seat. ISOFIX child seat mountings incorporating top tether anchor points located on second-row rear seats (does not include child seat) – Allows ISOFIX child safety seats to be securely fixed into the car. The ISOFIX mounting system reduces forward movement in an accident and makes the child seat easier to install. Child-proof locks on rear doors  Driver / passenger safety Energy-absorbing steering column • Side-impact protection beams • Reinforced passenger safety cell Deformation zones front and rear		•		
• Front body-lock diagonal seatbelt pretensioner system – Tightens the seatbelt during the early stages of a frontal impact. • Drivers and front passenger's lap belt pretensioner system • Front seatbelt force limiters – Reduces potential upper body injuries during a frontal impact • Anti-submarining ramps in front seats – Help prevent occupants sliding underneath the lap belt during a collision • 'Seatbelt unfastened' audible warning and warning light.  Child safety • Deactivation switch for front passenger's front and side-impact airbags – Permits the safe use of a child seat in the front passenger seat. • ISOFIX child seat mountings incorporating top tether anchor points located on second-row rear seats (does not include child seat) – Allows ISOFIX child safety seats to be securely fixed into the car. The ISOFIX mounting system reduces forward movement in an accident and makes the child seat easier to install. • Child-proof locks on rear doors  Driver / passenger safety • Energy-absorbing steering column • Side-impact protection beams • Reinforced passenger safety cell • Deformation zones front and rear		•		
• Deactivation switch for front passenger's front and side-impact airbags – Permits the safe use of a child seat in the front passenger seat. • ISOFIX child seat mountings incorporating top tether anchor points located on second-row rear seats (does not include child seat) – Allows ISOFIX child safety seats to be securely fixed into the car. The ISOFIX mounting system reduces forward movement in an accident and makes the child seat easier to install. • Child-proof locks on rear doors  Priver / passenger safety • Energy-absorbing steering column • Side-impact protection beams • Reinforced passenger safety cell • Deformation zones front and rear	I		•	
passenger seat.  •ISOFIX child seat mountings incorporating top tether anchor points located on second-row rear seats (does not include child seat) – Allows ISOFIX child safety seats to be securely fixed into the car. The ISOFIX mounting system reduces forward movement in an accident and makes the child seat easier to install.  •Child-proof locks on rear doors  Driver / passenger safety  •Energy-absorbing steering column •Side-impact protection beams •Reinforced passenger safety cell  •Deformation zones front and rear				
• Energy-absorbing steering column • Side-impact protection beams • Reinforced passenger safety cell • Deformation zones front and rear		•	•	
Deformation zones front and rear				
Braking and stability		•	•	
Diaking and Stability				
• Electronic stability programme • Anti-lock braking system • Corner stability control • Traction control • Hill start assist • Engine drag torque control - Improves directional stability by preventing the driven wheels from locking on slippery surfaces under the influence of engine braking. • Emergency brake assist • Electronic brakeforce distribution		•	•	
Tyre pressure				
• Deflation detection system				

DRIVER ASSISTANCE	Option Code	Design	Energy	Price (£) exc. VAT	Price (£) inc. VAT
Mechanical parking brake					
• Floor-mounted handbrake lever		•	•		
Cruise control with speed limiter and intelligent speed adaptation					
The cruise control feature enables you to maintain a constant speed – making it ideal for economical motorway driving.  The speed limiter function can be set to ensure that you do not exceed the speed limit and can be easily overridden if required. Working in conjunction with speed sign recognition, when a new speed limit is detected a message appears in the driver information display. You can then set the cruise control to the new speed limit with a simple press on a steering wheel button.	50)	•	•		
Front camera system					
A range of class-leading driver assistance and safety features are controlled by the front camera system.					
Lane keep assist with lane departure warning					
If the driver has not actively steered or signalled, the lane departure warning system provides gentle steering correction and warns when the car moves outside of lane markings at speeds above 40mph.					
Warning light in instrument cluster     Audible warning     Facia on/off switch	<u>)</u>	•	•		
Speed sign recognition					
Detects and then displays speed limits, reducing uncertainty and the risk of speeding.					
• Recognises different speed signs, including temporary speed restrictions • Displays reminder in the instrument cluster					
Driver drowsiness system					
The system monitors driving time and driving behaviour to help prevent accidents caused by tiredness.			•		
Forward collision alert					
The system operates automatically from 3mph and gives an audible warning as well as a visual warning when approaching another vehicle too quickly.		•	•		

DRIVER ASSISTANCE CONTINUED	Option Code	Design	Energy	Price (£) exc. VAT	Price (£) inc. VAT
Automatic emergency braking with pedestrian detection  The system works automatically in conjunction with forward collision alert, at speeds between 3mph and 70mph, and detects both vehicles and pedestrians. If no avoiding action is taken by the driver, at speeds below 19mph the system automatically slows the vehicle to a full stop with emergency braking of 0.9g. At speeds from 19mph to 70mph it brakes automatically to reduce speed by a maximum of 30mph – To reduce speed even further the driver must brake him/herself.  The operational speed range of the system depends on the detected obstacle (mobile target: from 3 to 53mph); fixed target: from 3 to 70mph; pedestrian: from 3 to 37mph). Vauxhall driver assistance systems are intended to support the driver within the system-imminent limitations. The driver remains responsible for the driving task.		•	•		
Parking sensors			•		
Front and rear parking distance sensors with audible warning					
Rear parking distance sensors with audible warning	UD7	0	•	166.67	200.00
Parking Pack – Design  Intelligent ultrasonic sensors form part of the solution for today's crowded roads and car parks – Delivering exceptional assistance both when parking and protecting you on the open road.  Only available in conjunction with optional navigation unit.  Front and rear parking distance sensors  180° panoramic rear-view camera  Side blind spot alert  Electrically foldable door mirrors  Electrically operated rear windows  Front fog lights with cornering light function	XIEE	0		750.00	900.00
Parking Pack – Energy  Intelligent ultrasonic sensors form part of the solution for today's crowded roads and car parks – Delivering exceptional assistance both when parking and protecting you on the open road.  Only available in conjunction with optional navigation unit.  180° panoramic rear-view camera Side blind spot alert Electrically foldable door mirrors Electrically operated rear windows	XIEE		0	333.33	400.00

DRIVER ASSISTANCE CONTINUED	Option Code	Design	Energy	Price (£) exc. VAT	Price (£) inc. VAT
Advanced park assist  Advanced park assist not only detects suitable parking spaces but also expertly steers into them for you.  All you have to do is to drive forward or reverse and brake. The system works with both parallel and bay parking.  • Automatic pull-out function • Ultrasonic side sensors identify suitable parking spaces at speeds up to 12mph  • Fully automated steering • Detailed forward/reverse instructions are shown in the instrument cluster  – Only available when the optional Parking Pack is specified.	UFQ		0	166.67	200.00
Head-up display The head-up display projects key information onto the windscreen so that the driver's eyes remain on the road at all times. The display is adjustable for height and brightness. Displays: • Navigation directions (where fitted) • Speedometer • Rev counter • Set speed of cruise control and speed limiter • Forward collision alert	UV6		0	295.83	355.00
For those drivers who regularly take their vehicle off road, this pack helps the driver cope with whatever conditions they encounter. Please note: The All Weather Pack option affects CO <sub>2</sub> emissions which may result in a change in Vehicle Excise Duty.  • IntelliGrip: A choice of five selectable modes to suit the driving conditions: ESP on, ESP off, snow, mud or sand • Includes all-weather tyres	PS4	0	0	341.67	410.00
Sight and Light Pack  • High beam assist • Rain-sensitive windscreen wipers - Standard on automatic models	cwx	0	•	166.67	200.00
Automatic lighting control		•	•		

SECURITY	Option Code	Design	Energ	Price (£) exc. VAT	Price (£) inc. VAT
Standard security features					
• Electronically protected audio equipment • Engine deadlock immobiliser • Visible Vehicle Identification Number (VIN) • Locking wheel nuts (Energy models only)		•	•		
Remote control central locking					
• Operates on doors, tailgate and fuel filler flap • Deadlocking • Driver's internal central locking activation switch • Two folding keys, each with integral remote control function		•	•		
Remote control security alarm system					
• Remote control (operates in conjunction with central locking) • Bonnet protection – Prevents access to the engine bay.					
<ul> <li>Visible security LED on facia • Luggage protection – Monitors the luggage compartment preventing access.</li> <li>Door protection – Monitors the position of all doors • Ultrasonic intrusion sensor • Power alarm sounder</li> </ul>	PS6	0	0	166.67	200.00
• Vehicle theft attempt and diagnostic indication – Shows in the display any attempt to enter or steal the vehicle					
during driver absence.					

DRIVER INFORMATION	Option Code	Design	Energ	Price (£) exc. VAT	Price (£) inc. VAT
Instrumentation  • Speedometer • Rev counter • Fuel gauge with low fuel level warning light • Water temperature gauge with warning light • Shift-up indication light (manual models only) – Indicates when to change gear for optimum fuel economy.		•	•		
Driver information display (centrally located in instrument cluster)  • Displays trip computer data • Total mileage • Service-due indicator • Deflation detection system  • 3.5-inch colour information display		•	•		
Multi-function trip computer (displayed on driver information display)  • Trip mileage • Vehicle range based on remaining fuel • Average speed • Average fuel economy  • Instantaneous fuel economy		•	•		
Central facia display (format dependent on infotainment unit)  • Audio information • Digital clock with automatic RDS time adjustment  • Outside air temperature with ice warning function  • Additional features dependent on infotainment unit (see infotainment for details)		•	•		

SEATING AND COMFORT	Option Code	Design	Energy	Price (£) exc. VAT	Price (£) inc. VAT
Adjustable steering column					
Reach and rake-adjustable steering column					
Comfort front seats					
Driver's seat					
• Height • Reach • Backrest • Manual lumbar adjustment • Armrest • Under seat storage • Four-way adjustable head restraint		•	•		
Front passenger's seat					
• Reach • Backrest • Four-way adjustable head restraint					
Rear seating					
Second-row (5-seat models)					
• Three-person layout 60/40 split-folding rear seat • Height-adjustable and removable head restraints • ISOFIX child seat mountings incorporating top tether anchor points located on rear seats (does not include child seat) – Allows ISOFIX child safety seats to be securely fixed into the car. The ISOFIX mounting system reduces forward movement in an accident and makes the child seat easier to install		•	•		
Rear seating					
Second-row (7-seat models)					
<ul> <li>Three-person layout 35/30/35 individual split-folding second-row seats with sliding function (XL models only) plus fold-flat facility</li> <li>Height-adjustable and removable head restraints</li> <li>ISOFIX child seat mountings incorporating top tether anchor points located on rear seats (does not include child seat)</li> </ul>			•		
Rear seating					
Third-row (7-seat models)			•		
• Two individual removable/folding seats • Height-adjustable and removable head restraints					
Seat trim Seat trim					
Mistral Grey with Curitiba fabric seat trim inserts		•			
Seat trim					
Mistral Grey with Angora Stripe fabric seat trim inserts			•		

HEATING AND VENTILATION	Option Code	Design	Energy	Price (£) exc. VAT	Price (£) inc. VAT
Air conditioning					
<ul> <li>Air recirculation facility</li> <li>Cabin particulate filter – Removes dust, airborne particles and pollen.</li> <li>Multi-speed fan</li> <li>Illuminated controls</li> </ul>		•	•		
Electronic climate control including air conditioning					
• Dual-zone control – Allowing different, temperature settings for driver and front passenger.					
• Advanced predictive logic control system using sun sensors • Partial air recirculation – Faster warm up/cool down.	CJ2	0	0	166.67	200.00
• Cabin particulate filter – Removes dust, airborne particles and pollen.					
• Automatic air direction and fan speed with manual override • LCD temperature display • Illuminated controls					
Winter Pack					
• Heated leather-covered steering wheel • Heated front seats	XIBV	0	0	166.67	200.00
- Only available when cruise control and Safety Pack are specified. Not available on automatic models.					

Option Code	Design	Energy	Price (£) exc. VAT	Price (£) inc. VAT
	•	•		
C2K		0	700.00	840.00
	•	•		
WV6		0	208.33	250.00
	Code Code	Code •	С2К О	C2K O 700.00

MECHANICAL	Option Code	Design	Energy	Price (£) Price (£) exc. VAT inc. VAT
Front-wheel drive		•	•	
Five-speed manual gearbox – 1.5 (100PS) diesel models.		<b>A</b>	<b>A</b>	
Six-speed manual gearbox – 1.2i Petrol / 1.5 (130PS) diesel models.		<b>A</b>	<b>A</b>	
Eight-speed automatic transmission – available on 1.5 (130PS) models.		<b>A</b>	<b>A</b>	

INFOTAINMENT	Option Code	Design	Energy	Price (£) exc. VAT	Price (£) inc. VAT
Radio Onboard features:  • AM/FM stereo radio • DAB Digital radio • RDS with Traffic Programme • 20 watts per channel output  Media connections:  • USB connection with iPod control • Bluetooth® A2DP audio streaming (Advanced Audio Distribution Profile)  Mobile phone portal:  • Bluetooth® connectivity • Handsfree calls via steering wheel controls • Vehicle microphone		•			
Multimedia  Onboard features:  - 8-inch colour touchscreen • AM/FM stereo radio with 25 Station presets • DAB Digital radio  - RDS with Traffic Programme • 20 watts per channel output • Four speakers  Media connections:  - USB connection with iPod control • Bluetooth® A2DP audio streaming (Advanced Audio Distribution Profile)  Mobile phone portal:  - Bluetooth® connectivity • Handsfree calls via steering wheel controls • Vehicle microphone  - Phone book access - Contacts/last calls/missed calls etc. are mirrored on the display and are easily navigated using the touchscreen (features dependent on mobile phone).  Smartphone interface:  - Apple CarPlay™ • Android Auto™ - Smartphone projection that allows operations via voice command, touchscreen and buttons to control apps and music playback.	105	0	•	166.67	200.00
Multimedia Navi Pro Onboard features:  •8-inch colour touchscreen • AM/FM stereo radio with 25 Station presets • DAB Digital radio  •RDS with Traffic Programme •20 watts per channel output • Four speakers  Navigation features:  •Satellite navigation system •3D street level mapping • European coverage • Structured or one-box destination entry  •Points-of-interest search • Eco routing • Map updates via USB  Media connections:	106	0		541.67	650.00
• USB connection with iPod control • Bluetooth® A2DP audio streaming (Advanced Audio Distribution Profile)  Mobile phone portal:  • Bluetooth® connectivity • Handsfree calls via steering wheel controls • Vehicle microphone  • Phone book access - Contacts/last calls/missed calls etc. are mirrored on the display and are easily navigated using the touchscreen (features dependent on mobile phone).  Smartphone interface:  • Apple CarPlay™ • Android Auto™ - Smartphone projection that allows operations via voice command, touchscreen and buttons to control apps and music playback.	106		0	375.00	450.00

INFOTAINMENT CONTINUED	Option Code	Design	Energy	Price (£) exc. VAT	Price (£) inc. VAT
Steering wheel mounted audio controls		•	•		
Power supply  •12-volt electrical accessory socket in centre console •12-volt electrical accessory socket (passenger side)  •USB charging point in glovebox •USB charging / infotainment points – Infotainment unit and rear of centre console.		•	•		
230-volt electrical accessory socket  • 230-volt electrical accessory socket – In lieu of passenger side 12-volt electrical accessory socket.	KI5	0	0	41.67	50.00
Wireless charging  • Wireless charger for mobile devices – Inductive wireless charging facility in lower facia.	K4C	0	0	87.50	105.00

EXTERIOR STYLING AND CONVENIENCE	Option Code	Design	Energy	Price (£) exc. VAT	Price (£) inc. VAT
Body styling					
Chrome-effect front grille bar • Body-colour door handles/mirrors     Body-colour bumpers and side-protection mouldings			•		
• Chrome-effect front grille bar • Body-colour bumpers		•			
Windscreen / windows					
<ul> <li>Solar heat-absorbing windscreen • Two-speed windscreen wipers with variable intermittent wipe</li> <li>Electrically operated front windows with safety autoreverse and one-touch facility</li> <li>Tinted windows • Heated rear window • Intermittent rear window wash / wipe</li> </ul>		•	•		
Dark-tinted rear windows     Only available when Parking Pack and Tailgate with opening window options are specified.	AKO		0	91.67	110.00
Door mirrors					
• Twin electrically adjustable / heated door mirrors • Manually folding door mirrors		•	•		
Electrically foldable door mirrors					
Tailgate Tailgate					
Glazed tailgate with heated window and wash / wipe facility		•	•		
Glazed tailgate with opening heated window and wash / wipe facility	J20		0	254.17	305.00
- Only available with Parking Pack and dark-tinted rear windows	320			254.17	303.00
Tow bar	VQ9	0		416.67	500.00
• Detachable tow bar • Trailer stability programme integrated into ESP system	VQ9		0	410.07	500.00
Roof rails	E2R	0	0	125.00	150.00

# **EXTERIOR COLOURS**

		Option Code	Design	Energy	Price (£) exc. VAT	Price (£) inc. VAT
Solid	Onyx Black	G7R	•	•		
<b>S</b>	White Jade	G2O	•	•		
Brilliant	Ruby Red	GEO	0	0	237.50	285.00

# **EXTERIOR COLOURS**

		Option Code	Desig	Energ	Price (£) exc. VAT	Price (£) inc. VAT
	Cool Grey metallic	GAC				
	Moonstone Grey metallic	G4O				
Two-coat	Night Blue metallic	GBT	0	0	470.83	565.00
	Quartz Grey metallic	G4I				
	Cosmic Brown pearlescent	GLV				

# WHEELS AND TYRES

	Option Code	Desig	Energ	Price (£) exc. VAT	Price (£) inc. VAT
16-inch steel wheels with full diameter wheel covers  • 205/60 R 16 tyres  • Emergency tyre inflation kit (in lieu of spare wheel)		•			
16-inch seven-spoke alloy wheels  • 205/60 R 16 tyres  • Emergency tyre inflation kit (in lieu of spare wheel)			•		
Full-size steel spare wheel (in lieu of emergency tyre inflation kit)	RU9	0	0	91.67	110.00

# PERFORMANCE, FUEL ECONOMY AND EMISSIONS

				rmance rer's figures)		conomy s/100km)#		Vehicle Excise Duty**		Benefit in kind company car
	Fuel Type	Wheel size (inches)	Maximum speed (mph)	Acceleration 0-60mph (sec)	Combined Low	Combined High	CO <sub>2</sub> emissions g/km*	First year rate	Standard rate	taxation rates - 2018/19 tax year
COMBO LIFE										
1.2 (110PS) Turbo S/S	Petrol	16	109	11.9	37.5 (7.5)	42.4 (6.7)	125	£165	£140	26%
1.5 (100PS) Turbo D S/S BlueInjection	Diesel	16	107	12.7	42.2 (6.7)	50.8 (5.6)	111	£205	£140	27%
1.5 (130PS) Turbo D S/S BlueInjection	Diesel	16	115	10.6	44.8 (6.3)	50.9 (5.6)	114	£205	£140	27%
1.5 (130PS) Turbo D S/S BlueInjection automatic	Diesel	16	114	11.4	45.2 (6.2)	50.7 (5.6)	114	£205	£140	27%
COMBO LIFE XL										
1.2 (110PS) Turbo S/S	Petrol	16	109	12.0	37.5 (7.5)	42.4 (6.7)	125	£165	£140	26%
1.5 (100PS) Turbo D S/S BlueInjection	Diesel	16	107	12.9	42.2 (6.7)	50.8 (5.6)	113	£205	£140	27%
COMBO LIFE (7-seat)†										
1.2 (110PS) Turbo S/S	Petrol	16	109	11.8	37.5 (7.5)	42.4 (6.7)	125	£165	£140	26%
1.5 (100PS) Turbo D S/S BlueInjection	Diesel	16	106	12.7	42.2 (6.7)	50.8 (5.6)	115	£205	£140	28%
COMBO LIFE XL (7-seat)†										
1.5 (100PS) Turbo D S/S BlueInjection	Diesel	16	106	13.0	42.2 (6.7)	50.8 (5.6)	115	£205	£140	28%

S/S = Start/Stop.

Figures are intended for comparability purposes only. The fuel consumption you achieve under real life driving conditions and CO2 produced will depend upon a number of factors, including the accessories fitted after registration, variations in driving styles, weather conditions and vehicle load. Only compare fuel consumption and CO2 with other vehicles tested using the same technical procedures. For more information contact your local Vauxhall Retailer.

<sup>#</sup>Fuel consumption figures are determined according to the WLTP test cycle. Full data relating to WLTP test cycles can be found at: www.vauxhall.co.uk/wltp

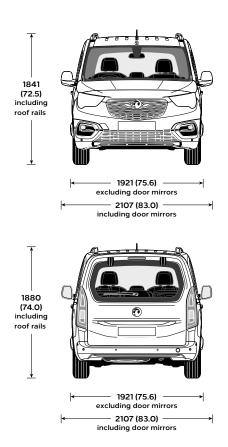
<sup>\*</sup>CO2 emissions figures are determined according to the WLTP test cycle however, a Government formula is then applied to translate these figures back to what they would have been under the outgoing NEDC test cycle, which WLTP replaces. The correct tax treatment is then applied.

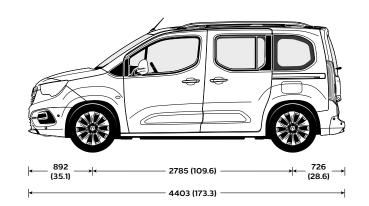
<sup>\*\*</sup>Correct at time of publication.

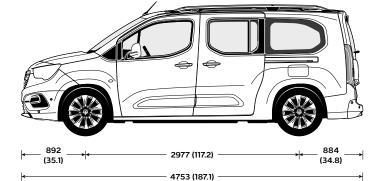
<sup>†</sup>Available on Energy models only.

# **DIMENSIONS**

СОМВО	LIFE	LIFE XL
Loadspace Dimensions millimetres (inche	es)	
Maximum load floor length – passenger seat folded	2700 (106.3)	3050 (120.1)
Maximum load length – behind front seats	1880 (74.0)	2230 (87.8)
Maximum load length – behind second-row seats	914 (36.0)	1350 (53.1)
Maximum load length – behind third-row seats†	236 (9.3)	418 (16.5) – 566 (22.3)
Maximum load height	1126 (44.3)	1119 (44.0)
Maximum load width	1195 (47.0)	1195 (47.0)
Maximum width between wheel arches	1149 (45.2)	1129 (44.4)
Loading height	584 (23.0)	620 (24.4)
Maximum tailgate aperture width	1087 (42.8) – 1241 (48.9)	1087 (42.8) – 1241 (48.9)
Maximum tailgate aperture height	1126 (44.3)	1126 (44.3)
Maximum height under raised tailgate	1892 (74.5)	1892 (74.5)
Maximum side-access aperture width	640 (25.2) – 745 (29.3)	640 (25.2) – 745 (29.3)
Maximum side-access aperture height	1145 (45.1)	1145 (45.1)
Loadspace Capacities* litres (cu.ft.)		
Behind front-row seats to glassline	1414 (49.9)	1672 (59.0)
Behind front-row seats to roof	2126 (75.1)	2693 (95.1)
Behind second-row seats to glassline	597 (21.1)	850 (30.0)
Behind second-row seats to roof	983 (34.7)	1538 (54.3)
Behind third-row seats†	571 (20.2)	806 (28.5)







All measurements are in mm (inches) unless stated otherwise.

<sup>†</sup>Energy models only.

 $<sup>^{\</sup>star}$ Measured using the VDA method.

# **SPECIFICATIONS**

#### Transmission

Five-speed manual gearbox: 1.5 (100PS) Turbo D models.

#### Six-speed manual gearbox:

1.2 (110PS) Turbo / 1.5 (130PS) Turbo D models.

## Eight-speed automatic transmission:

1.5 (130PS) Turbo D models.

Replacing the traditional lever, the automatic transmission selection-mode dial/drive wheel is an innovation solution that is both elegant and intuitive. By simply twisting the dial, the following modes can be selected:

- Park, for when the vehicle is stationary and the wheels are locked
- Drive, for automatic forward motion
- Neutral, for when the vehicle is stationary, wheels are free
- Reverse, for automatic backward motion

### Fuel tank capacity

61 Litres (13.4 gallons) - Petrol models. 50 Litres (10.9 gallons) - Diesel models.

### AdBlue tank capacity

17 Litres (3.7 gallons).

### Steering

Turning circle (kerb-to-kerb) -11.0m (36 ft) Life models, 11.8m (38.7 ft) Life XL models.

### **Weights and Towing Data**

	Gross Vehicle Weight (GVW)	Maximum towing weights, braked (unbraked)
COMBO LIFE		,
1.2 (110PS) Turbo	2040	1150 (600)
1.5 (100PS) Turbo D	2095	1300 (730)
1.5 (130PS) Turbo D	2120	1500 (730)
1.5 (130PS) Turbo D automatic	2130	1500 (730)
1.2 (110PS) Turbo (7-seat)	2205	1100 (600)
1.5 (100PS) Turbo D (7-seat)	2250	1150 (600)
COMBO LIFE XL		
1.2 (110PS) Turbo	2070	1100 (600)
1.5 (100PS) Turbo D	2115	1250 (600)
1.5 (100PS) Turbo D (7-seat)	2310	1250 (600)

# **PETROL ENGINE**

Engine	1.2 (110PS) Turbo Start/Stop
Capacity	1199cc
Maximum power	110PS (81kW) @ 5500rpm
Maximum torque	205Nm (151 lb.ft.) @ 1750rpm
Configuration	3 cylinders, 4 valves per cylinder, double overhead camshafts
Fuel/induction system	Turbocharger. Variable Valve Timing. Direct fuel injection
Emission compliance	Euro 6d-TEMP (6.2)
Service interval	16,000 miles or 1 year (whichever occurs sooner)

# **DIESEL ENGINES**

Engine	1.5 (100PS) Turbo D Start/Stop BlueInjection	1.5 (130PS) Turbo D Start/Stop BlueInjection
Capacity	1499cc	1499cc
Maximum power	100PS (75kW) @ 3500rpm	130PS (96kW) @ 3750rpm
Maximum torque	250Nm (184 lb.ft.) @ 1750rpm	300Nm (221 lb.ft.) @ 1750rpm
Configuration	4 cylinders, 4 valves per cylinder, double overhead camshafts	4 cylinders, 4 valves per cylinder, double overhead camshafts
Fuel/induction system	Variable-nozzle turbocharger with electric switching. Common rail direct injection	Variable-nozzle turbocharger with electric switching. Common rail direct injection
Emission compliance	Euro 6d-TEMP (6.2). Diesel Particulate Filter	Euro 6d-TEMP (6.2). Diesel Particulate Filter
Service interval	20,000 miles or 1 year (whichever occurs sooner)	20,000 miles or 1 year (whichever occurs sooner)

# **ACCESSORIES**

SAFETY	Total (exc. VAT
Safety Kit	£3
First aid kit	£13
Warning triangle (small)	£10
Hi-vis vest	£8
PRACTICAL	
Spare bulb kit	£23
Stretch tow rope - 3 tonne	£29
Smokers pack	£28
PROTECTION	
Carpet mats (set of 4) – Life only	£26
Rubber mats (set of 4) - Life only	£43
Carpet mats (set of 2 – front)	£2
Rubber mats (set of 2 - front)	£33
Splash Guards – Rear (fitted) – Life only	£42
Front parking sensors	£319
Rear parking sensors	£304
Hard Cargo Liner – Life only	£47

TRANSPORT SYSTEMS	Total (exc. VAT)
Roof base carrier <sup>3</sup> (set of 2 bars)	£159
Additional roof base carrier (1 bar)	£79
Aluminium roof rack	
– L1	£586
– L2	£631
Steel roof rack	
– L1	£474
– L2	£541
Thule Ladder Tilt 311	£425
Thule Ladder holder 330	£101
Thule Ladder Roller 335	£66
Thule front load stop system (Side profil	es) £140
Thule front load stop system 321 (Front)	£66
Thule Ratchet Tie Down Strap	£22
Thule Fold Down Load Stop 315	£44
Thule Square Bar Adapter	£31
Roof carriers (requires base carrier)	
Bike roof carrier - Thule Freeride 532	£65
Surf board roof carrier – Thule 833	£68
Kayak roof carrier – Thule 837	£143
Ski roof carrier (up to 4 pairs)	
Thule 7324	£134
Ski roof carrier (up to 6 pairs)	
Thule 7326	£158

TRANSPORT SYSTEMS	Total (exc. VAT)	SECURITY - LIFE ONLY To	tal (exc. VAT)
Hard shell roof boxes (requires base c	arrier)	Privacy Shades – Side Rear Windows	
Thule Ocean 80		(tilt / turn window) - set of 2	£39
(320 litre / 1330 x 860 x 370mm)	£128	Privacy Shades - Side Rear Windows	
Thule Ocean 200		(electric window) – set of 2	£39
(450 litre / 1750 x 820 x 450mm)	£269	Privacy Shades - Quarter Side Rear Window	V
Thule Motion 800		Set of 2	£39
(460 litre / 2050 x 840 x 450mm)	from £386	Privacy Shade – Tailgate	£39
Thule Touring 200 (400 litre / 1720 x 820 x 450mm)	£282	FLEXCONNECT RANGE - LIFE ONLY	
Thule Touring 700		FlexConnect bracket	£18
(430 litre / 1960 x 780 x 430mm)	£315	FlexConnect hook	£26
		FlexConnect coat hanger	£28
		FlexConnect folding table	£63
		FlexConnect iPad Mini cradle	£90
		FlexConnect iPad (1-4) cradle	£97
		FlexConnect iPad Air cradle	£96
		FlexConnect Samsung Galaxy cradle	£87
		CHILD SEATS <sup>1</sup> - LIFE ONLY	
		BABY-SAFE <sup>2</sup> – 0-13kg/birth to 15 months	£132
		- ISOFIX base	£229
		DUO ISOFIX <sup>2</sup> - 9-18kg/9 months to 4 years	
		with top tether kit	£369
		KID <sup>2</sup> – 15-36kg or 4 to 12 years	£158

# COMPANY CAR DRIVER AND FLEET INFORMATION

### Design and Tech Line High Spec Low P11D

Specifically developed for businesses and company car drivers alike, our Design and Tech Line Nav models are seriously fit for Fleet.

Design models all feature very low P11D values, generous standard specification, including Sat Nav on Design Nav models, and a choice of high tech ecoTEC engines for great fuel economy and low emissions.

For even more standard specification, step up to our Tech Line Nav range. Again you are guaranteed low P11D values, plus great standard kit including Sat Nav, Bluetooth®, USB connection, aux-in socket and digital radio.

With Design and Tech Line Nav you can take for granted low Whole Life Costs and low company car driver taxation.

#### Company Car Driver Free 3 Day Test Drive

Our free\* 3 Day Test Drive programme is open to all Company Car Drivers which allows you to choose any model in the current Vauxhall line-up (exclusions apply). With full insurance cover provided, it gives you a meaningful length of time to make an informed decision about your next company car.

Search Vauxhall 3DTD to book your FREE\* test drive or click the link the below:

#### Vauxhall 3 Day Test Drive

\*The free 3 Day Test Drive programme is open to Company Car Drivers and Fleet Decision Makers. Available for UK Mainland only. Terms and conditions apply. Full terms and conditions can be found at vauxhallfleet.co.uk/testdrive/ index/terms

### Benefit in kind company car taxation<sup>†</sup>

The car benefit charge will be the car's list price (including VAT, options and accessories fitted. delivery to Retailer and number plates, but excluding Vehicle Excise Duty and new vehicle first registration fee) multiplied by the percentage charge for the CO<sub>2</sub> emissions band in which the car falls (see table opposite). Multiply this figure by your personal income tax rate (20%†† for Basic Rate, 40%†† for Higher Rate) to calculate your annual benefit in kind tax liability.

#### Example:

### Combo Life Design 1.5 (100PS) Turbo D S/S BlueInjection (CO<sub>2</sub> emissions 111g/km)

On-the-road RRP	£20,660.00
Deduct: Vehicle Excise Duty	(£205.00)
New vehicle first registration fee	(£55.00)
Effective list price	£20,400.00
Add: Optional two-coat metallic paint	£565.00
List price for tax purposes (P11D value)	£20,965.00
Car benefit charge 2018–19 tax year (27%	£5,661.00
Benefit in kind tax liability (2018–19 tax ye	ear)
Basic Rate (20%) tax payer	£1,132.20
Higher Rate (40%) tax payer	£2,264.40

†Please note this Price Guide provides taxation information as a guide only. Vauxhall does not provide taxation guidance. Drivers should always take professional advice on their own tax position. ††Excludes residents of Scotland.

#### **BIK FOR SCOTTISH RESIDENTS**

Effective 6 April 2018 the Scottish Government have introduced their own BIK taxation structure. This only applies to Company Car Drivers that are Scottish taxpayers. HMRC will determine whether or not an individual is a Scottish taxpayer based on where their main place of residence is.

### The BIK rates for Scotland are:

- Over £11.850-£13.850 Starter Rate 19%
- Over £13,850-£24,000 Basic Rate 20%
- Over £24,000-£43,430 Intermediate Rate 21%
- Over £43,430-£150,000 Higher Rate 41%
- Above £150,000 Top Rate 46%

### Benefit in kind company car taxation table

### Percentage of cars price to be taxed

	price to be taxed		
CO <sub>2</sub> emissions in grams per kilometre	Non-Diesel <sup>‡</sup> 2018-19 tax year	Diesel <sup>‡‡</sup> 2018-19 tax year	
Up to 50	13	17	
51-75	16	20	
76-94	19	23	
95-99	20	24	
100-104	21	25	
105-109	22	26	
110-114	23	27	
115-119	24	28	
120-124	25	29	
125-129	26	30	
130-134	27	31	
135-139	28	32	
140-144	29	33	
145-149	30	34	
150-154	31	35	
155-159	32	36	
160-164	33	37	
165-169	34	37	
170-174	35	37	
175-179	36	37	
180 and above	37	37	

<sup>‡</sup>Also applies to diesel vehicles that meet the Real Driving Emissions Step 2 (RDE2). #Applies to vehicles that do not meet the Real Driving Emissions Step 2 (RDE2).

To calculate your own personal liability, search:

Vauxhall BiK, or click the link below:

Vauxhall BiK Tool

#### Fleet Toolbox

Discover the facts in our online Toolbox for both Company Car Drivers and Fleet Decision Makers. The Fleet Toolbox has a host of useful calculators, comparators, interactive listings and information.

Search Vauxhall Fleet Tools or click the link below:

### **Vauxhall Fleet Tool Box**

#### Contact Vauxhall Fleet

Please contact one of our dedicated sales teams who will be happy to help with your particular enquiry.

### **Company Car Drivers**

Call: 0345 111 2020

Email: company-car@vauxhallinfo.co.uk

Telephone lines are open

- Monday to Friday 8:00am-9:00pm
- Saturday and Sunday 9:00am-6:00pm

#### Fleet Decision Makers

Depending on the size of your fleet of vehicles, we have a dedicated team to handle your enquiries. The lines are open Monday to Friday excluding Bank Holidays.

### 1-24 vehicles

Call: 0845 076 2254 (8:30am-5:00pm)

#### 25+ vehicles

Call: 0330 587 8222 (8:30am-5:00pm) Email: vauxhallfleet@vauxhall.co.uk

Special Vehicles (Police, Fire and Ambulance) Call: 01582 409999 (8:30am-5:00pm)

Email: vauxhallspecialvehicles@vauxhall.co.uk

# **FURTHER INFORMATION**

### On-the-road prices

To eliminate uncertainty about hidden costs when buying a new car. Vauxhall publishes on-the-road recommended retail prices (RRP) and these are shown in the pricing tables within this price guide. These prices include VAT, number plates and delivery to Retailer of £700.00 (including £116.67 VAT), 12 months' Government Vehicle Excise Duty (see opposite for details) and the DVLA new vehicle first registration fee of £55.00.\*

Please note: The on-the-road recommended retail price (RRP) does not include fuel supplied by the Retailer, motor insurance or any other goods or services supplied by agreement between the Retailer and the customer.

#### Price protection

Order a new Vauxhall for build in the current model year (as confirmed by your Retailer) for delivery no more than three months in advance and the price you are quoted is the price you pay. This is irrespective of any subsequent price rises between placing your order and delivery of your new car, but you must take delivery as soon as the car is available. Vauxhall Motors Limited is not liable for price adjustments caused by Government changes in the rate of VAT (currently 20%), Vehicle Excise Duty, DVLA new vehicle first registration fee or by any other applicable legislation or regulations.

### Vauxhall Finance Leasing

Vauxhall Finance Leasing is a trading style of Vauxhall Finance plc. Working with the Vauxhall Retailer network we provide competitive car and van leasing solutions for business users and private individuals. We combine the support of a national contract with the convenience of a local contact. For further information, please contact your local Vauxhall Retailer or visit www.vauxhall.co.uk/leasing

#### In the event of an accident

Vauxhall Accident Management helps keep you mobile following an accident. Benefits include vehicle recovery, Vauxhall-approved repairs and contacting your insurer. For more details, visit www.vauxhall.co.uk/AccidentManagement

### Vehicle Excise Duty

The amount of Vehicle Excise Duty (road fund licence) payable on new cars varies depending on the level of carbon dioxide (CO2) emissions produced by the vehicle. CO<sub>2</sub> emissions are measured in grams per kilometre (g/km) travelled and divided into 13 charging bands shown in the table opposite.

A 'first year rate' of Vehicle Excise Duty is payable on all new cars and in subsequent years the amount payable reverts to the 'standard rate'. From 1 April 2017 the breakpoints for each of these bands have been revised. Also, for vehicles with a list price over £40,000, including factory-fitted options, an additional £310 is payable for the first five years of standard rate payments.

### Vehicle Excise Duty\*

	CO <sub>2</sub> emissions in grams	First year rate		
Band	per kilometre	Petrol#	Diesel†	Standard rate
А	0	£O	£O	£O
В	1–50	£10	£25	£140
С	51-75	£25	£105	£140
D	76-90	£105	£125	£140
E	91–100	£125	£145	£140
F	101–110	£145	£165	£140
G	111–130	£165	£205	£140
Н	131–150	£205	£515	£140
I	151–170	£515	£830	£140
J	171–190	£830	£1,240	£140
K	191–225	£1,240	£1,760	£140
L	226-255	£1,760	£2,070	£140
М	over 255	£2,070	£2,070	£140

### **Insurance Groups**

	Design	Energy
1.2 (110PS) Turbo	8E	8E
1.5 (100PS) Turbo D	8E - 9E	8E - 9E
1.5 (130PS) Turbo D	-	12E
1.5 (130PS) Turbo D automatic	12E	12E
1.2 (110PS) Turbo (7-seat)	-	8E
1.5 (100PS) Turbo D (7-seat)	-	8E - 9E

<sup>\*</sup>Correct at time of issue.

<sup>\*</sup>Also applies to diesel vehicles that meet the Real Driving Emissions Step 2 (RDE2).

<sup>†</sup>Applies to vehicles that do not meet the Real Driving Emissions Step 2 (RDE2).

# **FURTHER INFORMATION**

#### **Customer Care Commitment**

For added peace of mind, Vauxhall has an innovative Customer Care Commitment that offers the following:

- Three-year vehicle warranty consisting of a oneyear/unlimited mileage manufacturer's warranty and a second and third year manufacturer's warranty with a 60,000 miles limitation
- Vauxhall Assistance for 12 months from first registration
- Six years' body panel anti-perforation warranty

Please note: Warranty is only available on vehicles sourced from Vauxhall Motors Limited. Terms and conditions apply Please see your Vauxhall Retailer for details.

#### Vauxhall Assistance

Vauxhall Assistance is provided automatically with every new Vauxhall for 12 months from first registration and covers everything from accident assistance, roadside recovery and 'at home' service to flat tyres. With Vauxhall Assistance help is literally just a free\* phone call away, 24 hours a day, 365 days a year!

\*Mobile phone users will be charged at their standard tariff.

### Protecting the environment

Vauxhall's commitment to the environment is demonstrated by our products' many environmental awards. For even more information on Vauxhall's efforts to achieve an environmentally sustainable future, and how to dispose of your end-of-life vehicle, see www.vauxhall.co.uk/recycling

#### Vauxhall Service Plan

- Fixed monthly payments for the plan duration
- · Easy to budget and interest-free
- Genuine parts fitted by Vauxhall-trained technicians Plus on Gold plans:
- · Valet and courtesy car
- Full AA cover
- Engine flush and fuel treatments
- Litre of oil for top ups between services

Full details can be obtained from your local participating Vauxhall Retailer.

#### Vauxhall Insurance with added reassurance

Comprehensive cover - Summary of benefits\*\*

- · Competitive premiums
- Repairs by a Vauxhall-trained technician
- Genuine Vauxhall parts, guaranteed for three years when we repair your car within our Approved Repairer Network
- Free courtesy car as standard when using an Approved Repairer<sup>†</sup>
- 24 hour claims helpline
- · Personal Accident benefit
- · Cover for audio equipment
- Windscreen cover

Call for a quote on 0844 463 2670<sup>††</sup>

\*\*The benefits listed above are for comprehensive cover only. For details of Third Party, Fire and Theft cover, please call our

†Should your car need repairing following an accident we provide a courtesy car (subject to availability) for the duration of the repair. Only genuine Vauxhall parts are used. Terms and conditions apply.

†Calls may be recorded. Vauxhall Insurance is underwritten by Ageas Insurance Limited.

### For more product information

For further information on the Vauxhall range or location of your nearest Vauxhall Retailer please call 0345 600 1500. Alternatively, details can be found on our website at www.vauxhall.co.uk

#### Join us online









Privacy Policy - for full details visit www.vauxhall.co.uk/privacy

The invoice price, including delivery to Retailer, factory-fitted options, accessories fitted by the Retailer and number plates, is subject to VAT. Some feature descriptions in this guide may refer to, and some illustrations may show, optional equipment not included in the standard delivery. The information contained in this guide was accurate at the time of publication. We reserve the right to make changes in design and equipment. Please note that Vauxhall Retailers are not the agents of Vauxhall Motors Limited and are not authorised to bind Vauxhall Motors Limited by any specific or implied undertaking or representation. It is advisable to ensure that your motor insurance policy provides adequate cover for additional fitted options and accessories. The colours in this guide are only approximate actual colours, Illustrated optional equipment is available at extra charge. Availability, technical features and equipment provided on our vehicles can vary by model. For precise information on the equipment provided on our vehicles, please contact your local Vauxhall Retailer



vauxhall.co.uk ©2019 Vauxhall Motors Limited Published 1 February 2019 (Amended 22 February 2019) Vauxhall Motors Limited