THE NEW GRANDLAND X PRICE/SPECIFICATION GUIDE

18 September 2017 | Model Year 2018

Grandland X



GRANDLAND X RANGE HIGHLIGHTS



OTR from £22,485

Standard features include:

Vauxhall OnStar:

• Automatic crash response / Wi-Fi hotspot / smartphone app / stolen vehicle assistance / vehicle diagnostics

Infotainment:

SE

- R4.0 IntelliLink system
- Smartphone projection, Apple CarPlay™ and Android Auto™
- 7-inch colour touchscreen
- AM/FM/digital radio
- Bluetooth® audio streaming / mobile phone portal
- USB connection with iPod control

Interior convenience / styling:

- Dual-zone electronic climate control
- Cruise control with speed limiter
- Leather-covered steering wheel with audio controls
- Steering column adjustable for reach and rake
- 230-volt power outlet behind front seats

Exterior convenience / styling:

- Silver-effect 17-inch alloy wheels
- Auto lighting / windscreen wipers
- Front fog lights

Safety / security:

- Switchable electronic stability programme
- Anti-lock braking system
- Six airbags
- Lane departure warning
- LED daytime running lights
- High beam assist
- Rear parking distance sensors
- Remote control security alarm system





TECH LINE NAV

Features over SE:

Infotainment:

- Navi 5.0 IntelliLink system
- Fully integrated European sat nav system
- 8-inch colour touchscreen
- Voice control

Interior convenience / styling:

- Ambient lighting
- Flex Floor
- Alloy-effect door sill covers

Exterior convenience / styling:

- Silver-effect 18-inch alloy wheels
- Alloy-effect protective front and rear skid plates
- Power tailgate
- Dark-tinted rear windows
- Chrome-effect side window trim
- Electrically foldable door mirrors with puddle lights

Safety / security:

- Front parking distance sensors
- Safety Pack
- Driver drowsiness system
- Forward collision alert
- Automatic emergency braking
- Lane assist
- Side blind spot alert
- Keyless entry and start

VAUXHALL On Star



SPORT NAV

OTR from £22.310

OTR from £24,595

Features over SE:

Infotainment:

- Navi 5.0 IntelliLink system
- Fully integrated European sat nav system
- 8-inch colour touchscreen
- Voice control

Interior convenience / styling:

- Ambient lighting
- Flex Floor
- Alloy-effect door sill covers

Exterior convenience / styling:

- 18-inch diamond-cut alloy wheels
- Alloy-effect protective front and rear skid plates
- Power tailgate
- Dark-tinted rear windows
- Chrome-effect side window trim
- Electrically foldable door mirrors with puddle lights

Safety / security:

- Front parking distance sensors
- Safety Pack
- Driver drowsiness system
- Forward collision alert
- Automatic emergency braking
- Lane assist
- Side blind spot alert
- Keyless entry and start



GRANDLAND X RANGE HIGHLIGHTS



OTR from £22,485

Standard features include:

Vauxhall OnStar:

• Automatic crash response / Wi-Fi hotspot / smartphone app / stolen vehicle assistance / vehicle diagnostics

Infotainment:

SE

- R4.0 IntelliLink system
- Smartphone projection, Apple CarPlay™ and Android Auto™
- 7-inch colour touchscreen
- AM/FM/digital radio
- Bluetooth® audio streaming / mobile phone portal
- USB connection with iPod control

Interior convenience / styling:

- Dual-zone electronic climate control
- Cruise control with speed limiter
- Leather-covered steering wheel with audio controls
- Steering column adjustable for reach and rake
- 230-volt power outlet behind front seats

Exterior convenience / styling:

- Silver-effect 17-inch alloy wheels
- Auto lighting / windscreen wipers
- Front fog lights

Safety / security:

- Switchable electronic stability programme
- Anti-lock braking system
- Six airbags
- Lane departure warning
- LED daytime running lights
- High beam assist
- Rear parking distance sensors
- Remote control security alarm system



ELITE NAV

Infotainment:

- Navi 5.0 IntelliLink system
- Fully integrated European sat nav system
- 8-inch colour touchscreen
- Voice control

Interior convenience / styling:

- Leather seat facings
- Ergonomic sports fronts seats
- Power driver's seat
- Heated front seats
- Ambient lighting
- Flex Floor
- Alloy-effect door sill covers

Exterior convenience / styling:

- 19-inch diamond-cut alloy wheels
- Alloy-effect protective front and rear skid plates
- Premium LED Adaptive Forward Lighting Pack with
- projector headlights
- Power tailgate
- Dark-tinted rear windows
- Chrome-effect side window trim

Safety / security:

- Safety Pack
- Driver drowsiness system
- Forward collision alert
- -Automatic emergency braking
- Lane assist
- Park and Go Pack Three
- Advanced park assist
- Side blind spot alert
- Panoramic camera
- Keyless entry and start

VAUXHALL On Star



GRANDLAND X SE

| | 5-do | or CUV |
|-----|------|------------------------|
| OTR | RRP | CO ₂ (g/km) |

GRANDLAND X SE - ON-THE-ROAD PRICES

| Petrol | 1.2 (130PS) Turbo S/S | £22,485 | 117 |
|--------|--|---------|-----|
| | 1.2 (130PS) Turbo S/S auto | £23,985 | 120 |
| Diesel | 1.6 (120PS) Turbo D S/S BlueInjection | £23,840 | 104 |
| | 1.6 (120PS) Turbo D S/S auto BlueInjection | £25,360 | 112 |

Please note: On-the-road recommended retail prices (RRP) include VAT at 20%, number plates and delivery to Retailer of £700.00 (inc. £116.67 VAT), 12 months' Vehicle Excise Duty and new vehicle first registration fee of £55.00. Excludes fuel and insurance. S/S = Start/Stop. * = Provisional data.

| GRANDLAND X SE | - KEY OPTIONS | Total inc. VAT |
|-----------------------|--|----------------|
| Coking good: | Brilliant paint | £285 |
| | Metallic paint | £565 |
| | Two-coat premium paint | £655 |
| | Tri-coat premium paint | £725 |
| Easier parking: | Park and Go Pack One Front and rear parking distance sensors / electrically foldable door mirrors | £275 |
| | Park and Go Pack Three Advanced park assist / side blind spot alert / 360° panoramic camera / Navi 5.0 IntelliLink system | £1280 |
| Sitting | Ergonomic sports-style front seats | £525 |
| comfortably: | Winter Pack One Heated front seats / heated steering wheel | £355 |
| | Fixed panoramic glass roof panel with electrically operated sunblind | £695 |
| Driving assistance: | Premium LED Adaptive Forward Lighting Pack LED elements light the road brighter than halogen, allowing you to see hazards sooner and giving you more time to react. The system uses data such as vehicle speed, steering angle and when the indicators are used to determine the most suitable lighting. | £1100 |
| | Automatic cruise control | £300 |
| Practicality: | Steel emergency spare wheel (in lieu of emergency tyre inflation kit) | £110 |
| | Heated windscreen | £100 |
| | Wireless charger | £160 |
| | Versatility Pack Split-folding rear seat back / centre rear seat armrest / illuminated luggage area / Flex Floor | £160 |
| | Silver-effect roof rails | £100 |
| | Detachable tow bar | £700 |

For details of these and other options please see Features/Options pages.



GRANDLAND X SE – FEATURES

Vauxhall OnStar:

• Automatic crash response / Wi-Fi hotspot / smartphone app / stolen vehicle assistance / vehicle diagnostics

Infotainment:

• R4.0 IntelliLink system

- Smartphone projection, Apple CarPlay™ and Android Auto™
- -7-inch colour touchscreen
- AM/FM/digital radio
- Bluetooth[®] audio streaming
- Bluetooth® mobile phone portal
- USB connection with iPod control

Interior convenience / styling:

- Dual-zone electronic climate control
- Cruise control with speed limiter
- Multi-function trip computer
- Leather-covered steering wheel
- Steering column adjustable for reach and rake
- Steering wheel mounted audio controls
- Driver's centre armrest
- Auto anti-dazzle rear-view mirror
- 230-volt power outlet behind front seats
- 60/40 split-folding rear seat

Exterior convenience / styling:

- Silver-effect 17-inch alloy wheels
- Side-protection mouldings
- Front fog lights
- Auto lighting / windscreen wipers
- Electrically adjustable/heated door mirrors
- Electrically operated front and rear windows
- Remote control central locking

Safety / security:

- Switchable electronic stability programme
- Anti-lock braking system
- Lane departure warning
- Speed sign recognition
- Traction control
- Hill start assist
- Deflation detection system
- Six airbags
- Remote control security alarm system
- Rear parking distance sensors
- Emergency tyre inflation kit in lieu of spare wheel
- LED daytime running lights
- High beam assist



Please see www.vauxhall.co.uk/fleet for details.

 P11D price starting at £22,270
 From 22% tax band** / £82 monthly car tax**
 CO₂ emissions from 104g/km

GRANDLAND X TECH LINE NAV

5-door CUV OTR RRP CO₂ (g/km)*

GRANDLAND X TECH LINE NAV – ON-THE-ROAD PRICES

| Petrol | 1.2 (130PS) Turbo S/S | £22,310 | 117 |
|--------|--|---------|-----|
| | 1.2 (130PS) Turbo S/S auto | £23,810 | 120 |
| Diesel | 1.6 (120PS) Turbo D S/S BlueInjection | £23,665 | 104 |
| | 1.6 (120PS) Turbo D S/S auto BlueInjection | £25,185 | 112 |

Please note: On-the-road recommended retail prices (RRP) include VAT at 20%, number plates and delivery to Retailer of £700.00 (inc. £116.67 VAT), 12 months' Vehicle Excise Duty and new vehicle first registration fee of £55.00. Excludes fuel and insurance. S/S = Start/Stop. * = Provisional data.

| GRANDLAND X TE | CH LINE NAV – KEY OPTIONS | Total inc. VAT |
|-----------------------|---|----------------|
| E Looking good: | Brilliant paint | £285 |
| | Metallic paint | £565 |
| | Two-coat premium paint | £655 |
| | Tri-coat premium paint | £725 |
| | All Road Pack | £200 |
| | 18-inch alloy wheels / IntelliGrip | £200 |
| | Black roof and door mirrors | £320 |
| Easier parking: | Park and Go Pack Three | |
| | Advanced park assist / side blind spot alert / | £570 |
| | 360° panoramic camera | |
| Sitting | Ergonomic sports-style front seats | £425 |
| comfortably: | Winter Pack Two | £555 |
| | Heated front and rear seats / heated steering wheel | £000 |
| | Fixed panoramic glass roof panel with electrically operated sunblind | £695 |
| Driving assistance: | Premium LED Adaptive Forward Lighting Pack | |
| Uning assistance. | LED elements light the road brighter than halogen, allowing you to | |
| | see hazards sooner and giving you more time to react. The system | £1100 |
| | uses data such as vehicle speed, steering angle and when the | |
| | indicators are used to determine the most suitable lighting. | |
| | Automatic cruise control | £300 |
| left Practicality: | Steel emergency spare wheel (in lieu of emergency tyre inflation kit) | £110 |
| | Heated windscreen | £100 |
| | Wireless charger | £160 |
| | Silver-effect roof rails | £100 |
| | Detachable tow bar | £700 |

For details of these and other options please see Features/Options pages.



GRANDLAND X TECH LINE NAV – FEATURES

Vauxhall OnStar:

 Automatic crash response / Wi-Fi hotspot / smartphone app / stolen vehicle assistance / vehicle diagnostics

Infotainment:

Navi 5.0 IntelliLink system

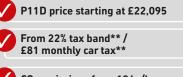
- Fully integrated European sat nav system
- Smartphone projection, Apple CarPlay[™] and Android Auto™
- -8-inch colour touchscreen
- -AM/FM/digital radio
- Bluetooth[®] audio streaming
- Bluetooth[®] mobile phone portal
- Voice control - USB connection with iPod control

Interior convenience / styling:

- Dual-zone electronic climate control
- Cruise control with speed limiter
- Multi-function trip computer
- Leather-covered steering wheel
- Steering column adjustable for reach and rake
- Steering wheel mounted audio controls
- Driver's centre armrest
- Auto anti-dazzle rear-view mirror
- 60/40 split-folding rear seat
- 230-volt power outlet behind front seats
- Ambient lighting
- Flex Floor
- Alloy-effect door sill covers

COMPANY CAR INFORMATION

Please see www.vauxhall.co.uk/fleet for details.



Exterior convenience / styling:

- 18-inch silver-effect alloy wheels
- Alloy-effect protective front and rear skid plates
- Front fog lights
- Auto lighting / windscreen wipers
- Electrically adjustable/heated door mirrors
- Electrically foldable door mirrors with puddle lights
- Electrically operated front and rear windows
- Dark-tinted rear windows
- Chrome-effect side window trim

Safety / security:

- Switchable electronic stability programme
- Anti-lock braking system
- Safety Pack
- Driver drowsiness system
- Forward collision alert
- Automatic emergency braking - Lane assist
- Side blind spot alert
- Lane departure warning
- Speed sign recognition
- Deflation detection system
- Six airbags
- Remote control central locking / alarm system
- Front and rear parking distance sensors
- Emergency tyre inflation kit in lieu of spare wheel
- Keyless entry and start
- LED daytime running lights • High beam assist



GRANDLAND X SPORT NAV

5-door CUV OTR RRP CO₂ (g/km)*

GRANDLAND X SPORT NAV - ON-THE-ROAD PRICES

| Petrol | 1.2 (130PS) Turbo S/S | £24,595 | 117 |
|--------|--|---------|-----|
| | 1.2 (130PS) Turbo S/S auto | £26,095 | 120 |
| Diesel | 1.6 (120PS) Turbo D S/S BlueInjection | £25,950 | 104 |
| | 1.6 (120PS) Turbo D S/S auto BlueInjection | £27,470 | 112 |

Please note: On-the-road recommended retail prices (RRP) include VAT at 20%, number plates and delivery to Retailer of £700.00 (inc. £116.67 VAT), 12 months' Vehicle Excise Duty and new vehicle first registration fee of £55.00. Excludes fuel and insurance. S/S = Start/Stop. * = Provisional data.

| GRANDLAND X SP | PORT NAV – KEY OPTIONS | Total inc. VAT |
|-----------------------|---|----------------|
| E Looking good: | Brilliant paint | £285 |
| | Metallic paint | £565 |
| | Two-coat premium paint | £655 |
| | Tri-coat premium paint | £725 |
| | All Road Pack | £200 |
| | 18-inch alloy wheels / IntelliGrip | £200 |
| | Black roof and door mirrors | £320 |
| Easier parking: | Park and Go Pack Three | |
| | Advanced park assist / side blind spot alert / | £570 |
| | 360° panoramic camera | |
| Sitting | Ergonomic sports-style front seats | £425 |
| comfortably: | Winter Pack Two | £555 |
| | Heated front and rear seats / heated steering wheel | 2000 |
| | Fixed panoramic glass roof panel with electrically operated sunblind | £695 |
| Driving assistance: | Premium LED Adaptive Forward Lighting Pack | |
| V | LED elements light the road brighter than halogen, allowing you to | |
| | see hazards sooner and giving you more time to react. The system | £1100 |
| | uses data such as vehicle speed, steering angle and when the | |
| | indicators are used to determine the most suitable lighting. | |
| - | Automatic cruise control | £300 |
| Practicality: | Steel emergency spare wheel (in lieu of emergency tyre inflation kit) | £110 |
| | Heated windscreen | £100 |
| | Wireless charger | £160 |
| | Silver-effect roof rails | £100 |
| | Detachable tow bar | £700 |

For details of these and other options please see Features/Options pages.

GRANDLAND X SPORT NAV – FEATURES

Vauxhall OnStar:

 Automatic crash response / Wi-Fi hotspot / smartphone app / stolen vehicle assistance / vehicle diagnostics

Infotainment:

Navi 5.0 IntelliLink system

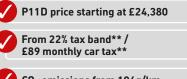
- Fully integrated European sat nav system
- Smartphone projection, Apple CarPlay[™] and Android Auto™
- -8-inch colour touchscreen
- -AM/FM/digital radio
- Bluetooth[®] audio streaming
- Bluetooth[®] mobile phone portal
- Voice control - USB connection with iPod control

Interior convenience / styling:

- Dual-zone electronic climate control
- Cruise control with speed limiter
- Multi-function trip computer
- Leather-covered steering wheel
- Steering column adjustable for reach and rake
- Steering wheel mounted audio controls
- Driver's centre armrest
- Auto anti-dazzle rear-view mirror
- 60/40 split-folding rear seat
- 230-volt power outlet behind front seats
- Ambient lighting
- Flex Floor
- Alloy-effect door sill covers

COMPANY CAR INFORMATION

Please see www.vauxhall.co.uk/fleet for details.



```
CO<sub>2</sub> emissions from 104g/km
```

Exterior convenience / styling:

- 18-inch diamond-cut alloy wheels
- Alloy-effect protective front and rear skid plates
- Front fog lights
- Auto lighting / windscreen wipers
- Electrically adjustable/heated door mirrors
- Electrically foldable door mirrors with puddle lights
- Electrically operated front and rear windows
- Dark-tinted rear windows
- Chrome-effect side window trim

Safety / security:

- Switchable electronic stability programme
- Anti-lock braking system
- Safety Pack
- Driver drowsiness system
- Forward collision alert
- Automatic emergency braking - Lane assist
- Side blind spot alert
- Lane departure warning
- Speed sign recognition
- Deflation detection system
- Six airbags
- Remote control central locking / alarm system
- Front and rear parking distance sensors
- Emergency tyre inflation kit in lieu of spare wheel
- Keyless entry and start
- LED daytime running lights

Grandland X Price/Specification Guide

- High beam assist



GRANDLAND X ELITE NAV

5-door CUV OTR RRP CO₂ (g/km)*

GRANDLAND X ELITE NAV – ON-THE-ROAD PRICES

| Petrol | 1.2 (130PS) Turbo S/S | £26,660 | 124 |
|--------|--|---------|-----|
| | 1.2 (130PS) Turbo S/S auto | £28,160 | 127 |
| Diesel | 1.6 (120PS) Turbo D S/S BlueInjection | £28,035 | 111 |
| | 1.6 (120PS) Turbo D S/S auto BlueInjection | £29,535 | 118 |

Please note: On-the-road recommended retail prices (RRP) include VAT at 20%, number plates and delivery to Retailer of £700.00 (inc. £116.67 VAT), 12 months' Vehicle Excise Duty and new vehicle first registration fee of £55.00. Excludes fuel and insurance. S/S = Start/Stop. * = Provisional data.

| GRANDLAND X EL | ITE NAV – KEY OPTIONS | Total inc. VAT |
|-----------------------|---|----------------|
| E Looking good: | Brilliant paint | £285 |
| | Metallic paint | £565 |
| | Two-coat premium paint | £655 |
| | Tri-coat premium paint | £725 |
| | All Road Pack | 650 |
| | 18-inch alloy wheels / IntelliGrip | £50 |
| | Black roof and door mirrors | £320 |
| Sitting | Winter Pack Two | c200 |
| comfortably: | Heated rear seats | £200 |
| | Fixed panoramic glass roof panel with electrically operated sunblind | £695 |
| Driving assistance | : Automatic cruise control | £300 |
| Practicality: | Steel emergency spare wheel (in lieu of emergency tyre inflation kit) | £110 |
| Practicality. | Heated windscreen | £100 |
| | Wireless charger | £160 |
| | Silver-effect roof rails | £100 |
| | Detachable tow bar | £700 |

For details of these and other options please see Features/Options pages.

GRANDLAND X ELITE NAV – FEATURES

Vauxhall OnStar:

 Automatic crash response / Wi-Fi hotspot / smartphone app / stolen vehicle assistance / vehicle diagnostics

Infotainment:

Navi 5.0 IntelliLink system

- Fully integrated European sat nav system
- Smartphone projection, Apple CarPlay[™] and Android Auto™
- -8-inch colour touchscreen
- -AM/FM/digital radio
- Bluetooth[®] audio streaming
- Bluetooth[®] mobile phone portal
- Voice control
- USB connection with iPod control


Interior convenience / styling:

- Dual-zone electronic climate control
- Ergonomic heated sports front seats
- Leather seat facings
- Cruise control with speed limiter
- Multi-function trip computer
- Leather-covered heated steering wheel
- Steering column adjustable for reach and rake
- Steering wheel mounted audio controls
- Auto anti-dazzle rear-view mirror
- Driver's centre armrest
- 60/40 split-folding rear seat
- 230-volt power outlet behind front seats
- Flex Floor
- Alloy-effect door sill covers

COMPANY CAR INFORMATION

Please see www.vauxhall.co.uk/fleet for details.

- P11D price starting at £26,445
- From 22% tax band** /





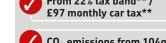
Exterior convenience / styling:

- 19-inch diamond-cut alloy wheels
- Premium LED Adaptive Forward Lighting Pack
- Alloy-effect protective front and rear skid plates
- Front fog lights
- Auto lighting / windscreen wipers
- Electrically adjustable/heated door mirrors
- Electrically foldable door mirrors with puddle light
- Electrically operated front and rear windows
- Dark-tinted rear windows
- Chrome-effect side window trim

Safety / security:

- Switchable electronic stability programme
- Anti-lock braking system
- Safety Pack
- Driver drowsiness system
- Forward collision alert
- Automatic emergency braking
- Lane assist
- Side blind spot alert
- Lane departure warning
- Speed sign recognition
- Front camera system
- Traction control / hill start assist
- Deflation detection system
- Six airbags
 - Remote control central locking / alarm system
 - Advanced park assist
 - 360° panoramic camera
 - Emergency tyre inflation kit in lieu of spare wheel
 - LED daytime running lights

CO₂ emissions from 104g/km



GRANDLAND X PRICES

| Model 5-door CUV | Price (£) | VAT (£) | Total (£) | On-the-road RRP (£) | l CO ₂ (g/km)* | Model 5-door CUV | Price (£) | VAT (£) | Total (£) | On-the-road RRP (£) | d CO ₂ (g/km)* |
|--|--------------|------------|--------------|------------------------|------------------------------|--|--------------|------------|--------------|------------------------|------------------------------|
| | | | | | | SPORT NAV VAUXHALL | | | | | |
| 1.2 (130PS) Turbo S/S | 17975.00 | 3595.00 | 21570.00 | 22485.00 | 117 | 1.2 (130PS) Turbo S/S | 19733.33 | 3946.67 | 23680.00 | 24595.00 | 117 |
| 1.2 (130PS) Turbo S/S auto | 19225.00 | 3845.00 | 23070.00 | 23985.00 | 120 | 1.2 (130PS) Turbo S/S auto | 20983.33 | 4196.67 | 25180.00 | 26095.00 | 120 |
| Diesel | | | | | | Diesel | | | | | |
| 1.6 (120PS) Turbo D S/S BlueInjection** | 19120.83 | 3824.17 | 22945.00 | 23840.00 | 104 | 1.6 (120PS) Turbo D S/S BlueInjection** | 20879.17 | 4175.83 | 25055.00 | 25950.00 | 104 |
| 1.6 (120PS) Turbo D S/S auto BlueInjection** | 20370.83 | 4074.17 | 24445.00 | 25360.00 | 112 | 1.6 (120PS) Turbo D S/S auto BlueInjection** | 22129.17 | 4425.83 | 26555.00 | 27470.00 | 112 |
| | | | | | | | | | | | |
| 1.2 (130PS) Turbo S/S | 17829.17 | 3565.83 | 21395.00 | 22310.00 | 117 | 1.2 (130PS) Turbo S/S | 21454.17 | 4290.83 | 25745.00 | 26660.00 | 124 |
| 1.2 (130PS) Turbo S/S auto | 19079.17 | 3815.83 | 22895.00 | 23810.00 | 120 | 1.2 (130PS) Turbo S/S auto | 22704.17 | 4540.83 | 27245.00 | 28160.00 | 127 |
| Diesel | | | | | | Diesel | | | | | |
| 1.6 (120PS) Turbo D S/S BlueInjection** | 18975.00 | 3795.00 | 22770.00 | 23665.00 | 104 | 1.6 (120PS) Turbo D S/S BlueInjection** | 22600.00 | 4520.00 | 27120.00 | 28035.00 | 111 |
| 1.6 (120PS) Turbo D S/S auto BlueInjection** | 20225.00 | 4045.00 | 24270.00 | 25185.00 | 112 | 1.6 (120PS) Turbo D S/S auto BlueInjection** | 23850.00 | 4770.00 | 28620.00 | 29535.00 | 118 |

Please note: On-the-road recommended retail prices (RRP) include number plates and delivery to retailer of £700.00 (inc. £116.67 VAT), 12 months' Vehicle Excise Duty and new vehicle first registration fee of £55.00. Excludes fuel and insurance.

S/S = Start/Stop.

* = Provisional data.

** = Please note: Vehicles with BlueInjection technology will need regular AdBlue[®] top-ups also between servicing requirements. An indicator integrated into the on-board computer will warn you when you need to top up. More information under www.vauxhall.co.uk/blueinjection. In accordance with regulations R (EC) No. 715/2007 and R (EC) No. 692/2008 (in the versions respectively applicable).

SAFETY

Driver / passenger airbags

- Driver's and front passenger's airbags Front seat side-impact airbags
- Full-size curtain airbags for driver, front seat passenger and outer rear seat passengers

Seating

- Height-adjustable front seat head restraints Height-adjustable rear seat head restraints
- Anti-submarining ramps in front seats

Seatbelts

• Inertia-reel lap and diagonal seatbelts for all seats • Dual seatbelt pretensioners on front seats – These keep the pelvis better coupled to the vehicle in an impact; the pelvis and therefore the legs are allowed less forward movement, reducing the risk of hard knee contact with the facia • Pretensioners on outer rear seatbelt retractors • Load limiters on outer rear seatbelt retractors • Smart seatbelt reminder for front and rear seats – Warning lights and audible warning

Child safety

Deactivation switch for front passenger's front and side-impact airbags – *Permits the safe use of* a child seat in the front passenger seat • i-Size compatible child seat mountings located on front passenger's seat and outer rear seats (does not include child seat). Rear seat mountings incorporate top tether anchor points – *Allows i-Size child safety seats to be securely fixed into the car. The mounting system reduces forward movement in an accident and makes the child seat easier to install
 Child-proof locks on rear doors*

Driver / passenger safety

Energy-absorbing steering column
 Side-impact protection beams
 Reinforced passenger safety cell
 Deformation zones front and rear

Pedestrian safety

- Collapsible windscreen wiper system Designed to reduce pedestrian head injuries
- Upper and lower bumper design Reduces upper and lower leg injuries

Braking and stability

- Switchable Electronic Stability Programme (ESP) Anti-lock Braking System (ABS) Corner stability control Traction control Hill start assist Engine drag torque control *Improves directional stability by preventing the driven wheels from locking on slippery surfaces under the influence of engine braking*
- Hydraulic brake assist
 Electronic brakeforce distribution

Tyre pressure

Deflation detection system

| DRIVER ASSISTANCE | ŞE | Tech Ling | Sport. | Elife Nau | Price (£) exc. VAT | Total (£) inc. VAT |
|--|----|-----------|--------|-----------|-----------------------|-----------------------|
| Electric parking brake • Centre console switch in lieu of handbrake lever | • | • | • | • | | |
| • Speed-sensitive electric power-assisted steering | • | • | • | • | | |
| Cruise control with speed limiter and intelligent speed adaptation The cruise control feature enables you to maintain a constant speed – making it ideal for economical motorway driving. The speed limiter function can be set to ensure that you do not exceed the speed limit and can be easily overridden if required. Working in conjunction with speed sign recognition, when a new speed limit is detected a message appears in the driver information display. You can then set the cruise control to the new speed limit with a simple press on a steering wheel button. • Steering wheel mounted controls | • | • | • | • | | |
| Automatic cruise control with speed limiter, intelligent speed adaptation and stop/go function (only available on 1.6 Turbo D automatic models) | 0 | 0 | 0 | 0 | 250.00 | 300.00 |
| Speed sign recognition Detects and then displays speed limits, reducing uncertainty and the risk of speeding. Recognises different speed signs, including temporary speed restrictions Displays reminder in the instrument cluster On Nav models, where the front camera system is unable to detect any speed signs the speed limit stored in the navigation database will be displayed Always know the speed limit | • | • | • | • | | |
| Lane departure warning If the driver has not actively steered or signalled, the lane departure warning system warns when the car moves outside of lane markings at speeds above 37mph. • Warning light in instrument cluster • Audible warning • Facia on/off switch Keeps you in lane | • | | | | | |
| Side blind spot alert Side blind spot alert helps prevent potential collisions with other vehicles 'hidden' in the vehicle's side blind spots. If a vehicle enters one of the blind spots a warning light illuminates in the relevant door mirror. Ultrasonic side sensors with three-metre range • Warning light in door mirrors Operates at speeds between 7mph and 86mph (where permitted) Warns of vehicles in your blind spot | | • | • | • | | |

• = Standard equipment. O = Optional at extra cost. 🔲 = Available as part of an extra-cost option pack.

| DRIVER ASSISTANCE | 35 | Tech Line | Sport | Elife Nau | Price (£) exc. VAT | Total (£) inc. VAT |
|---|----|-----------|-------|-----------|---------------------------|---------------------------|
| Safety Pack | | | | | | |
| The front camera and radar systems combine to enhance the driver assistance and safety features. Driver drowsiness system: | | | | | | |
| The system monitors driving time and driving behaviour to help prevent accidents caused by tiredness. | | | | | | |
| Forward collision alert with automatic emergency braking and pedestrian detection: The system operates automatically from 3mph and gives an audible warning as well as a visual warning when approaching another vehicle too quickly. If no avoiding action is taken by the driver, at speeds below 19mph the system automatically slows the vehicle to a full stop with emergency braking of 0.9g. At speeds from 19mph to 87mph it brakes automatically to reduce speed by a maximum of 31mph – to reduce speed even further the driver must brake him/herself. The operational speed range of the system depends on the detected obstacle (mobile target: from 3 to 87mph; fixed target: from 3 to 50mph; pedestrian: from 3 to 37mph). Vauxhall driver assistance systems are intended to support the driver within the system-imminent limitations. The driver remains responsible for the driving task. | | • | • | • | | |
| Lane departure warning with lane assist: When lane departure warning identifies an imminent lane departure without driver input, lane assist applies gentle steering corrections to keep the vehicle within its lane. The system operates from 40mph. | | | | | | |
| All Road Pack For those drivers who regularly take their vehicle off road, this pack helps the driver cope with whatever conditions they encounter. IntelliGrip: A choice of five selectable modes to suit the driving conditions: ESP on, ESP off, snow, mud, sand | 0 | 0 | 0 | 0 | 416.67 166.67 41.67 | 500.00 200.00 50.00 |
| 18-inch five-spoke alloy wheels with 225/55 R 18 mud and snow tyres Parking sensors Rear parking distance sensors • Audible warning | • | | | 0 | 41.07 | 50.00 |
| Park and Go Pack One An audible warning alerts you to obstacles in front of and behind you. A series of beeps are sounded as you approach the obstacle, increasing in frequency as the distance closes. • Front and rear parking distance sensors • Audible warning • Electrically foldable door mirrors with puddle light Easier parking | 0 | • | • | | 229.17 | 275.00 |

• = Standard equipment. O = Optional at extra cost.

| DRIVER ASSISTANCE | SE | Tech Line | Sport | Elije Nav | Price (£) exc. VAT | Total (£) inc. VAT |
|---|----|-----------|-------|-----------|-----------------------|-----------------------|
| Park and Go Pack Three Intelligent ultrasonic sensors form part of the solution for today's crowded roads and car parks – delivering exceptional assistance both when parking and protecting you on the open road. | | | | | | |
| Advanced park assist: Advanced park assist: Advanced park assist not only detects suitable parking spaces but also expertly steers into them for you. All you have to do is to drive forward or reverse and brake. The system works with both parallel and bay parking. Front and rear parking distance sensors Ultrasonic side sensors identify suitable parking spaces at speeds up to 12mph Fully automated steering Detailed forward/reverse instructions are shown in the instrument cluster Finds suitable parking spaces Auto steers into the parking space for you | 0 | | | | 1066.67 | 1280.00 |
| Side blind spot alert (standard on Tech Line Nav, Sport Nav and Elite Nav models): Side blind spot alert helps prevent potential collisions with other vehicles 'hidden' in the vehicle's side blind spots. If a vehicle enters one of the blind spots a warning light illuminates in the relevant door mirror. Ultrasonic side sensors with three-metre range • Warning light in door mirrors • Operates at speeds between 7mph and 86mph (where permitted) Warns of vehicles in your blind spot | | 0 | 0 | • | 475.00 | 570.00 |
| 360° panoramic camera: The camera gives a clear view of the area all around your car and helps place the car perfectly, without needing to strain your neck. The 360° panoramic view detects traffic coming from the side, helping you reverse out of perpendicular parking spaces more safely Overhead view allows you to see clearly how close you are to obstacles in front of and behind you Activated when reverse gear selected, or when switched on manually Camera view appears in infotainment screen View switches automatically between front and rear based upon direction of travel Rear bumper and grid lines shown as reference points | | | | | | |
| See what's around you on the central screen Navi 5.0 IntelliLink system (standard on Nav models) Electrically foldable door mirrors with puddle light (standard on Nav models) | | | | | | |

• = Standard equipment. O = Optional at extra cost.

| SECURITY | že | Tech Lin | Spon. | Ellie Nau | Price (£) exc. VAT | Total (inc. VA |
|--|----|----------|-------|-----------|-----------------------|--------------------|
| Standard security features | | | | | | |
| Remote control security alarm system (operates in conjunction with central locking) Electronically protected audio equipment Engine deadlock immobiliser Visible Vehicle Identification Number (VIN) Locking wheel nuts Luggage compartment cover | • | • | | | | |
| Remote control central locking • Operates on doors, tailgate and fuel filler flap • Deadlocking • Driver's internal central locking activation switch | • | • | • | • | | |
| Two folding keys, each with integral remote control function | • | | | | | |
| Keyless entry / engine start/stop • Two PEPS keys • Engine start/stop button | | • | • | • | | |

DRIVER INFORMATION

| Instrumentation Speedometer • Rev counter • Fuel gauge with low fuel level warning light • Water temperature gauge with warning light Shift-up indication light (manual models only) – Indicates when to change gear for optimum fuel economy. | • | • | • | • |
|--|---|---|---|---|
| Driver information display (centrally located in instrument cluster) Displays trip computer data Total mileage Service-due indicator Deflation detection system 3.5-inch colour information display | • | • | • | • |
| Multi-function trip computer (displayed on driver information display) Trip mileage Vehicle range based on remaining fuel Average speed Average fuel economy Instantaneous fuel economy | • | • | • | • |
| Central facia display (format dependent on infotainment unit) Audio information Digital clock with automatic RDS time adjustment Outside air temperature with ice warning function Additional features dependent on infotainment unit (see infotainment for details) | • | • | • | • |

• = Standard equipment.

| INTERIOR STYLING | SE | Tech Lin | Spor | Eliten | New | Price (£) exc. VAT | Total (£) inc. VAT |
|--|----|----------|------|--------|-----|-----------------------|-----------------------|
| SE interior décor Steering wheel: • Three-spoke design • Leather-covered • Satin chrome-effect bezel Facia and door trim: • Frosted silver facia and door panel inserts • Black door panels with black Modene cloth inserts • Chrome-effect interior door handles | • | | | | | | |
| Tech Line Nav interior décor Steering wheel: • Three-spoke design • Leather-covered • Satin chrome-effect bezel Facia and door trim: • Toba grey facia and door panel inserts (with black trim) • Sanora gold facia and door panel inserts (with medium atmosphere trim) • Black door panels with black Morrocana inserts (with black trim) • Black door panels with medium atmosphere Morrocana inserts (with medium atmosphere trim) • Black door panels with covers: • Alloy-effect | | • | | | | | |
| Sport Nav interior décor Steering wheel: • Three-spoke design • Leather-covered • Satin chrome-effect bezel Facia and door trim: • Toba grey facia and door panel inserts (with black trim) • Sanora gold facia and door panel inserts (with medium atmosphere trim) • Black door panels with black Morrocana inserts (with black trim) • Black door panels with medium atmosphere Morrocana inserts (with medium atmosphere trim) • Chrome-effect interior door handles Front door sill covers: • Alloy-effect | | | • | | | | |
| Elite Nav interior décor Steering wheel: • Three-spoke design • Leather-covered • Satin chrome-effect bezel Facia and door trim: • Toba grey facia and door panel inserts • Black door panels with black Morrocana inserts • Chrome-effect interior door handles Front door sill covers: • Alloy-effect | | | | • | | | |

/


7

7

• = Standard equipment.

| AUDIO, COMMUNICATION AND NAVIGATION | ž | Tech Ling | Sport | Elife Net | Price (£) exc. VAT | Total (£) inc. VAT |
|---|---|-----------|-------|-----------|-----------------------|-----------------------|
| R4.0 IntelliLink touchscreen infotainment system For use with media players, USB memory sticks, mobile phones and smartphone apps | | | | | | |
| Onboard features: • 7-inch colour touchscreen • Digital radio/AM/FM stereo radio • RDS with Traffic Programme | - | | | | | |
| Media connections: • USB connection with iPod control and smartphone projection • Bluetooth® A2DP audio streaming (Advanced Audio Distribution Profile) | | | | | | |
| Mobile phone portal: Bluetooth[®] connectivity • Handsfree calls via steering wheel controls • Vehicle microphone Phone book access - Contacts/last calls/missed calls etc. are mirrored on IntelliLink's display and are easily navigated using the touchscreen (features dependent on mobile phone). | • | | | | | |
| Smartphone interface: ● Apple CarPlay™ ● Android Auto™ | - | | | | | |
| Aerial: • Rod antenna | - | | | | | |
| Navi 5.0 IntelliLink touchscreen navigation and infotainment system For use with media players, USB memory sticks, mobile phones and smartphone apps | | | | | | |
| Onboard features: • 8-inch colour touchscreen • Digital radio/AM/FM stereo radio • RDS with Traffic Programme • Embedded voice control | - | | | | | |
| Navigation features: • Satellite navigation system • 3D street level mapping • European coverage | | | | | | |
| Media connections: 2 USB connections, front with iPod control and smartphone projection functions Bluetooth[®] A2DP audio streaming (Advanced Audio Distribution Profile) | 0 | • | • | • | 591.67 | 710.00 |
| Mobile phone portal: Bluetooth[®] connectivity Handsfree calls via steering wheel controls Vehicle microphone Phone book access – Contacts/last calls/missed calls etc. are mirrored on IntelliLink's display and are easily navigated using the touchscreen (features dependent on mobile phone). | | | | | | |
| <i>Smartphone interface:</i> ● Apple CarPlay™ ● Android Auto™ | | | | | | |
| Aerial: • Shark fin | - | | | | | |
| Denon premium sound system | | | | | | |
| Only available with Navi 5.0. Not available with optional emergency spare wheel | - | 0 | 0 | 0 | 445.83 | 535.00 |
| Eight speakers • Subwoofer • Separate amplifier for subwoofer Six speakers (four front, two rear) | • | | | | | |
| Six speakers (four front, two rear) Steering wheel mounted audio controls | | • | | | | |
| | 0 | 0 | 0 | | 133.33 | 160.00 |
| Wireless charger for mobile devices | | 0 | 0 | | 133.33 | 160. |

• = Standard equipment. O = Optional at extra cost.



= Standard equipment.

| SEATING AND COMFORT | Sr. | Tech Ling | Sport. | Elife Nou | Price (£) exc. VAT | Total (£) inc. VAT |
|---|-----|-----------|--------|-----------|-----------------------|-----------------------|
| Reach and rake adjustable steering | | | | | | |
| Comfort front seats Driver's seat (eight-way adjustable): • Height • Reach • Backrest • Head restraint Front passenger's seat (six-way adjustable): • Reach • Backrest • Head restraint | • | | | | | |
| <i>Seat trim:</i> • Berson black fabric seat trim inserts • Modene black fabric side bolsters | • | | | | | |
| Comfort front seats Driver's and front passenger's seats (eight-way adjustable): • Height • Reach • Backrest • Head restraint | | • | • | | | |
| Seat trim: • Harlekin black fabric seat trim inserts • Modene two-tone fabric inner side bolsters • Black Morrocana outer side bolsters | | • | • | | | |
| Ergonomic sports-style front seats (AGR-approved [†]) Driver's and front passenger's seat (16-way adjustable): • Height • Reach • Tilt (electrical) • Backrest • Seat cushion extension • Lumbar adjustment (four-way electrical) • Head restraint | 0 | | | | 437.50 | 525.00 |
| Seat trim: • Harlekin black fabric seat trim inserts • Black Morrocana side bolsters | | 0 | 0 | | 354.17 | 425.00 |
| Harlekin medium atmosphere fabric seat trim inserts (not available on SE models) Modene two-tone fabric inner side bolsters | | | | | 554.17 | 423.00 |
| Ergonomic sports-style front seats (AGR-approved [†]) and power driver's seat Driver's seat (16-way adjustable): • Height (electrical) • Reach (electrical) • Tilt (electrical) • Backrest (electrical) • Seat cushion extension • Lumbar adjustment (four-way electrical) • Head restraint • Active ventilation Front passenger's seat (16-way adjustable): • Height • Reach • Tilt (electrical) • Backrest • Seat cushion extension • Lumbar adjustment (four-way electrical) • Head restraint • Active ventilation | | | | • | | |
| Seat trim: Black Siena perforated leather seat trim inserts • Black Siena leather side bolsters | - | | | | | |
| Rear seating Three-person layout • 60/40 split-folding rear seat • Height-adjustable and removable head restraints i-Size compatible child seat mountings incorporating top tether anchor points located on outer rear seats (does not include child seat) -Allows i-Size child safety seats to be securely fixed into the car. The mounting system reduces forward movement in an accident and makes the child seat easier to install. | • | • | • | • | | |
| Centre rear seat head restraint | | | | | | |

• = Standard equipment. O = Optional at extra cost.

t = AGR (The Campaign for Healthier Backs) is an independent centre of excellence for ergonomics, based in Germany.

| HEATING AND VENTILATION | / | SE | Tech Ling | Sport | Ellie Nau | / Price (£) exc. VAT | Total (£) inc. VAT |
|--|---|----|-----------|-------|-----------|----------------------------|-----------------------|
| Electronic climate control including air conditioning Dual-zone control – Allowing different temperature settings for driver and front passenger Advanced predictive logic control system using a sun sensor Charcoal filter – Removes dust, airborne particles, pollen and unpleasant odours Automatic air direction and fan speed with manual override • Illuminated controls | | • | • | • | • | | |
| Additional features Four adjustable facia vents Windscreen demist vents Side window demist vents Rear passenger compartment heating ducts Heated rear screen with timed cut-off | | • | • | • | • | | |
| Winter Pack One • Heated front seats • Heated leather-covered steering wheel Warm welcome | | С | 0 | 0 | • | 295.83 | 355.00 |
| Winter Pack Two • Heated front seats (standard on Elite Nav) • Heated outer rear seats • Heated leather-covered steering wheel (standard on Elite Nav) | | | 0 | 0 | | 462.50 | 555.00 |
| Warm welcome | / | | | | 0 | 166.67 | 200.00 |

| Convenience features Front 12-volt electrical accessory socket 12-volt electrical accessory socket in luggage compartment Front and rear passenger assist handles | • | • | • | • |
|---|---|---|---|---|
| 230-volt power outlet behind front seats | | | | |
| Driver's and front passenger's sunvisors with vanity mirrors | | | | |
| Driver's and front passenger's sunvisors with illuminated vanity mirrors | | | | |
| Automatically dimming anti-dazzle rear-view mirror | | | | |
| Driver's centre armrest | | | | |
| Versatility Pack 60/40 split-folding rear seat back Centre rear seat armrest with ski pass-through Illuminated luggage area Flex Floor with under-floor divider | 0 | • | • | • |

INTERIOR LIGHTING

| Standard lighting • Courtesy lighting operated by door switches | • | • | • | • |
|--|---|---|---|---|
| Premium lighting Ambient centre console downlighter Ambient lighting in front doors Rear reading lights | | • | • | • |

• = Standard equipment. O = Optional at extra cost.

| INTERIOR STORAGE | SE | Tech Ling | Sport | Ellie Nou | Price (£) exc. VAT | Total (£) inc. VAT |
|--|----|-----------|-------|-----------|-----------------------|-----------------------|
| Interior storage • Ventilated glovebox with lid • Front door pockets with 2.6-litre capacity • Two drinks holders in centre console (one if optional All Road Pack is specified) • Rear door pockets with 1.8-litre capacity | • | • | • | • | | |
| Covered storage compartment in centre console and in driver's armrest | | | | • | | |
| • Storage pocket on front seat backs – On SE models, fitted in conjunction with ergonomic sports front seats. Not available separately. | 0 | | | | | |
| Luggage area • Luggage compartment cover • Fully carpeted luggage area | • | • | • | • | | |
| Illuminated luggage area – On SE models, fitted in conjunction with Versatility Pack. Not available separately. | | | | • | | |
| • Flex Floor with under-floor divider – On SE models, fitted in conjunction with Versatility Pack. Not available separately. | | | | | | |
| MECHANICAL | | | | _ | | |
| Front-wheel drive | | | | • | | |
| Six-speed manual gearbox | | | | • | | |
| Six-speed automatic transmission | | | | | | |
| EXTERIOR LIGHTING | | | I | , | | |
| Standard lighting features LED daytime running lights Automatic lighting control Lights-on audible warning LED tail lights High-level centre rear brake light Rear fog light Reversing light Hazard warning lights Door-to-door illumination Welcome lighting | • | • | • | • | | |
| Front fog lights | | | | | | |
| Halogen headlights with manual beam levelling and high beam assist | | | | | | |
| Premium LED Adaptive Forward Lighting Pack LED elements light the road brighter than halogen, allowing you to see hazards sooner and giving you more time to react. The system uses data such as vehicle speed, steering angle and when the indicators are used to determine the most suitable lighting. Urban light – With street lighting and speeds up to 34mph, the system automatically enhances the dipped beam function. At speeds below 18mph the projector units swivel 8° outwards for improved visibility. Motorway light – At higher speeds, and with a low level of steering inputs, the light range is increased. Country light – At speeds between 34mph and 71mph the lighting is increased ahead and to the sides of the road. Static cornering light – At lower speeds, when you indicate and turn the steering above a certain angle, corners and bends are illuminated to match steering inputs. Dynamic curve light – The projector units swivel in the direction of travel based on steering angle and vehicle speed. Adverse weather light – The projector units swivel outwards to increase illumination of the side of the road and road signs, and to reduce the dazzling of oncoming traffic. Intelligent main beam control – Powerful down-the-road illumination on top of the LED low beam. Automatically switches between low beam and full beam based on traffic conditions. Automatic headlight levelling | 0 | 0 | 0 | • | 916.67 | 1100.00 |

• = Standard equipment. O = Optional at extra cost. 🗆 = Available as part of an extra-cost option pack. 🔺 = See price page for details.

6 Grandland X Price/Specification Guide

| EXTERIOR CONVENIENCE | SE | Tech Lin | Sport | TT Nau Elite Nau | Price (£) exc. VAT | Total (£) inc. VAT |
|--|----|----------|-------|---------------------|-----------------------|-----------------------|
| Windscreen wipers • Two-speed windscreen wipers with variable intermittent wipe • Intermittent rear window wash/wipe • Rain-sensitive windscreen wipers | • | • | • | • | | |
| Door mirrors Twin electrically adjustable/heated door mirrors (wide-angle on driver's side) with automatic timed cut-off – Mirrors automatically tilt downwards when reverse gear is selected to improve visibility of the back of the car. | • | • | • | • | | |
| Manually foldable door mirrors | • | | | | | |
| • Electrically foldable door mirrors with puddle light – Fitted as part of Park and Go Packs. Not available separately. | | | | | | |
| Windows Electrically operated front and rear windows with safety autoreverse and one-touch facility Heated rear window | • | • | • | • | | |
| Heated windscreen | 0 | 0 | 0 | 0 | 83.33 | 100.00 |
| Fixed panoramic glass roof panel with electrically operated sunblind (not available in conjunction with silver-effect roof rails) | 0 | 0 | 0 | 0 | 579.17 | 695.00 |
| Sight and Light Pack Automatic lighting control High beam assist Rain-sensitive windscreen wipers Automatically dimming anti-dazzle rear-view mirror | • | • | • | • | | |
| Power tailgate | | | | | | |
| Roof rails, silver-effect (not available in conjunction with fixed panoramic sunroof) | 0 | 0 | 0 | 0 | 83.33 | 100.00 |
| Detachable tow bar | 0 | 0 | 0 | 0 | 583.33 | 700.00 |

EXTERIOR STYLING

| Body styling | | | | | | |
|--|---|---|---|---|--------|--------|
| Side-protection mouldings Chrome-effect front grille bar Body-colour door mirrors Rear spoiler | • | | | | | |
| Alloy-effect protective front and rear skid plates | | | | | | |
| Body-colour door handles | • | | | | - | |
| Body-colour door handles with chrome-effect insert | | | | | | |
| Chrome-effect side window upper trim | | | | | - | |
| • Gloss black B-pillars | | | | | | |
| Black roof and door mirrors (not available with Diamond Black or Amethyst Purple exterior colours) | | 0 | 0 | 0 | 266.67 | 320.00 |
| Windows | | | | | | |
| Sound-absorbing windscreen Tinted windows | • | | | | | |
| Dark-tinted rear windows | | | | | | |

• = Standard equipment. O = Optional at extra cost. 🔲 = Available as part of an extra-cost option pack.

| EXTERIOR COL | EXTERIOR COLOURS | | SE | Tech Lin | Sport. | Elife Nau | Price (£) exc. VAT | Total (£) inc. VAT |
|--------------|--|---|----|----------|--------|-----------|-----------------------|-----------------------|
| | Jasper Grey • Solid paint | | • | • | • | • | | |
| | White JadeBrilliant paint | | 0 | 0 | 0 | 0 | 237.50 | 285.00 |
| | Quartz Grey • Two-coat metallic paint | • Two-coat metallic paint | | | | | | |
| 1 | Dark Ruby Red Two-coat metallic paint | Topaz Blue • Two-coat metallic paint | 0 | 0 | 0 | 0 | 470.83 | 565.00 |
| | Diamond Black Two-coat metallic paint Not available with black roof and door mirrors | | | | | | | |
| | Golden Sunstone • Two-coat premium paint • Not available with medium atmosphere interior | Amethyst Purple Two-coat premium paint Not available with black roof and door mirrors | 0 | 0 | 0 | 0 | 545.83 | 655.00 |
| | Pearl White • Tri-coat premium paint | | 0 | 0 | 0 | 0 | 604.17 | 725.00 |

• = Standard equipment. O = Optional at extra cost.

The colours reproduced may vary slightly from the actual paint colour. As a result they should be used as a guide only. Your Vauxhall Retailer has a comprehensive display of our paint samples.

| WHEELS AND TYRES | ž | Tech Ling | Sport. | Elife Nav | Price (£) exc. VAT | Total (£) inc. VAT |
|--|---|-----------|--------|-----------|-----------------------|-----------------------|
| 18-inch steel emergency spare wheel (in lieu of emergency tyre inflation kit). Not available with optional premium sound system | 0 | 0 | 0 | 0 | 91.67 | 110.00 |
| 17-inch silver-effect five twin-spoke alloy wheels 215/65 R 17 ultra-low rolling resistance tyres Emergency tyre inflation kit (in lieu of spare wheel) | • | | | | | |
| 18-inch silver-effect multi-spoke alloy wheels 225/55 R 18 ultra-low rolling resistance tyres Emergency tyre inflation kit (in lieu of spare wheel) | | • | | | | |
| 18-inch diamond-cut Technical Grey five-spoke alloy wheels 225/55 R 18 ultra-low rolling resistance tyres Emergency tyre inflation kit (in lieu of spare wheel) | | | • | | | |
| 18-inch five-spoke alloy wheels 225/55 R 18 mud and snow tyres Emergency tyre inflation kit (in lieu of spare wheel) Fitted as part of All Road Pack. Not available separately CO₂ emissions and fuel consumption will increase on SE, Tech Line Nav and Sport Nav models | | | | | | |
| 19-inch diamond-cut five twin-spoke alloy wheels 235/50 R 19 tyres Emergency tyre inflation kit (in lieu of spare wheel) | | | | • | | |

• = Standard equipment. O = Optional at extra cost. \Box = Available as part of an extra-cost option pack.

GRANDLAND X SPECIFICATIONS

ENGINES

| | 1.2 (130PS) Turbo | 1.6 (120PS) Turbo D |
|-----------------------|---|---|
| Fuel type | Petrol | Diesel |
| Capacity | 1199cc | 1560cc |
| Maximum power | 130PS (96kW) @ 5500rpm | 120PS (88kW) @ 3750rpm |
| Maximum torque | 230Nm (169 lb.ft.) @ 1750rpm | 300Nm (221 lb.ft.) @ 1750rpm |
| Configuration | 3 cylinders, 4 valves per cylinder, double overhead camshafts | 4 cylinders, 4 valves per cylinder, double overhead camshafts |
| Fuel/induction system | Turbocharger. Variable Valve Timing. Common rail direct injection | Turbocharger with intercooler. Common rail direct injection |
| Emission compliance | Euro 6.1 | Euro 6.1 with Diesel Particulate Filter |
| Service interval | 16,000 miles or 1 year (whichever occurs sooner) | 16,000 miles or 1 year (whichever occurs sooner) |

PERFORMANCE, FUEL ECONOMY AND EMISSIONS*

| | Wheel | | rmance Irer's figures) Acceleration | m | Fuel economy pg (litres/100km Extra- |)# | C0 ₂ | Vehicle E | xcise Duty** | Benefit in kind company car taxation rates |
|---|------------------|----------------|---|------------------|--|--------------------|--------------------|--------------------|------------------|--|
| | size (inches) | speed (mph) | 0-62mph (sec) | Urban driving | urban driving | Combined figure | emissions g/km# | First year rate | Standard rate | – 2017/18 tax year |
| Petrol models | | | | | | | | | | |
| 1.2 (130PS) Turbo Start/Stop | 17/18† | 117 | 11.1 | 47.1 (6.0) | 62.8 (4.5) | 55.4 (5.1) | 117 | £160 | £140 | 22% |
| 1.2 (130PS) Turbo Start/Stop | 18††/19 | 117 | 11.1 | 44.1 (6.4) | 57.6 (4.9) | 52.3 (5.4) | 124 | £160 | £140 | 23% |
| 1.2 (130PS) Turbo Start/Stop automatic | 17/18† | 117 | 10.9 | 44.8 (6.3) | 60.1 (4.7) | 54.3 (5.2) | 120 | £160 | £140 | 23% |
| 1.2 (130PS) Turbo Start/Stop automatic | 18++/19 | 117 | 10.9 | 44.1 (6.4) | 57.6 (4.9) | 51.4 (5.5) | 127 | £160 | £140 | 24% |
| Diesel models | | | | | | | | | | |
| 1.6 (120PS) Turbo D Start/Stop BlueInjection [‡] | 17/18† | 117 | 11.8 | 60.1 (4.7) | 80.7 (3.5) | 70.6 (4.0) | 104 | £140 | £140 | 22% |
| 1.6 (120PS) Turbo D Start/Stop BlueInjection [‡] | 18++/19 | 117 | 11.8 | 57.6 (4.9) | 72.4 (3.9) | 65.7 (4.3) | 111 | £160 | £140 | 24% |
| 1.6 (120PS) Turbo D Start/Stop automatic BlueInjection [‡] | 17/18† | 115 | 12.2 | 57.6 (4.9) | 70.6 (4.0) | 65.7 (4.3) | 112 | £160 | £140 | 24% |
| 1.6 (120PS) Turbo D Start/Stop automatic BlueInjection [‡] | 18++/19 | 115 | 12.2 | 55.4 (5.1) | 67.3 (4.2) | 61.4 (4.6) | 118 | £160 | £140 | 25% |

* = Provisional data. ** = Correct at time of publication. \ddagger = Please note: Vehicles with Bluelnjection technology will need regular AdBlue® top-ups also between servicing requirements. An indicator integrated into the on-board computer will warn you when you need to top up. More information under vauxhall.co.uk/blueinjection. In accordance with regulations R (EC) No. 715/2007 and R (EC) No. 692/2008 (in the versions respectively applicable). \dagger = Excluding models with All Road Pack. \dagger = All Road Pack models only.

=Fuel consumption information is official government environmental data, tested in accordance with the relevant EU directive. Official EU-regulated test data is provided for comparison purposes and actual performance will depend on driving style, road conditions and other non-technical factors.

GRANDLAND X SPECIFICATIONS

START/STOP TECHNOLOGY

Grandland X's Start/Stop system, fitted as standard to all models, offers real benefits by improving fuel economy and reducing CO_2 emissions, particularly in town. It does this by automatically stopping the engine when you come to a standstill, and then restarting as you prepare to move off.

Before automatically stopping the engine a number of system checks are carried out to ensure that it is both safe and practical to do so. To ensure safety, the driver must depress the clutch pedal, shift in to neutral, and then release the clutch pedal. System checks carried out before Auto Stop activates include:

- Start/Stop system is not manually deactivated via the facia button
- Sufficient brake vacuum is available to prevent the car rolling down an incline
- Battery is in good condition and charged
- Outside air temperature and engine temperature are above specified minima
- Electronic climate control (where fitted) is not in maximum heating or maximum cooling mode
- Self-cleaning function of the diesel particulate filter is not active

If all of these conditions are satisfied then the vehicle will Auto Stop.

When you are ready to pull away from standstill, Auto Restart is activated by depressing the clutch pedal.

Whilst at a standstill the vehicle is continually monitored. If necessary, the engine will automatically be restarted. Conditions that would initiate an Auto Restart include:

- Low battery level
- Brake vacuum below specified minimum
- Start/Stop system is manually deactivated
- Stationary for 5.5 minutes

FUEL TANK CAPACITY

53 litres (11.6 gallons)

ADBLUE TANK CAPACITY

• tba litres (tba gallons)

TRANSMISSIONS

Six-speed manual gearbox:

Standard on all models.

Six-speed automatic transmission with Active Select function:

Available at extra cost on all models. Electronically controlled with adaptive driving function and fuelsaving eco mode. Fluid drive with torque converter, lock-up clutch and Active Select.

STEERING

• Speed-sensitive electric power-assisted steering

SUSPENSION

Front: Independent. Decoupled MacPherson struts with gas-pressure dampers and coil springs. Anti-roll bar.

Rear: Compound crank with coil springs and gaspressure dampers.

BRAKING AND STABILITY

- Switchable Electronic Stability Programme (ESP)
- Anti-lock Braking System (ABS)
- Corner stability control
- Traction control
- Hill start assist
- Hydraulic brake assist
- Electronic brakeforce distribution **All models**

Front ventilated discs: 304mm diameter Rear discs: 268mm diameter

EXTERIOR DIMENSIONS millimetres (inches)

| 4477 (176.3) |
|--------------|
| 44//(1/6.3) |
| 2675 (105.3) |
| 933 (36.7) |
| 866 (34.1) |
| 1856 (73.1) |
| 1811 (71.3) |
| 1630 (64.2) |
| |

LOADSPACE DIMENSIONS millimetres (inches)

| 892 (35.1) |
|-------------|
| 1679 (66.1) |
| 1053 (41.5) |
| 930 (36.6) |
| |

LOADSPACE CAPACITIES* litres (cu.ft.)

| Rear seats up (under luggage compartment cover) | 514 (18.1) |
|---|-------------|
| Rear seats folded (to roof) | 1652 (58.3) |

* = Measured using the ECIE method.

WEIGHTS AND TOWING DATA kg

| | Gross vehicle weight | Max. towing weights Trailer with brakes (without brakes) |
|-------------------------------------|----------------------|---|
| 1.2 (130PS) Turbo Start/Stop | 1930 | 1350 (670) |
| 1.2 (130PS) Turbo Start/Stop auto | 1960 | 1100 (680) |
| 1.6 (120PS) Turbo D Start/Stop | 2000 | 1400 (690) |
| 1.6 (120PS) Turbo D Start/Stop auto | 2020 | 1200 (710) |

Gross vehicle weight is the total permissible weight of the vehicle including passengers and their luggage. The maximum roof rack loading should not exceed 85kg. The maximum towing weights are based on the ability of the car, with two occupants of 75kg each, to restart on a 12% gradient, which is approximately 1 in 8.3, at sea level. At altitudes above 1500 metres, the engine output may drop with a corresponding reduction in towing capability. Any extra weight, such as luggage or additional passengers, should be deducted from the maximum towing weight. With a trailer fully loaded, maximum noseweight should not exceed 70kg. Always fit Vauxhall towing attachments and accessories available from your Vauxhall Retailer. They are designed specifically for Vauxhall models and carry a 12-month guarantee.

GRANDLAND X COMPANY CAR DRIVER/FLEET INFORMATION

DESIGN AND TECH LINE NAV HIGH SPEC. LOW P11D

Specifically developed for businesses and company car drivers alike, our Design and Tech Line Nav models are seriously fit for Fleet.

Design models all feature very low P11D values, generous standard specification with a choice of high tech ecoTEC engines for great fuel economy and low emissions including the 'whisper diesel' 1.6CDTi (from 88g/km and 85.6mpg combined).

For even more standard specification, step up to our Tech Line Nav range again you are guaranteed low P11D values, plus great standard kit including Sat Nav, Bluetooth®, USB connection and digital radio.

With Design and Tech Line Nav you can take for granted low Whole Life Costs and low company car driver taxation.

FREE 3 DAY TEST DRIVE

COMPANY CAR DRIVER FREE 3 DAY TEST DRIVE

Our free* 3 Day Test Drive programme is open to all Company Car Drivers which allows you to choose any model in the current Vauxhall line-up (excluding Cascada, all VXR models and Commercial Vehicles), with full insurance cover provided, to give you a meaningful length of time to make an informed decision about your next company car.

Click below to book your free* test drive www.vauxhall3dtd.co.uk or call 0330 587 8221**

*The free 3 Day Test Drive programme is open to Company Car Drivers and Fleet Decision Makers. Available for UK Mainland only. Terms and conditions apply. Full terms and conditions can be found at vauxhallfleet.co.uk/testdrive/index/terms. **Telephone lines open Monday-Friday 9.00am to 5.00pm excluding Bank Holidays, Calls may be recorded or monitored for quality and/or training purposes.

BENEFIT IN KIND COMPANY CAR TAXATION[†]

The car benefit charge will be the car's list price (including VAT, options and accessories fitted, delivery to Retailer and number plates, but excluding Vehicle Excise Duty and new vehicle first registration fee) multiplied by the percentage charge for the CO₂ emissions band in which the car falls (see table opposite). Multiply this figure by your personal income tax rate (20% for Basic Rate, 40% for Higher Rate) to calculate your annual benefit in kind tax liability.

Example: Grandland X Tech Line Nav 1.6 (120PS) Turbo D Start/Stop (CO₂ emissions 104g/km) On-the-road RRP £23665.00 Deduct: Vehicle Excise Duty (£140.00) New vehicle first registration fee (£55.00) Effective list price £23470.00 Add: Optional two-coat metallic paint £565.00 List price for tax purposes (P11D value) £24035.00 Car benefit charge 2017-18 tax year (22%) £5287.00 Benefit in kind tax liability (2017-18 tax year) Basic Rate (20%) tax payer £1057.40

Higher Rate (40%) tax payer £2114.80 t = Please note this Price Guide provides taxation information

as a guide only. Vauxhall does not provide taxation guidance. Drivers should always take professional advice on their own tax position.

| CO ₂ emissions | Percentage of car's price to be taxed | | | |
|------------------------------|---------------------------------------|-------------------------------|--|--|
| in grams per kilometre | Petrol 2017-18 tax year | Diesel 2017-18 tax year | | |
| up to 50 | 9 | 12 | | |
| 51-75 | 13 | 16 | | |
| 76-94 | 17 | 20 | | |
| 95-99 | 18 | 21 | | |
| 100-104 | 19 | 22 | | |
| 105-109 | 20 | 23 | | |
| 110-114 | 21 | 24 | | |
| 115-119 | 22 | 25 | | |
| 120-124 | 23 | 26 | | |
| 125-129 | 24 | 27 | | |
| 130-134 | 25 | 28 | | |
| 135-139 | 26 | 29 | | |
| 140-144 | 27 | 30 | | |
| 145-149 | 28 | 31 | | |
| 150-154 | 29 | 32 | | |
| 155-159 | 30 | 33 | | |
| 160-164 | 31 | 34 | | |
| 165-169 | 32 | 35 | | |
| 170-174 | 33 | 36 | | |
| 175-179 | 34 | 37 | | |
| 180-184 | 35 | 37 | | |
| 185-189 | 36 | 37 | | |
| 190 and above | 37 | 37 | | |

To calculate your own personal liability a car tax calculator is available at: https://www.vauxhallfleet.co.uk/toolbox

FLEET TOOLBOX

Discover the facts in our online Toolbox for both Company Car Drivers and Fleet Decision Makers. The

Fleet Toolbox has a host of useful calculators, comparators, interactive listings and information. Visit the Fleet Toolbox by going to www.vauxhall-toolbox.co.uk

ROADTRIP APP

The Vauxhall RoadTrip App is a free app that calculates and logs



e c

0

your mileage expenses for any UK business trips and generates reports to help you complete your mileage claims. Available for both iPhone and Android, visit www.vauxhall-toolbox.co.uk or visit the iPhone or Android stores and search for Vauxhall RoadTrip to download it to your smartphone or tablet.

CONTACT VAUXHALL FLEET

Please contact one of our dedicated sales teams who will be happy to help with your particular enquiry.

Company Car Drivers Call: 0345 111 2020

Email: company-car@vauxhallinfo.co.uk

Telephone lines are open

- Monday to Friday 8.00am-9.00pm
- Saturday and Sunday 9.00am-6.00pm

Fleet Decision Makers

Depending on the size of your fleet of vehicles, we have a dedicated team to handle your enquiries. The lines are open Monday to Friday excluding Bank Holidavs.

1-24 vehicles

Call: 0845 076 2254 (8.30am-5.00pm) Email: b2bsales@vauxhall.co.uk

25+ vehicles

Call: 0330 587 8222 (8.30am-5.00pm) Email: vauxhallfleet@vauxhall.co.uk

Special Vehicles (Police, Fire and Ambulance) Call: 01582 409999 (8.30am-5.00pm) Email: vauxhallspecialvehicles@vauxhall.co.uk

GRANDLAND X ADDITIONAL INFORMATION

ON-THE-ROAD PRICES

To eliminate uncertainty about hidden costs when buying a new car, Vauxhall publishes on-the-road recommended retail prices (RRP) and these are shown in the pricing tables within this price guide. These prices include VAT, number plates and delivery to Retailer of £700.00 (including £116.67 VAT), 12 months' Government Vehicle Excise Duty (see opposite for details) and the DVLA new vehicle first registration fee of £55.00*.

Please note: The on-the-road recommended retail price (RRP) does not include fuel supplied by the Retailer, motor insurance or any other goods or services supplied by agreement between the Retailer and the customer.

PRICE PROTECTION

Order a new Vauxhall for build in the current model year (as confirmed by your Retailer) for delivery no more than three months in advance and the price you are quoted is the price you pay. This is irrespective of any subsequent price rises between placing your order and delivery of your new car, but you must take delivery as soon as the car is available. Vauxhall Motors Limited is not liable for price adjustments caused by Government changes in the rate of VAT (currently 20%), Vehicle Excise Duty, DVLA new vehicle first registration fee or by any other applicable legislation or regulations.

VEHICLE EXCISE DUTY

The amount of Vehicle Excise Duty (road fund licence) payable on new cars varies depending on the level of carbon dioxide (CO_2) emissions produced by the vehicle. CO_2 emissions are measured in grammes (g) per kilometre (km) travelled and divided into 13 charging bands shown in the table below.

A 'first year rate' of Vehicle Excise Duty is payable on all new cars and in subsequent years the amount payable reverts to the 'standard rate'. From 1 April 2017 the breakpoints for each of these bands have been revised. Also, for vehicles with a list price over $\pounds40,000$, including factory-fitted options, an additional $\pounds310$ is payable for the first five years of standard rate payments.

Vehicle Excise Duty*

| | CO ₂ emissions (g/km) | First year rate | Standard rate |
|--------|-------------------------------------|--------------------|------------------|
| Band A | 0 | £0.00 | £0.00 |
| Band B | 1-50 | £10.00 | £140.00 |
| Band C | 51-75 | £25.00 | £140.00 |
| Band D | 76-90 | £100.00 | £140.00 |
| Band E | 91-100 | £120.00 | £140.00 |
| Band F | 101-110 | £140.00 | £140.00 |
| Band G | 111-130 | £160.00 | £140.00 |
| Band H | 131-150 | £200.00 | £140.00 |
| Band I | 151-170 | £500.00 | £140.00 |
| Band J | 171-190 | £800.00 | £140.00 |
| Band K | 191-225 | £1200.00 | £140.00 |
| Band L | 226-255 | £1700.00 | £140.00 |
| Band M | over 255 | £2000.00 | £140.00 |
| | | | |

* = Correct at time of issue.

VAUXHALL LEASING

As Vauxhall's own contract hire and fleet management operation, Vauxhall Leasing provides a one-stop-shop for competitive car and van leasing solutions – for business users and private individuals. Working with the Vauxhall Retailer network, we combine the support of a national contract with the convenience of a local contact.

For further information, please see your local Vauxhall Retailer or call us on **0117 908 6433.** Alternatively, you can visit our website at **www.vauxhall-leasing.co.uk**

IN THE EVENT OF AN ACCIDENT...

Vauxhall Accident Management helps keep you mobile following an accident. Benefits include vehicle recovery, Vauxhall-approved repairs and contacting your insurer. For more details, visit vauxhall.co.uk/AccidentManagement

TRUST VAUXHALL

CUSTOMER CARE COMMITMENT

For added peace of mind, Vauxhall has an innovative Customer Care Commitment that offers the following:

- Three-year vehicle warranty consisting of a one-year/unlimited mileage manufacturer's warranty and a second and third year manufacturer's warranty with a 60,000 miles limitation
- Vauxhall Assistance for 12 months from first registration

• Six years' body panel anti-perforation warranty Please note: Warranty is only available on vehicles sourced from Vauxhall Motors Limited. Terms and conditions apply - please see your Vauxhall Retailer for details.

VAUXHALL ASSISTANCE

Vauxhall Assistance is provided automatically with every new Vauxhall for 12 months from first registration and covers everything from accident assistance, roadside recovery and 'at home' service to flat tyres. With Vauxhall Assistance help is literally just a free* phone call away, 24 hours a day, 365 days a year!

* = Mobile phone users will be charged at their standard tariff.

PROTECTING THE ENVIRONMENT

Vauxhall's commitment to the environment is demonstrated by our products' many environmental awards. For even more information on Vauxhall's efforts to achieve an environmentally sustainable future, and how to dispose of your end-of-life vehicle, see www.vauxhall.co.uk/recycling

VAUXHALL SERVICE PLAN

- Fixed monthly payments for the plan duration
- Easy to budget and interest-free
- Genuine parts fitted by Vauxhall-trained technicians

Plus on Gold plans:

- Valet and courtesy car
- Full AA cover
- Engine flush and fuel treatments
- Litre of oil for top ups between services

Full details can be obtained from your local participating Vauxhall Retailer.

VAUXHALL INSURANCE WITH ADDED REASSURANCE

Comprehensive cover – Summary of benefits**

- Competitive premiums
- Repairs by a Vauxhall-trained technician
- Genuine Vauxhall parts, guaranteed for three years when we repair your car within our Approved Repairer Network
- Free courtesy car as standard when using an Approved Repairer[†]
- 24 hour claims helpline
- Personal Accident benefit
- Cover for audio equipment
- Windscreen cover

Call for a quote on 0844 463 2670⁺⁺

** = The benefits listed above are for comprehensive cover only. For details of Third Party, Fire and Theft cover, please call our sales team. † = Should your car need repairing following an accident we provide a courtesy car (subject to availability) for the duration of the repair. Only genuine Vauxhall parts are used. Terms and conditions apply. †† = Calls may be recorded. Vauxhall Insurance is underwritten by Aqeas Insurance Limited.

FOR MORE PRODUCT INFORMATION

For a brochure on any Vauxhall model (up to a maximum of three per caller) or location of your nearest Vauxhall Retailer please call **0345 600 1500.** Alternatively, details can be found on our website at www.vauxhall.co.uk

JOIN US ONLINE:



PROUD SPONSOR OF OUR NATIONAL FOOTBALL TEAMS



Privacy Policy - For full details please visit: vauxhall.co.uk/privacy

Vauxhall OnStar privacy details are available at vauxhall.co.uk/onstar

The invoice price, including delivery to Retailer, factory-fitted options, accessories fitted by the Retailer and number plates, is subject to VAT. Some feature descriptions in this guide may refer to, and some illustrations may show, optional equipment not included in the standard delivery. The information contained in this guide was accurate at the time of publication. We reserve the right to make changes in design and equipment. Please note that Vauxhall Retailers are not the agents of Vauxhall Motors Limited and are not authorised to bind Vauxhall Motors Limited by any specific or implied undertaking or representation. It is advisable to ensure that your motor insurance policy provides adequate cover for additional fitted options and accessories. The colours in this guide are only approximate actual colours. Illustrated optional equipment is available at extra charge. Availability, technical features and equipment provided on our vehicles can vary by model. For precise information on the equipment provided on our vehicles, please contact your local Vauxhall Retailer.

VAUXHALL

vauxhall.co.uk ©2017 Vauxhall Motors Limited Published 18 September 2017 Vauxhall Motors Limited