

CONTENTS To find the information you want use the links below to navigate around the guide:

RANGE HIGHLIGHTS >

Explore the Insignia range and find your perfect model.

MODELS >

Find all the information you need about your chosen model.

PRICES >

Find on-the-road recommended retail prices.

FEATURES/OPTIONS >

Tailor your chosen model to suit your needs with everything from satellite navigation to parking sensors.

EXTERIOR COLOURS >

Add some sparkle to your car with a metallic paint.

WHEELS AND TYRES >

Why not upgrade to a set of distinctive alloy wheels to give your car more presence.

PERFORMANCE, FUEL ECONOMY AND EMISSIONS >

Know how many miles you will get around town, the CO₂ figures and the O-60 time.

DIMENSIONS >

Ensure your car will fit in the garage and know how much luggage you can take for a long weekend away.

SPECIFICATIONS >

Towing weights, engine details and other useful details you may need to know.

ACCESSORIES >

Add some practical touches to your car with our range of quality accessories.

COMPANY CAR INFORMATION >

Benefit in Kind company car tax, 3 day test drives and P11D.

FURTHER INFORMATION >

Price protection, vehicle excise duty, our range of additional products and much more.

INSIGNIA RANGE HIGHLIGHTS



DESIGN OTR from £20,045

Standard features include:

Infotainment:

- Multimedia audio system
- 7-inch colour touchscreen
- Bluetooth®/Apple CarPlay™/Android Auto™
- Seven speakers (five front, two rear)

Interior convenience/styling:

- Air conditioning
- Leather-covered steering wheel
- Steering wheel audio/phone/cruise controls
- Steering column adjustable for reach/rake

Exterior convenience/styling:

- 17-inch bi-colour structure wheels (1.6 diesel ecoTEC models)
- 17-inch five twin-spoke alloy wheels (excluding 1.6 diesel ecoTEC models)
- Automatic lighting control
- Electrically operated front/rear windows
- Electrically adjustable/heated door mirrors

Safety/security:

- Electronic Stability Programme (ESP)
- Anti-lock Braking System (ABS)
- Driving Assistance Pack One
- Six airbags
- Security alarm system (Thatcham approved, T1)

DESIGN NAV OTR from £20,845

Design Nav models additional feature:

- Multimedia Navi system
- Fully integrated sat nav system
- 7-inch colour touchscreen



SRi OTR from £22,815

Features over Design:

Interior convenience/styling:

- AGR active front seats
- Sports pedals
- Dual-zone electronic climate control
- Illuminated vanity mirrors
- Storage pockets on front seat backs
- Ambient LED lighting in front doors
- Auto-dimming rear-view mirror

Exterior convenience/styling:

- 17-inch five twin-spoke alloy wheels
- Front fog lights
- Rear spoiler
- Rain-sensitive windscreen wipers
- Front and rear parking sensors

SRI NAV

OTR from £23,605

SRi Nav models additionally feature:

- Multimedia Navi system
- Fully integrated sat nav system
- 7-inch colour touchscreen



SRi VX-LINE NAV OTR from £24,825

Features over SRi:

Infotainment:

- Multimedia Navi system
- Fully integrated sat nav system
- 7-inch colour touchscreen

Interior convenience/styling:

- Flat-bottom, leather-covered VX-Line steering wheel
- Dark fabric headlining

Exterior convenience/styling:

- 17-inch five twin-spoke alloy wheels (1.6 diesel manual models)
- 18-inch five-spoke alloy wheels (excluding 1.6 diesel manual models)
- VX-Line Styling Pack
- Sports-style front and rear bumpers
- Side sills
- Dual visible exhaust tailpipes (restrictions apply, see Exterior Styling for details)

INSIGNIA RANGE HIGHLIGHTS



TECH LINE NAV OTR from £23,405

Features over Design:

Infotainment:

- Multimedia Navi system
- Fully integrated sat nav system
- 7-inch colour touchscreen

Interior convenience/styling:

- Dual-zone electronic climate control
- AGR active drivers seat
- Auto-dimming rear-view mirror
- Driver's seat tilt and lumbar adjustment
- Front passenger's seat height adjustment

Exterior convenience/styling:

- 17-inch five twin-spoke alloy wheels
- Rain-sensitive windscreen wipers
- Front and rear parking sensors



ELITE NAV

OTR from £26,795

Features over Tech Line Nav:

Infotainment:

- Multimedia Navi Pro system
- Fully integrated European sat nav system
- 8-inch colour touchscreen

Interior convenience/styling:

- AGR active front seats
- Twin rear USB sockets
- Leather seat facings
- Heated front seats
- 8-inch colour information display
- Wireless charger

Exterior convenience/styling:

- 17-inch five twin-spoke alloy wheels (1.6 diesel manual models)
- 18-inch bi-colour alloy wheels (excluding 1.6 diesel manual and 2.0 (210PS) BiTurbo D 4X4 models)
- 20-inch five twin-spoke alloy wheels (2.0 (210PS) BiTurbo D 4X4 models)
- IntelliLux LED® matrix headlights
- Front fog lights
- Dark-tinted rear windows
- Torque vectoring system (4X4 models)



GSi NAV

OTR from £42,520

Features over Tech Line Nav:

Infotainment:

- Multimedia Navi Pro system
- Fully integrated European sat nav system
- 8-inch colour touchscreen

Interior convenience/styling:

- Perforated leather seat facings
- Ergonomic AGR active front seats
- Twin rear USB sockets
- Heated front and outer rear seats
- Heated, flat-bottom, leather-covered steering wheel
- 8-inch colour information display
- Wireless charger
- Dark fabric headlining
- Sports pedals

Exterior convenience/styling:

- 20-inch five twin-spoke alloy wheels
- GSi front and rear bumpers
- GSi side sills
- GSi rear spoiler
- Visible exhaust tailpipes
- IntelliLux LED® matrix headlights
- FlexRide with Competition mode
- Sports chassis
- Dark-tinted rear windows
- Torque vectoring system

DESIGN



DESIGN ON-THE-ROAD PRICES

	Grand	l Sport	Insurance
	OTR RRP	CO ₂ (g/km)	Group
Petrol			
1.5 (140PS) Turbo	£20,045	122	14E
1.5 (165PS) Turbo	£20,345	122	16E
1.5 (165PS) Turbo auto	£21,985	123	16E
Diesel			
1.6 (110PS) Turbo D ecoTEC	£20,445	106	13E
1.6 (136PS) Turbo D	£21,745	106	15E
1.6 (136PS) Turbo D auto	£22,945	121	15E
DESIGN NAV ON-THE-ROAD PRICES			
Petrol			
1.5 (140PS) Turbo	£20,845	122	14E
1.5 (165PS) Turbo	£21,145	122	16E
1.5 (165PS) Turbo auto	£22,785	123	16E
Diesel			
1.6 (110PS) Turbo D ecoTEC	£21,245	106	13E
1.6 (136PS) Turbo D	£22,545	106	16E
1.6 (136PS) Turbo D auto	£23,745	121	16E

Please note: On-the-road recommended retail prices (RRP) include VAT at 20%, number plates and delivery to Retailer of £700.00 (inc. £116.67 VAT), 12 months' Vehicle Excise Duty and new vehicle first registration fee of £55.00. Excludes fuel and insurance.



FEATURES

Infotainment:

- Multimedia audio system
- 7-inch colour touchscreen
- AM/FM/DAB digital radio
- Bluetooth® audio streaming
- Bluetooth® mobile phone portal
- Apple CarPlay™/Android Auto™
- USB audio connection
- Seven speakers (five front, two rear)

Interior convenience/styling:

- Air conditioning
- Multi-function trip computer
- Cruise control with speed limiter
- Leather-covered steering wheel
- Front centre armrest
- Steering wheel audio/phone/cruise controls
- Steering column adjustable for reach/rake

Exterior convenience/styling:

- 17-inch bi-colour structure wheels (1.6 diesel ecoTEC models)
- 17-inch five twin-spoke alloy wheels (excluding 1.6 diesel ecoTEC models)
- Automatic lighting control
- Electrically operated front/rear windows
- Electrically adjustable/heated door mirrors

Safety/security:

- Driving Assistance Pack One
- Front camera system
- Forward collision alert with automatic city emergency braking
- Following distance indicator
- Lane departure warning with lane assist
- Electronic Stability Programme (ESP)
- Anti-lock Braking System (ABS)
- Six airbags
- Hill start assist
- ISOFIX child seat mounting points, outer rear seats
- Tyre pressure monitoring system
- LED daytime running lights
- Remote control central locking
- Security alarm system (Thatcham approved, T1)

DESIGN NAV MODELS ADDITIONALLY FEATURE

- Multimedia Navi system
- Fully integrated sat nav system
- 7-inch colour touchscreen
- Traffic sign recognition

SRi



	— .		\bigcirc \triangle \bigcirc		
SRi Ol	$NI - II \vdash$	$I \vdash L L$	$()\Delta I)$	DDIC	+ S

	Grand	l Sport	Insurance
	OTR RRP	CO ₂ (g/km)	Group
Petrol			· · · · · · · · · · · · · · · · · · ·
1.5 (165PS) Turbo	£22,815	122	17E
1.5 (165PS) Turbo auto	£24,455	123	17E
Diesel			
1.6 (110PS) Turbo D ecoTEC	£22,915	106	14E
1.6 (136PS) Turbo D	£24,215	106	16E
1.6 (136PS) Turbo D auto	£25,415	121	16E
2.0 (170PS) Turbo D	£25,935	140	20E
2.0 (170PS) Turbo D auto	£27,635	145	20E
SRI NAV ON-THE-ROAD PRICES			
Petrol			
1.5 (165PS) Turbo	£23,605	122	17E
1.5 (165PS) Turbo auto	£25,245	123	17E
Diesel			
1.6 (110PS) Turbo D ecoTEC	£23,705	106	14E
1.6 (136PS) Turbo D	£25,005	106	16E
1.6 (136PS) Turbo D auto	£26,205	121	16E
2.0 (170PS) Turbo D	£26,725	140	20E
2.0 (170PS) Turbo D auto	£28,425	145	20E

Please note: On-the-road recommended retail prices (RRP) include VAT at 20%, number plates and delivery to Retailer of £700.00 (inc. £116.67 VAT), 12 months' Vehicle Excise Duty and new vehicle first registration fee of £55.00. Excludes fuel and insurance.



FEATURES

Infotainment:

- Multimedia audio system
- 7-inch colour touchscreen
- AM/FM/DAB digital radio
- Bluetooth® audio streaming
- Bluetooth® mobile phone portal
- Apple CarPlay™/Android Auto™
- USB audio connection
- Seven speakers (five front, two rear)

Interior convenience/styling:

- AGR active front seats
- Dual-zone electronic climate control
- Multi-function trip computer
- Cruise control with speed limiter
- Leather-covered steering wheel
- Front centre armrest
- Steering wheel audio/phone/cruise controls
- Steering column adjustable for reach/rake
- Sports pedals
- Auto-dimming rear-view mirror
- Illuminated vanity mirrors
- Storage pockets on front seat backs
- Ambient LED lighting in front doors

Exterior convenience/styling:

- 17-inch five twin-spoke alloy wheels
- Front fog lights
- Automatic lighting control with tunnel detection

- Rain-sensitive windscreen wipers
- Electrically adjustable/heated door mirrors
- Rear spoiler
- Front and rear parking sensors

Safety/security:

- Driving Assistance Pack One
- Front camera system
- Forward collision alert with automatic city emergency braking
- Following distance indicator
- Lane departure warning with lane assist
- Electronic Stability Programme (ESP)
- Anti-lock Braking System (ABS)
- Six airbags
- ISOFIX child seat mounting points, outer rear seats
- Tyre pressure monitoring system
- LED daytime running lights
- Security alarm system (Thatcham approved, T1)

SRI NAV MODELS ADDITIONALLY FEATURE

- Multimedia Navi system
- Fully integrated sat nav system
- 7-inch colour touchscreen
- Traffic sign recognition

SRI VX-LINE NAV

SRI VX-LINE NAV ON-THE-ROAD PRICES

	Grand	l Sport	Insurance
	OTR RRP	CO ₂ (g/km)	Group
Petrol			
1.5 (165PS) Turbo	£24,825	122	17E
1.5 (165PS) Turbo auto	£26,465	123	17E
Diesel			
1.6 (136PS) Turbo D	£26,225	106	16E
1.6 (136PS) Turbo D auto	£27,425	121	16E
2.0 (170PS) Turbo D	£27,945	137	21E
2.0 (170PS) Turbo D auto	£29,645	145	21E

Please note: On-the-road recommended retail prices (RRP) include VAT at 20%, number plates and delivery to Retailer of £700.00 (inc. £116.67 VAT), 12 months' Vehicle Excise Duty and new vehicle first registration fee of £55.00. Excludes fuel and insurance.



FEATURES

Infotainment:

- Multimedia Navi system
- Fully integrated sat nav system
- 7-inch colour touchscreen
- AM/FM/DAB digital radio
- Bluetooth® audio streaming
- Bluetooth® mobile phone portal
- Apple CarPlay™/Android Auto™
- USB audio connection
- Seven speakers (five front, two rear)

Interior convenience/styling:

- AGR active front seats
- Dual-zone electronic climate control
- Multi-function trip computer
- Cruise control with speed limiter
- Steering wheel audio/phone/cruise controls
- Heated, flat bottom, leather-covered VX-Line steering wheel
- Steering column adjustable for reach/rake
- Sports pedals Dark fabric headlining
- Auto-dimming rear-view mirror

Exterior convenience/styling:

- 17-inch alloy wheels (1.6 diesel manual models)
- 18-inch alloy wheels (excluding 1.6 diesel manual models)

- VX-Line Styling Pack
- Sports-style front and rear bumpers
- Side sills
- Rear spoiler
- Dual visible exhaust tailpipes (restrictions apply, see Exterior Styling for details)
- Chrome-effect upper window trim
- Automatic lighting control with tunnel detection
- Electrically operated front/rear windows
- Electrically adjustable/heated door mirrors
- Front and rear parking sensors

- Driving Assistance Pack One
- Front camera system
- Forward collision alert with automatic city emergency braking – Following distance indicator
- Lane departure warning with lane assist
- Traffic sign recognition
- Electronic Stability Programme (ESP)
- Anti-lock Braking System (ABS) Six airbags
- ISOFIX child seat mounting points, outer rear seats
- Tyre pressure monitoring system
- LED daytime running lights
- Remote control central locking
- Security alarm system (Thatcham approved, T1)

TECH LINE NAV



TECH LINE NAV ON-THE-ROAD PRICES

	Grand	Sport	Insurance	
	OTR RRP	$CO_2(g/km)$	Group	
Petrol				
1.5 (165PS) Turbo	£23,405	122	17E	
1.5 (165PS) Turbo auto	£25,045	123	17E	
Diesel				
1.6 (110PS) Turbo D ecoTEC	£23,505	106	14E	
1.6 (136PS) Turbo D	£24,805	106	16E	
1.6 (136PS) Turbo D auto	£26,005	121	16E	
2.0 (170PS) Turbo D	£26,525	137	21E	
2.0 (170PS) Turbo D auto	£28,225	145	21E	

Please note: On-the-road recommended retail prices (RRP) include VAT at 20%, number plates and delivery to Retailer of £700.00 (inc. £116.67 VAT), 12 months' Vehicle Excise Duty and new vehicle first registration fee of £55.00. Excludes fuel and insurance.



FEATURES

Infotainment:

- Multimedia Navi system
- Fully integrated sat nav system
- 7-inch colour touchscreen
- AM/FM/DAB digital radio
- Bluetooth® audio streaming
- Bluetooth® mobile phone portal
- Apple CarPlay™/Android Auto™
- USB audio connection
- Seven speakers (five front, two rear)

Interior convenience/styling:

- Dual-zone electronic climate control
- Multi-function trip computer
- 16-way adjustable driver's seat
- Front centre armrest
- Storage pockets on front seat backs
- Cruise control with speed limiter
- Leather-covered steering wheel
- Steering wheel audio/phone/cruise controls
- Steering column adjustable for reach/rake
- Auto-dimming rear-view mirror

Exterior convenience/styling:

- 17-inch five twin-spoke alloy wheels
- Chrome-effect upper window trim
- Rain-sensitive windscreen wipers
- Automatic lighting control with tunnel detection
- Electrically adjustable/heated door mirrors
- Front and rear parking sensors

- Driving Assistance Pack One
- Front camera system
- Forward collision alert with automatic city emergency braking
- Following distance indicator
- Lane departure warning with lane assist
- Traffic sign recognition
- Electronic Stability Programme (ESP)
- Anti-lock Braking System (ABS)
- Six airbags
- Hill start assist
- ISOFIX child seat mounting points, outer rear seats
- Tyre pressure monitoring system
- LED daytime running lights
- Security alarm system (Thatcham approved, T1)
- Electronic engine deadlock immobiliser


ELITE NAV



ELITE NAV ON-THE-ROAD PRICES

	Grand	l Sport	Insurance
	OTR RRP	CO ₂ (g/km)	Group
Petrol			
1.5 (165PS) Turbo	£26,795	122	17E
1.5 (165PS) Turbo auto	£28,435	123	17E
Diesel			
1.6 (110PS) Turbo D ecoTEC	£26,895	106	16E
1.6 (136PS) Turbo D	£28,195	106	18E
1.6 (136PS) Turbo D auto	£29,395	121	18E
2.0 (170PS) Turbo D	£29,915	137	23E
2.0 (170PS) Turbo D auto	£31,615	145	23E
2.0 (210PS) BiTurbo D 4X4 auto	£35,460	176	27E

Please note: On-the-road recommended retail prices (RRP) include VAT at 20%, number plates and delivery to Retailer of £700.00 (inc. £116.67 VAT), 12 months' Vehicle Excise Duty and new vehicle first registration fee of £55.00. Excludes fuel and insurance.



FEATURES

Infotainment:

- Multimedia Navi Pro system
- Fully integrated European sat nav system
- 8-inch colour touchscreen
- AM/FM/DAB digital radio
- Bluetooth® audio streaming
- Bluetooth® mobile phone portal
- Apple CarPlay™/Android Auto™
- USB audio connection
- Seven speakers (five front, two rear)

Interior convenience/styling:

- Leather seat facings
- Dual-zone electronic climate control
- Leather-covered steering wheel
- Heated front seats
- 16-way adjustable driver's seat
- Multi-function trip computer
- Cruise control with speed limiter
- Front centre armrest
- Steering wheel audio/phone/cruise controls
- 8-inch colour information display
- Wireless charger Twin rear USB sockets

Exterior convenience/styling:

- 17-inch alloy wheels (1.6 diesel manual models)
- 18-inch alloy wheels (excluding 1.6 diesel manual, 2.0 (210PS) BiTurbo D 4X4 models)

- 20-inch alloy wheels (2.0 (210PS) BiTurbo D 4X4 models)
- IntelliLux LED® matrix headlights
- Rain-sensitive windscreen wipers
- Automatic lighting control with tunnel detection
- Front fog lights
- Dark-tinted rear windows
- Front and rear parking sensors

- Driving Assistance Pack One
- Front camera system
- Forward collision alert with automatic city emergency braking
- Following distance indicator
- Lane departure warning with lane assist
- Traffic sign recognition
- Electronic Stability Programme (ESP)
- Anti-lock Braking System (ABS)
- Six airbags
- Hill start assist
- ISOFIX child seat mounting points, outer rear seats
- Tyre pressure monitoring system
- Security alarm system (Thatcham approved, T1)

GSi NAV



GSI NAV ON-THE-ROAD PRICES

	Grand	Sport	Insurance
	OTR RRP	$CO_2(g/km)$	Group
Diesel			
2.0 (210PS) BiTurbo D 4X4 auto	£42,520	187	28E

Please note: On-the-road recommended retail prices (RRP) include VAT at 20%, number plates and delivery to Retailer of £700.00 (inc. £116.67 VAT), 12 months' Vehicle Excise Duty and new vehicle first registration fee of £55.00. Excludes fuel and insurance.



FEATURES

Infotainment:

- Multimedia Navi Pro system
- Fully integrated European sat nav system
- 8-inch colour touchscreen
- AM/FM/DAB digital radio
- Bluetooth® audio streaming
- Bluetooth® mobile phone portal
- Apple CarPlay™/Android Auto™
- USB audio connection

Interior convenience/styling:

- Perforated leather seat facings
- Ergonomic AGR active front seats
- Dual-zone electronic climate control
- Heated, flat-bottom leather-covered VX-Line steering wheel
- Heated front and outer rear seats
- Multi-function trip computer
- Cruise control with speed limiter
- Front centre armrest
- Steering wheel audio/phone/cruise controls
- 8-inch colour information display
- Wireless charger
- Twin rear USB sockets
- FlexOrganiser® Pack

Exterior convenience/styling:

- 20-inch alloy wheels
- GSi front and rear bumpers
- GSi side sills
- GSi rear spoiler
- Visible exhaust tailpipes
- IntelliLux LED® matrix headlights
- FlexRide with Competition mode
- Sports chassis
- Rain-sensitive windscreen wipers
- Automatic lighting control with tunnel detection
- Dark-tinted rear windows
- Front and rear parking sensors

- Driving Assistance Pack One
- Front camera system
- Forward collision alert with automatic city emergency braking
- Following distance indicator
- Lane departure warning with lane assist
- Traffic sign recognition
- Electronic Stability Programme (ESP)
- Anti-lock Braking System (ABS)
- Six airbags Hill start assist
- Tyre pressure monitoring system
- Keyless entry and start
- Security alarm system (Thatcham approved, T1)

INSIGNIA PRICES

	Price	VAT	Total	On-the-road	BiK	CO ₂
	(£)	(£)	(£)	RRP (£)	20% (£)	(g/km)
DESIGN						
1.5 (140PS) Turbo	15,933.33	3,186.67	19,120.00	20,045.00	92.48	122
1.5 (165PS) Turbo	16,183.33	3,236.67	19,420.00	20,345.00	93.88	122
1.5 (165PS) Turbo auto	17,550.00	3,510.00	21,060.00	21,985.00	101.53	123
Diesel						
1.6 (110PS) Turbo D	16,266.66	3,253.34	19,520.00	20,445.00	97.72	106
1.6 (136PS) Turbo D	17,350.00	3,470.00	20,820.00	21,745.00	104.00	106
1.6 (136PS) Turbo D auto	18,316.66	3,663.34	21,980.00	22,945.00	120.95	121
DESIGN NAV						
1.5 (140PS) Turbo	16,600.00	3,320.00	19,920.00	20,845.00	96.22	122
1.5 (165PS) Turbo	16,850.00	3,370.00	20,220.00	21,145.00	97.62	122
1.5 (165PS) Turbo auto	18,216.66	3,643.34	21,860.00	22,785.00	105.27	123
Diesel						
1.6 (110PS) Turbo D	16,933.33	3,386.67	20,320.00	21,245.00	101.58	106
1.6 (136PS) Turbo D	18,016.66	3,603.34	21,620.00	22,545.00	107.87	106
1.6 (136PS) Turbo D auto	18,983.33	3,796.67	22,780.00	23,745.00	125.22	121

	Price (£)	VAT (£)	Total (£)	On-the-road RRP (£)	BiK 20% (£)	CO₂ (g/km)
SRi						
1.5 (165PS) Turbo	18,241.66	3,648.34	21,890.00	22,815.00	105.42	122
1.5 (165PS) Turbo auto	19,608.33	3,921.67	23,530.00	24,455.00	113.07	123
Diesel						
1.6 (110PS) Turbo D	18,325.00	3,665.00	21,990.00	22,915.00	109.67	106
1.6 (136PS) Turbo D	19,408.33	3,881.67	23,290.00	24,215.00	115.95	106
1.6 (136PS) Turbo D auto	20,375.00	4,075.00	24,450.00	25,415.00	134.13	121
2.0 (170PS) Turbo D	20,541.66	4,108.34	24,650.00	25,935.00	152.10	140
2.0 (170PS) Turbo D auto	21,958.33	4,391.67	26,350.00	27,635.00	166.80	145
SRI NAV						
1.5 (165PS) Turbo	18,900.00	3,780.00	22,680.00	23,605.00	109.10	122
1.5 (165PS) Turbo auto	20,266.66	4,053.34	24,320.00	25,245.00	116.75	123
Diesel						
1.6 (110PS) Turbo D	18,983.33	3,796.67	22,780.00	23,705.00	113.48	106
1.6 (136PS) Turbo D	20,066.66	4,013.34	24,080.00	25,005.00	119.77	106
1.6 (136PS) Turbo D auto	21,033.33	4,206.67	25,240.00	26,205.00	138.33	121
2.0 (170PS) Turbo D	21,200.00	4,240.00	25,440.00	26,725.00	156.83	140
2.0 (170PS) Turbo D auto	22,616.66	4,523.34	27,140.00	28,425.00	171.67	145

INSIGNIA PRICES CONTINUED

	Price (£)	VAT (£)	Total (£)	On-the-road RRP (£)	BiK 20% (£)	CO ₂ (g/km)
SRI VX-LINE NAV						
1.5 (165PS) Turbo	19,916.66	3,983.34	23,900.00	24,825.00	114.80	122
1.5 (165PS) Turbo auto	21,283.33	4,256.67	25,540.00	26,465.00	122.45	123
Diesel						
1.6 (136PS) Turbo D	21,083.33	4,216.67	25,300.00	26,225.00	125.67	106
1.6 (136PS) Turbo D auto	22,050.00	4,410.00	26,460.00	27,425.00	144.85	121
2.0 (170PS) Turbo D	22,216.66	4,443.34	26,660.00	27,945.00	159.60	137
2.0 (170PS) Turbo D auto	23,633.33	4,726.67	28,360.00	29,645.00	179.20	145
TECH LINE NAV						
1.5 (165PS) Turbo	18,733.33	3,746.67	22,480.00	23,405.00	108.17	122
1.5 (165PS) Turbo auto	20,100.00	4,020.00	24,120.00	25,045.00	115.82	123
Diesel						
1.6 (110PS) Turbo D	18,816.66	3,763.34	22,580.00	23,505.00	112.52	106
1.6 (136PS) Turbo D	19,900.00	3,980.00	23,880.00	24,805.00	118.80	106
1.6 (136PS) Turbo D auto	20,866.66	4,173.34	25,040.00	26,005.00	137.27	121
2.0 (170PS) Turbo D	21,033.33	4,206.67	25,240.00	26,525.00	151.32	137
2.0 (170PS) Turbo D auto	22,450.00	4,490.00	26,940.00	28,225.00	170.43	145

	Price (£)	VAT (£)	Total (£)	On-the-road RRP (£)	BiK 20% (£)	CO ₂ (g/km)
ELITE NAV						
1.5 (165PS) Turbo	21,558.33	4,311.67	25,870.00	26,795.00	123.98	122
1.5 (165PS) Turbo auto	22,925.00	4,585.00	27,510.00	28,435.00	131.63	123
Diesel						
1.6 (110PS) Turbo D	21,641.67	4,328.33	25,970.00	26,895.00	128.90	106
1.6 (136PS) Turbo D	22,725.00	4,545.00	27,270.00	28,195.00	135.18	106
1.6 (136PS) Turbo D auto	23,691.67	4,738.33	28,430.00	29,395.00	155.35	121
2.0 (170PS) Turbo D	23,858.33	4,771.67	28,630.00	29,915.00	171.08	137
2.0 (170PS) Turbo D auto	25,275.00	5,055.00	30,330.00	31,615.00	191.35	145
2.0 (210PS) BiTurbo D 4X4 auto	27,854.17	5,570.83	33,425.00	35,460.00	210.43	176
GSi NAV						
Diesel						
2.0 (210PS) BiTurbo D 4X4 auto	33,737.50	6,747.50	40,485.00	42,520.00	253.97	187

STANDARD FEATURES

ALL MODELS

Driver/passenger airbags

- Driver's airbag Front passenger's airbag Two front seat side-impact airbags
- Full-size curtain airbags for driver and front and outer rear seat passengers

Seating

- Height-adjustable front seat head restraints (excluding GSi Nav models)
- Three height adjustable rear seat head restraints
- Anti-submarining ramps in front seats Prevents occupants sliding underneath the lap belt during a collision.

Seatbelts

- Two front and three rear inertia-reel lap and diagonal seatbelts
- Front and outer rear seatbelt pretensioner system Pretensioners tighten the seatbelt in the event of an accident limiting forward movement.
- Front and outer rear seatbelt force limiters Reduces potential upper body injuries during a frontal impact.
- Front 'seatbelt unfastened' audible warning and warning light

Child safety

- Deactivation switch for front passenger's front and side-impact airbags Permits the safe use of a child seat in the front passenger seat. ISOFIX child seat mountings incorporating top tether anchor points located on outer rear seats (does not include child seat) Allows ISOFIX child safety seats to be securely fixed into the car. The ISOFIX mounting system reduces forward movement in an accident and makes the child seat easier to install.
- Child-proof locks on rear doors

Driver/passenger safety

- Energy-absorbing steering column
- Pedal release system Reduces potential injury to the driver's legs and feet during a severe frontal impact.
- Laminated windscreen Side-impact protection beams Reinforced passenger safety cell
- Deformation zones front and rear Burst-proof door locks and anti-jam door design

Pedestrian safety

- Active bonnet/headlight/wiper structure Designed to reduce pedestrian head and upper body injuries. The active bonnet travels backwards and upwards to help prevent impact between pedestrian's head and underbonnet components.
- Upper and lower bumper design Reduces upper and lower leg injuries.

Stability

• Electronic Stability Programme (ESP) – Works in conjunction with the vehicle's electronic braking and engine systems to keep the car stable in many different situations. ESP monitors many different inputs to determine when the car starts to lose traction, it can then immediately respond by varying the brake pressure between up to three wheels and adjust the engine output to help correct the loss of traction and improve stability.

Additional ESP features:

- Traction control Cornering brake control Straight line stability control Rollover mitigation
- Drag torque control Maintain stability on slippery roads when lifting off the accelerator or changing gear.

Braking

 Anti-lock Braking System (ABS) – Prevents the vehicle's wheels from locking up under heavy braking by momentarily reducing brake pressure at the appropriate wheel, ensuring that you can maintain control of the steering.

Additional ESP features:

The same electronic systems used in the ABS and ESP also deliver exceptional braking performance.

- Emergency brake assist When emergency braking is detected the vehicle automatically applies the maximum possible braking assistance.
- Fading brake support Compensates for the effects of brake fade
- Electronic brakeforce distribution Automatically apportions the optimum braking force to each wheel.
- Adaptive brake lights Automatically warns other road users of heavy braking.
- Hill start assist Briefly maintains rear brake pressure to stop the vehicle rolling back on an incline.
- Hazard warning lights

Tyre pressure

Tyre pressure monitoring system

STANDARD FEATURES

ALL MODELS

Electric parking brake

• Centre console switch in lieu of handbrake lever • Premium centre console featuring adjustable armrest

Steering

• Speed-sensitive electrically assisted power steering

Cruise control with speed limiter

Cruise control enables you to maintain a constant speed – making it ideal for economical motorway driving. The speed limiter function can be set to ensure that you do not exceed the speed limit and can be easily overridden if required.

• Steering wheel mounted controls

Standard security features

- Electronically protected audio equipment Engine deadlock immobiliser
- Visible Vehicle Identification Number (VIN) Locking wheel bolts for alloy wheels
- Freewheeling door locks

Remote control central locking

- Operates on doors, tailgate and fuel filler flap Deadlocking
- Central locking activation switch on driver's door

Remote control ultrasonic security alarm system

- Remote control (operates in conjunction with central locking) Ultrasonic interior sensors Tilt sensor
- Independent power supply
 Thatcham approved (T1)

Instrumentation

- Speedometer Rev counter Digital fuel gauge with low fuel level warning light
- Digital water temperature gauge with warning light
- Shift-up/down indication light Indicates when to change gear for optimum fuel economy.

Driver information display (centrally located in instrument cluster)

- Trip computer data Total mileage Service-due indicator Oil life
- Tyre pressure monitoring system

Multi-function trip computer (displayed on driver information display)

- Trip mileage Vehicle range based on remaining fuel Average speed Average fuel economy
- Instantaneous fuel economy Driving time

Central facia display (format dependent on infotainment unit)

- Audio information Digital clock with automatic RDS time adjustment
- Outside air temperature with ice warning function
- Additional features dependent on infotainment unit (see infotainment for details)

Seating and comfort

• Reach and rake adjustable steering • Steering wheel mounted audio controls

Rear seating

- Three person layout Three height-adjustable and removable head restraints
- ISOFIX child seat mountings incorporating top tether anchor points located on outer rear seats (does not include child seat) Allows ISOFIX child safety seats to be securely fixed into the car. The ISOFIX mounting system reduces forward movement in an accident and makes the child seat easier to install.
- Child-proof locks on rear doors

Heating and ventilation

• Four adjustable facia vents • Windscreen demist vents • Side window demist vents

Convenience features

- Front 12-volt electrical accessory socket Driver's and front passengers sunvisors
- Driver's and front passenger's vanity mirrors Dipping rear-view mirror

Interior lighting

- Central front courtesy light Central rear courtesy light Fade up/fade down
- Twin front reading lights with illuminated switches Twin rear reading lights
- Ambient LED facia/centre console downlighter

Interior storage

- Illuminated glovebox with lid Front door pockets with 1.5-litre bottle holder
- Two drinks holders in centre console Rear door pockets with 1-litre bottle holder
- Front centre adjustable armrest with 4-litre storage capacity (2.8 litres if optional wireless charger is ordered)

Luggage area

- Luggage compartment cover Illuminated load area Fully carpeted load area Interior tailgate handle
- Four load restraint lashing eyes Twin gas-assisted tailgate struts Storage tray in spare wheel well

STANDARD FEATURES

ALL MODELS

Exterior lighting features

- LED daytime running lights LED tail lights
- Automatic lighting control: When the automatic lighting control is switched on, the system switches between daytime running lights and headlights automatically depending on external lighting conditions.
- LED side repeat indicators
- Lights-on audible warning: When driver's door is opened an audible warning sounds to alert the lights have been left on.
- Manual headlight beam levelling: Use to adapt headlight range to the vehicle load to prevent dazzling.
- LED brake lights High-level LED centre rear brake light Rear fog light Reversing light
- Hazard warning lights
- Door-to-door illumination: Headlights illuminate the area for an adjustable time after leaving the vehicle.
- Welcome lighting: Headlights and tail lights illuminate when the vehicle is unlocked.

Windscreen wipers

• Two-speed windscreen wipers with variable intermittent wipe

Door mirrors

• Twin electrically adjustable/heated door mirrors • Manually folding door mirrors

Windows

- Electrically operated front and rear windows with safety autoreverse and one-touch up/down facility
- Heated rear window Solar heat-absorbing windscreen Tinted windows

Body styling

- Chrome-effect front grille bar Body-colour door mirrors
- Chrome-effect upper window trim (excluding Design models) Body-colour door handles

DRIVER ASSISTANCE	Design/ Design Nav	SRi/ SRi Nav	SRi VX-Lin Nav	Tech Line Nav	Elite Nav	GSi Nav	Price (£) exc. VAT	Price (£) inc. VAT
Driving Assistance Pack One								
A wide range of class-leading driver assistance and safety features are controlled by the front camera system.								
Forward collision alert with automatic city emergency braking								
In certain circumstances and at speeds above 5mph warns when approaching another vehicle too quickly. At speeds above 5mph and up to 50mph the system provides additional braking support to help the driver brake more quickly and effectively in an emergency situation. On dry roads at speeds above 5mph and up to 25mph the vehicle can brake to a full stop. At speeds above 25mph and up to 50mph, if no avoiding action is taken by the driver, the system automatically slows the vehicle with emergency braking.								
 Visual warnings – Red LEDs projected onto windscreen and visual warning shown in the instrument cluster. Audible warning • Additional braking support • Low speed collision mitigation braking 	•	•	•	•	•	•		
Following distance indicator								
Indicates how many seconds you are behind the vehicle in front – Helping you maintain a safe distance.								
 Timings are shown in the driver information display Warning light in the instrument cluster if the gap to the vehicle ahead is below that set by the driver 								
Lane departure warning with lane assist								
If the driver has not actively steered or signalled, the lane departure warning system warns when the car moves outside of lane markings at speeds above 35mph. The lane assist function additionally provides gentle steering correction to help drivers keep in their lane if no active inputs are made.								
• Warning light in the instrument cluster • Audible warning • Steering wheel 'nudge' warning • Facia on/off switch								
FlexRide								
Enables the driver to choose from three distinct driving modes – Normal (default setting), Sport or Tour.						•		
Facia mounted Sport and Tour switches • Includes unique Competition mode								

DRIVER ASSISTANCE CONTINUED	Design/ Design Nav	SRi/ SRi Nav	SRi VX-Line Nav	Tech Line Nav	Elite Nav	GSi Nav	Price (£) exc. VAT	Price (£) inc. VAT
Driving Assistance Pack Four (only available on Nav models, includes front and rear parking distance sensors)								
Intelligent ultrasonic sensors form part of the solution for today's crowded roads and car parks – Delivering exceptional assistance both when parking and protecting you on the open road.								
• Electrically foldable door mirrors with puddle lights	_							
Lane change assist with side blind spot alert								
Lane change assist with side blind spot alert helps prevent potential collisions with other vehicles 'hidden' in the vehicle's side blind spots. If a vehicle enters one of the blind spots a warning light illuminates in the relevant door mirror.								
 Ultrasonic side sensors identify vehicles within three-metre range LED warning light in door mirrors, flashes when indicators are used Audible warning is sounded if the indicators are used and the system has detected another vehicle Radar sensors with 70-metre range identify traffic approaching quickly from behind 		0	0	0	0		541.67	650.00
Rear-view camera								
The rear-view camera gives a clear view of the area behind your car and helps place the car perfectly, without needing to strain your neck.								
 Activated when reverse gear selected • Camera view appears in infotainment screen Rear bumper and grid lines shown as reference points 								
Rear cross traffic alert								
As you reverse the car, this system detects vehicles approaching from the rear and side.								
 Radar sensors with 20-metre range identify approaching vehicles Warning light in central facia display Audible warning on relevant side of car 								
Front and rear parking distance sensors								
• Audible warning • Distance warning graphic shown in driver information display								

SECURITY	Design/ Design Nav	SRi/ SRi Nav	SRi VX-Line Nav	Tech Line Nav	Elite Nav	GSi Nav	Price (£) exc. VAT	Price (£) inc. VAT
Keyless entry and start with two transmitter fobs	0	0	0	0	0	•	250.00	300.00
DRIVER INFORMATION								
Driver information display (centrally located in instrument cluster) • 3.5-inch monochrome display	•	•	•	•				
• 8-inch colour display incorporating speedometer and supplementary audio, phone and navigation information					•	•		
INTERIOR STYLING								
Design interior décor Steering wheel: • Three-spoke design • Leather-covered • Satin chrome-effect bezel Facia and door trim: • Black facia • Black door panels with black Atlantis cloth inserts • Metallic silver Raute trim inserts • Chrome-effect interior door handles Headlining: • Light fabric	•							

INTERIOR STYLING CONTINUED	Design/ Design Nav	SRi/ SRi Nav	SRi VX-Lind Nav	Tech Line Nav	Elite Nav	GSi Nav	Price (£) exc. VAT	Price (£) inc. VAT
SRi interior décor								_
Steering wheel: • Three-spoke design • Leather-covered, perforated • Satin chrome-effect bezel								
 Facia and door trim: Black facia • Silver air vent surrounds Black door panels with black premium leather-effect inserts (standard seats); black leather-effect inserts (optional AGR active seats) Dark metallic Hexagon trim inserts • Chrome-effect interior door handles 		•						
Pedals: • Sports, alloy-effect								
Headlining: • Light fabric								
SRi VX-Line Nav interior décor								
Steering wheel: • Three-spoke VX-Line design, flat bottom • Leather-covered, perforated • Electrically heated • Satin chrome-effect bezel • Paddle shift on automatic models								
Facia and door trim: • Black facia • Silver air vent surrounds • Black door panels with black premium leather-effect inserts (standard seats); black leather-effect inserts (optional AGR active seats) • Dark metallic Hexagon trim inserts • Chrome-effect interior door handles			•					
Pedals: • Sports, alloy-effect								
Headlining: • Dark fabric								

INTERIOR STYLING CONTINUED	Design/	Design Nav	SRi/ SRi Nav	SRi VX-Lin Nav	Tech Line Nav	Elite Nav	GSi Nav	Price (£) exc. VAT	Price (£) inc. VAT
Tech Line Nav/Elite Nav interior décor									
Steering wheel: • Three-spoke design • Leather-covered • Satin chrome-effect bezel									
Facia and door trim: • Black facia • Black door panels with black leather-effect inserts • Dark silver Agate trim inserts • Chrome-effect interior door handles					•	•			
Headlining: • Light fabric									
GSi Nav interior décor									
Steering wheel: • Three-spoke VX-Line design, flat bottom • Leather-covered, perforated • Electrically heated • Satin chrome-effect bezel • Paddle shift on automatic models									
Facia and door trim: • Black facia • Silver air vent surrounds • Black door panels with black leather-effect inserts • Dark metallic Hexagon trim inserts • Chrome-effect interior door handles							•		
Pedals: • Sports, alloy-effect									
Headlining: • Dark fabric									
Floor mats: • Velour, front and rear									

SEATING AND COMFORT	Design/ Design Nav	SRi/ SRi Nav	SRi VX-Line Nav	Tech Line Nav	Elite Nav	GSi Nav	Price (£) exc. VAT	Price (£) inc. VAT
Cloth front seats Driver's seat (eight-way adjustable): • Height • Reach • Backrest • Head restraint Front passenger's seat (six-way adjustable): • Reach • Backrest • Head restraint								
Seat trim: • Milano fabric seat trim inserts • Plain black fabric side bolsters								
Cloth front seats								
Ergonomic active driver's seat (16-way adjustable): • Height • Reach • Tilt • Backrest • Lumbar adjustment (four-way electrical) • Head restraint (four-way)								
Front passenger's seat (eight-way adjustable): • Reach • Backrest • Head restraint (four-way)				•				
Seat trim: • Monita fabric seat trim inserts • Black Premium leather effect side bolsters								
Ergonomic active front seats (AGR-approved*)								
Driver's seat (18-way adjustable): • Height • Reach • Tilt • Backrest • Seat cushion extension • Lumbar adjustment (four-way electrical) • Head restraint (four-way)								
Front passenger's seat (eight-way adjustable): • Reach • Backrest • Head restraint (four-way)		•	•					
Seat trim: • Monita fabric seat trim inserts • Black Premium leather effect side bolsters								

*AGR (The Campaign for Healthier Backs) is an independent centre of excellence for ergonomics, based in Germany.

SEATING AND COMFORT CONTINUED	Design/ Design Nav	SRi/ SRi Nav	SRi VX-Line Nav	Tech Line Nav	Elite Nav	GSi Nav	Price (£) exc. VAT	Price (£) inc. VAT
Ergonomic active front seats (AGR-approved*) Driver's and front passenger's seat (18-way adjustable): • Height • Reach • Tilt • Backrest • Seat cushion extension • Lumbar adjustment (four-way electrical)		0		0			962.50	1155.00
 Head restraint (four-way) • Heated front seats Seat trim: Black Siena perforated leather seat trim inserts • Black Premium leather effect side bolsters 			0				962.50	1,155.00
Premium ergonomic active front seats (AGR-approved*)								
 Driver's and front passenger's seat (14-way adjustable): Height (electrical) • Reach (electrical) • Tilt (electrical) • Backrest (electrical) • Seat cushion extension Lumbar adjustment (four-way electrical) • Massage functions • Active ventilation Pneumatically adjustable backrest side bolsters • Driver's seat memory function, including door mirrors Heated front seats • Heated outer rear seats • FlexFold 40/20/40 split-folding rear seat back 						•		
Seat trim: • Black Siena perforated leather seat trim inserts • Black Premium leather effect side bolsters								
• 60/40 split-folding rear seat back	•			•				
• FlexFold 40/20/40 split-folding rear seat back with one-touch release		•	•		•	•		
Centre rear armrest		•	•		•	•		

INFOTAINMENT	Design/ Design Nav	SRi/ SRi Nav	SRi VX-Line Nav	Tech Line Nav	Elite Nav	GSi Nav	Price (£) exc. VAT	Price (£) inc. VAT
Multimedia touchscreen infotainment system Onboard features: • 7-inch colour touchscreen featuring tablet-like controls including swipe gestures • DAB digital radio/AM/FM stereo radio • RDS with Traffic Programme Media connections: • USB connection with iPod control in front centre armrest • Bluetooth® A2DP audio streaming (Advanced Audio Distribution Profile) Mobile phone portal: • Bluetooth® connectivity • Handsfree calls via steering wheel controls • Vehicle microphone • Phone book access − Contacts/last calls/missed calls etc. are mirrored on Multimedia display and are easily navigated using the touchscreen (features dependent on mobile phone). Smartphone interface: • Apple CarPlay™ • Android Auto™								
Multimedia Navi touchscreen navigation and infotainment system Onboard features: •7-inch colour touchscreen •DAB digital radio/AM/FM stereo radio with 36 station presets •RDS with Traffic Programme Navigation features: •Satellite navigation system Media connections: •USB connection with iPod control •Bluetooth® A2DP audio streaming (Advanced Audio Distribution Profile) Mobile phone portal: •Bluetooth® connectivity • Handsfree calls via steering wheel controls • Vehicle microphone •Phone book access - Contacts/last calls/missed calls etc. are mirrored on display and are easily navigated using the touchscreen (features dependent on mobile phone). Smartphone interface: •Apple CarPlay™ • Android Auto™ Traffic sign recognition: •Recognises different road signs, including temporary speed restrictions • Displays reminder in the driver information centre								

INFOTAINMENT CONTINUED	esign/ esign Nav	SRI/ SRI Nav	sRi VX-Line Jav	ech Line Iav	lite Nav	Si Nav	Price (£)	Price (£)
Multimedia Navi Pro touchscreen navigation and infotainment Pack (standard on 1.6 (200PS) Automatic models) Onboard features: 8-inch colour touchscreen featuring tablet-like controls including swipe gestures • DAB digital radio/AM/FM stereo radio RDS with Traffic Programme • 60 configurable favourites including contacts, addresses, playlists and radio stations • Voice control for audio, phone and navigation functions • Stores up to 5 user profiles for simple retrieval Navigation features: • Satellite navigation system • Integrated 3D European navigation with Traffic Message Channel TMC/TPEG • Connected navigation services¹			01 2	F Z			exc. VAT	inc. VAT
such as predictive navigation and live traffic alerts, parking information, online map updates, routing and POI search Media connections: • USB connection with iPod control in front centre armrest • Bluetooth® A2DP audio streaming (Advanced Audio Distribution Profile) Mobile phone portal: • Bluetooth® connectivity • Handsfree calls via steering wheel controls • Voice control support from connected phone • Phone book access – Contacts/last calls/missed calls etc. are mirrored on Multimedia display and are easily navigated using the touchscreen (features dependent on mobile phone). • SMS read out and reply					•	•		
 Instrumentation: 8-inch colour display incorporating speedometer and supplementary audio, phone and navigation information Smartphone interface: Apple CarPlay™ • Android Auto™ 								
Traffic sign recognition: • Recognises different road signs, including temporary speed restrictions • Displays reminder in the driver information centre								
Seven speakers (five front, two rear)	•	•	•	•	•	•		
Wireless charger for mobile devices (Maximum device dimensions 75.7 x 23.6mm. Not suitable for Samsung Galaxy S8, S8 plus models).	0	0	0	0	•	•	133.33	160.00

¹Requires acceptance of Telenav end user licence agreement and consent to the use of personal data as set out in the Telenav privacy policy.

HEATING AND VENTILATION		Design/ Design Nav	SRi/ SRi Nav	SRi VX-Line Nav	Tech Line Nav	Elite Nav	GSi Nav	Price (£) exc. VAT	Price (£) inc. VAT
Air conditioning • Air recirculation facility • Cabin particulate filter – Removes dust, airborne particles and pollen. • Multi-speed fan									
• Illuminated controls • Rear floor heating ducts									
Electronic climate control including air conditioning									
 Dual-zone control - Allowing different temperature settings for driver and front passenger. Automatic front seat heating - On models ordered with Winter Pack or leather trim, front seat heating is switched on automatically to achieve the requested interior temperature. Advanced predictive logic control system using sun and humidity sensors • Partial air recirculation - Faster warm up/cool down. Cabin particulate filter - Removes dust, airborne particles and pollen. • Automatic air direction and fan speed with manual override LCD temperature display • Illuminated controls • Rear floor heating ducts 	help		•		•	•	•		
Winter Pack One – models with cloth trim			0		0			675.00	810.00
• Heated leather-covered steering wheel • Heated front seats – Three temperature settings. • Heated windscreen									
Winter Pack Two – models with leather trim	₩ 🖑		0		0	0		458.33	550.00
Heated leather-covered steering wheel • Heated windscreen									
Winter Pack Three – models with leather trim	W			0			0	208.33	250.00
Heated windscreen									
Winter Pack Four – models with cloth trim	# #			0				341.67	410.00
Heated front seats – Three temperature settings. • Heated windscreen									

INTERIOR CONVENIENCE/LIGHTING	Design/ Design Nav	SRi/ SRi Nav	SRi VX-Line Nav	Tech Line Nav	Elite Nav	GSi Nav	Price (£) exc. VAT	Price (£) inc. VAT
Convenience features Automatically dimming anti-dazzle rear-view mirror.		•	•	•	•	•		
Premium ambient lighting • Driver's and front passenger's LED illuminated vanity mirrors with flip-up covers • Ambient LED lighting in front doors and below audio unit		•	•	•	•	•		
Interior storage • Storage pockets on front seat backs		•	•	•	•			
FlexOrganiser® Pack								
• Four side rails • 3D storage net • Side net pocket • Four side rail hooks								
EXTERIOR LIGHTING								
Standard lighting features • Automatic lighting control with tunnel detection		•	•	•	•	•		
Front fog lights		•	•		•			

EXTERIOR LIGHTING CONTINUED	Design/ Design Nav	SRi/ SRi Nav	SRi VX-Line Nav	Tech Line Nav	Elite Nav	GSi Nav	Price (£) exc. VAT	Price (£) inc. VAT
IntelliLux LED® Matrix headlights								
IntelliLux LED® Matrix headlights work with the standard Driving Assistance Pack One incorporating front camera system, to provide outstanding lighting performance and enhanced safety. Each headlight features a matrix of 16 individual LED lights. These lights replace both the dipped beam and main beam functions. Each LED illuminates a separate part of the road ahead meaning that by automatically switching lights on and off, illumination is varied to suit traffic and road conditions.								
The IntelliLux system calculates which LED lights are activated and deactivated using additional data such as ambient light conditions, vehicle speed, steering angle and when the indicators are used. For example, when the front camera system detects an oncoming vehicle, the individual LED lights that would dazzle the oncoming driver are automatically switched off and then switched back on once the vehicle has passed. All other areas remain fully illuminated.								
Every type of driving environment has been considered: • Urban light – With street lighting and speeds up to 34mph, the system automatically enhances the dipped beam function.					•	•		
• Highway light – The system recognises when the car is on a dual carriageway or motorway. At higher speeds the light distribution on the right is reduced to minimise glare from the crash barriers whilst the left-side beam is lengthened.								
• Country light – As speeds increase, so does the lighting's performance, illuminating the nearside of the road.								
• Static Cornering light – At lower speeds corners and bends are illuminated to match steering inputs.								
• Parking light – When reversing, additional side-facing lights are activated in the headlights.								
• Tourist mode – The lighting pattern can be adjusted when travelling abroad.								
 Energy saving mode – The IntelliLux LED® Matrix system goes into energy saving mode when the engine is automatically stopped. Dipped beam, main beam and dynamic lighting: 32 electronically controlled LED lights (16 per headlight) Intelligent main beam control • Automatic headlight levelling 								
Sight and Light Pack								
 Automatic lighting control with tunnel detection Automatically dimming anti-dazzle rear-view mirror High beam assist 								

EXTERIOR CONVENIENCE	Design/ Design Nav	SRi/ SRi Nav	SRi VX-Line Nav	Tech Line Nav	Elite Nav	GSi Nav	Price (£) Price (£) exc. VAT inc. VAT
Windscreen wipers		•				•	
• Rain-sensitive windscreen wipers							
• Intermittent rear window wash/wipe	N/C	N/C	N/C	N/C	N/C	N/C	No-cost option
Door mirrors • Electrically foldable door mirrors with puddle lights – Fitted as part of Driving Assistance Pack Four. Not available separately.						•	
Windows • Dark-tinted rear windows					•	•	

EXTERIOR STYLING	Design/ Design Nav	SRi/ SRi Nav	SRi VX-Line Nav	Tech Line Nav	Elite Nav	GSi Nav	Price (£) exc. VAT	Price (£) inc. VAT
Body styling		•	•					
• Rear spoiler								
• Matt black B-pillars								
Gloss black B-pillars		•	•	•	•	•		_
Matt black lower window trim	•	•	•					
Gloss black lower window trim				•	•	•		
Chrome grille surround				•	•			
GSi front and rear bumpers and side sills						•		
• GSi rear spoiler						•		
 Dual visible exhaust tailpipes (2.0 (210PS) BiTurbo D models) Not available on 1.5 (165PS) Petrol, 1.6 (110/136PS) and 2.0 (170PS) Diesel models. 			•		•			
Dual integrated exhaust tailpipes						•		
VX-Line Styling Pack								
• Sports-style front and rear bumpers • Side sills • Rear spoiler								

EXTERIOR COLOURS

					Design/ Design Nav	SRi/ SRi Nav	SRi VX-Lir Nav	Tech Line Nav	Elite Nav	GSi Nav	Price (£) exc. VAT	Price (£) inc. VAT
Solid	VX_COL_AegeanBlue_G71	Aegean Blue			•			•	•			
Brilliant	VX_COL_SummitWhite_GAZ	Summit White			0	•	•	0	0	•	23750	285.00
Brill	VX_COL_LavaRed_GG2_GG7	Lava Red			0	0	Ο	0	0	0	237.50	285.00
-coat	VX_COL_SatinSteelGrey_GZM	Satin Steel Grey metallic Not available on GSi Nav models	VX_COL_MineralBlack_GBO_GB9	Mineral Black metallic	0	0	0	0	0	0	504.17	605.00
Two	VX_COL_SovereignSilver_GAN	Sovereign Silver metallic	VX_COL_NavyBlueG4B	Navy Blue metallic								

The colours reproduced may vary slightly from the actual paint colour. As a result they should be used as a guide only. Your Vauxhall Retailer has a comprehensive display of our paint samples.

EXTERIOR COLOURS

Abalone White Premium VX_COL_AbaloneWhite_GP6	0	0	0	0	0	0	729.17	875.00
Darkmoon Blue premium VX_COL_DarkmoonBlue_GDX VX_COL_DarkmoonBlue_GDX Rioja Red premium VX_COL_RiojaRed_GOY	0	0	0	0	0		545.83	655.00
	Design/ Design N	SRi/ SRi Nav	SRi VX-L	Tech Line Nav	Elite Nav	GSi Nav	Price (£) exc. VAT	Price (£) inc. VAT

WHEELS AND TYRES

	Design/ Design Nav	SRi/ SRi Nav	SRi VX-Line Nav	Tech Line Nav	Elite Nav	GSi Nav	Price (£) exc. VAT	Price (£) inc. VAT
Steel emergency spare wheel offer – 16-inch/17-inch								
1.5 (140PS) Turbo (16-inch)	0							
1.5 (165PS) Turbo/1.5 (165PS) Turbo auto (16-inch)	0	0	0	0	0			
1.6 (110PS) Turbo D ecoTEC (16-inch)	0	0		0	0		91.67	110.00
1.6 (136PS) Turbo D (16-inch)	0	0	0	0	0			
1.6 (136PS) Turbo D auto (16-inch)	0	0	0	0	0			
2.0 (170PS) Turbo D BlueInjection manual/auto (17-inch)	0	0	0	0	0			
 17-inch bi-colour structure wheels 215/55 R 17 ultra-low rolling resistance tyres (1.6 diesel engines) Emergency tyre inflation kit (in lieu of spare wheel) 	•							
 17-inch five twin-spoke alloy wheels 215/55 R 17 ultra-low rolling resistance tyres (1.6 diesel engines) 225/55 R 17 tyres (excluding 1.6 diesel engines) Emergency tyre inflation kit (in lieu of spare wheel) 		•		•				
• All models excluding 1.6 diesel	•							
• 1.6 diesel manual models only. Not available with other models.			•		•			

WHEELS AND TYRES

	Design/ Design Na	SRi/ SRi Nav	SRi VX-Li Nav	Tech Line Nav	Elite Nav	GSi Nav	Price (£) exc. VAT	Price (£) inc. VAT
18-inch five-spoke alloy wheels • 245/45 R 18 ultra-low rolling resistance tyres • Emergency tyre inflation kit (in lieu of spare wheel) • Not available on 1.6 diesel manual models VX_INS_26434			•					
18-inch multi-spoke bi-colour technical grey diamond-cut alloy wheels • 245/55 R 18 ultra-low rolling resistance tyres • Emergency tyre inflation kit (in lieu of spare wheel) • Not available on 1.6 diesel manual models VX_INS_28617_RD1		0		0	•		420.83	505.00
20-inch five twin-spoke bi-colour high gloss black alloy wheels • 245/35 R 20 tyres • Emergency tyre inflation kit (in lieu of spare wheel) • Only available as an option on 2.0 (170PS) Turbo D models		0	0	0	0		829.17 733.33	995.00
20-inch bi-colour five twin-spoke alloy wheels • 245/35 R 20 Michelin Pilot Sport 4S tyres • Emergency tyre inflation kit (in lieu of spare wheel) VX_INS_27954_RQA								

PERFORMANCE, FUEL ECONOMY AND EMISSIONS

		_			conomy s/100km)#		Vel Excis	Benefit in kind company car taxation rates	
	Wheel size (inches)	Maximum speed (mph)	Acceleration O-60mph (sec)	Combined Low	Combined High	CO₂ emissions g/km*	First year rate	Standard rate	- 2019/20 tax year
Manual									
1.5 (140PS) Turbo	17/18	130	9.3	41.5 (6.8)	46.3 (6.1)	122	£170	£145	28%
1.5 (165PS) Turbo	17	138	8.4	41.5 (6.8)	46.3 (6.1)	122	£170	£145	28%
1.5 (165PS) Turbo (with ULRR tyres)	18	138	8.4	41.5 (6.8)	46.3 (6.1)	122	£170	£145	28%
1.6 (110PS) Turbo D ecoTEC (with ULRR tyres)	17	127	11.1	53.3 (5.3)	57.7 (4.9)	106	£170	£145	29%
1.6 (136PS) Turbo D (with ULRR tyres)	17	131	9.9	51.4 (5.5)	57.7 (4.9)	106	£170	£145	29%
2.0 (170PS) Turbo D	17	140	8.2	47.1 (6.0)	50.4 (5.6)	137	£530	£145	35%
2.0 (170PS) Turbo D (with ULRR tyres)	18	140	8.2	47.1 (6.0)	50.4 (5.6)	137	£530	£145	35%
2.0 (170PS) Turbo D	20	140	8.2	47.1 (6.0)	50.4 (5.6)	143	£530	£145	36%
Automatic					'	'		'	
1.5 (165PS) Turbo	17	135	8.8	38.2 (7.4)	42.2 (6.7)	123	£170	£145	28%
1.5 (165PS) Turbo (with ULRR tyres)	18	135	8.8	38.2 (7.4)	42.2 (6.7)	123	£170	£145	28%
1.6 (136PS) Turbo D (with ULRR tyres)	17/18	127	10.2	47.1 (6.0)	51.4 (5.5)	121	£210	£145	32%
2.0 (170PS) Turbo D	17	139	8.4	43.5 (6.5)	46.3 (6.1)	145	£530	£145	37%
2.0 (170PS) Turbo D (with ULRR tyres)	18	139	8.4	43.5 (6.5)	46.3 (6.1)	145	£530	£145	37%
2.0 (170PS) Turbo D	20	139	8.4	43.5 (6.5)	46.3 (6.1)	147	£530	£145	37%
2.0 (210PS) BiTurbo D 4X4 (exc. GSi Nav)	20	145	7.4	37.2 (7.6)	40.9 (6.9)	176	£1280	£145	37%
2.0 (210PS) BiTurbo D 4X4 GSi Nav	20	145	7.4	36.7 (7.7)	37.7 (7.5)	187	£1280	£145	37%

ULRR = Ultra-low rolling resistance.

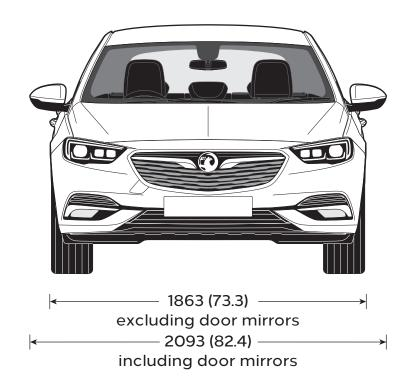
[#]Fuel consumption figures are determined according to the WLTP test cycle. Full data relating to WLTP test cycles can be found at: www.vauxhall.co.uk/wltp

^{*}CO₂ emissions figures are determined according to the WLTP test cycle however, a Government formula is then applied to translate these figures back to what they would have been under the outgoing NEDC test cycle, which WLTP replaces. The correct tax treatment is then applied. Figures are intended for comparability purposes only. The fuel consumption you achieve under real life driving conditions and CO₂ produced will depend upon a number of factors, including the accessories fitted after registration, variations in driving styles, weather conditions and vehicle load. Only compare fuel consumption and CO₂ with other vehicles tested using the same technical procedures. For more information contact your local Vauxhall Retailer.

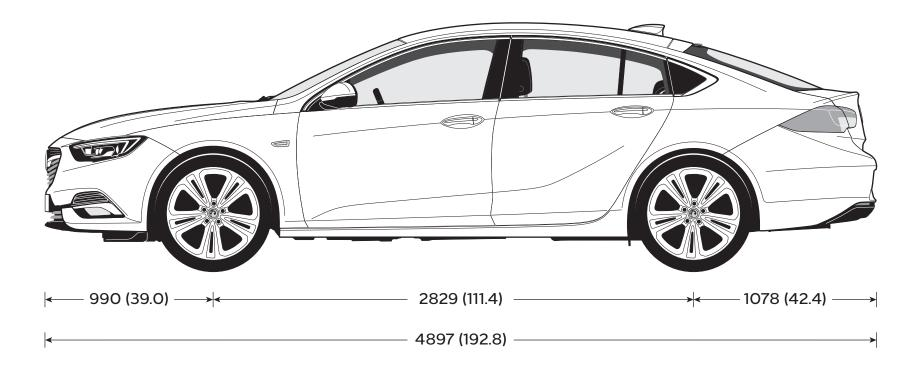
^{**}Correct at time of publication.

DIMENSIONS

Loadspace Dimensions	
Load floor length (rear seats folded)	1940 (76.4)
Load floor length (behind rear seats)	1133 (44.6)
Load area width	1030 (40.5)
Load area height	722 (28.4)
Tailgate aperture height	557 (21.9)
Luggage Capacities* litres (cu.ft.)	
Rear seat up (under luggage compartment cover)	490 (17.3)
Rear seat down (measured to roof)	1450 (51.1)



1455 (57.3)



SPECIFICATIONS

Weights and Towing Data kg

	Gross vehicle weight	Maximum towing weights Trailer with brakes (without brakes)
1.5 (140PS) Turbo	2015	1405 (700)
1.5 (165PS) Turbo	2015	1405 (700)
1.5 (165PS) Turbo automatic	2040	1405 (700)
1.6 (110PS) Turbo D ecoTEC	2035	1405 (720)
1.6 (136PS) Turbo D	2070	1405 (730)
1.6 (136PS) Turbo D automatic	2095	1300 (730)
2.0 (170PS) Turbo D	2185	1950 (750)
2.0 (170PS) Turbo D automatic	2220	1700 (750)
2.0 (210PS) BiTurbo D 4X4	2340	1805 (750)

Gross vehicle weight is the total permissible weight of the vehicle including passengers and their luggage. The maximum roof rack loading should not exceed 100kg on all models. The maximum towing weights are based on the ability of the car, with two occupants of 75kg each, to restart on a 12% gradient, which is approximately 1 in 8.3, at sea level. The permitted trailer load applies up to the specified incline and up to an altitude of 1000 metres above sea level. The permissible gross train weight decreases by 10% for every 1000 metres of additional altitude. Any extra weight, such as luggage or additional passengers, should be deducted from the maximum towing weight. With a trailer fully loaded, maximum noseweight should not exceed 60kg (90kg on 2.0 (170PS) Turbo D and 2.0 (210PS) BiTurbo 4x4 models). Always fit Vauxhall towing attachments and accessories available from your Vauxhall Retailer. They are designed specifically for Vauxhall models and carry a 12-month guarantee. During trailer towing do not exceed a maximum speed of 60mph. This speed limit is also applicable in countries with higher permitted speeds for trailer-vehicle combinations. Pay attention to the local speed limits. For trailers with low driving stability and caravans the use of an oscillation damper is strongly recommended.

SPECIFICATIONS

Transmission

Six-speed manual gearbox

Petrol engines: 1.5 (140PS) Turbo, 1.5 (165PS)

Turbo models

Diesel engines: 1.6 (110/136PS) Turbo D and 2.0 (170PS) Turbo D models

Automatic transmission with ActiveSelect®

Six-speed automatic transmission: Optional at extra cost on 1.5 (165PS) Turbo/ 1.6 (136PS) Turbo D models.

Eight-speed automatic transmission: Standard on 2.0 (210PS) BiTurbo D 4X4.

The latest generation automatic transmissions available on Insignia, incorporating Start/Stop technology, offer improved fuel economy and refinement over previous versions. On the road, a wide selection of shift patterns is adapted to the style and habits of the driver, anticipating when maximum acceleration or maximum efficiency is required. The electronic control will also adapt to the prevailing road conditions, reducing gear shifting when climbing or descending and using engine braking assistance during down changes.

The ActiveSelect® manual mode allows the gear lever to be used like a sequential manual gearbox – you simply push the lever forward or back to change up or down the gears. The eight-speed transmission includes a range of driver-selectable modes.

Four-wheel drive system

Standard on Elite Nav 2.0 (210PS) BiTurbo D 4X4, GSi Nav models. The sophisticated four-wheel drive system replaces the conventional rear axle differential with two electronically controlled clutches which allows Insignia to take advantage of the latest torque vectoring technology. This ensures that torque is directed to the wheels with the greatest grip, thus improving handling in all conditions and traction in slippery conditions.

Braking and stability

- Electronic Stability Programme (ESP)
- Cornering brake control
- Straight line stability control
- Rollover mitigation
- Drag torque control
- Hill start assist
- Anti-lock Braking System (ABS)
- Emergency brake assist
- Fading brake support
- Electronic brakeforce distribution
- Adaptive brake lights

1.5 (140PS/165PS) Turbo

Front ventilated discs: 300mm diameter Rear discs: 288mm diameter

1.6 (110PS) Turbo D

Front ventilated discs: 300mm diameter

Rear discs: 288mm diameter

1.6 (136PS) Turbo D

Front ventilated discs: 321mm diameter

Rear discs: 288mm diameter

2.0 (170PS) Turbo D

Front ventilated discs: 321mm diameter Rear ventilated discs: 315mm diameter

2.0 (210PS) BiTurbo D 4X4 (excluding GSi Nav)

Front ventilated discs: 321mm diameter Rear ventilated discs: 315mm diameter

2.0 (210PS) BiTurbo D 4X4 GSi Nav

Front ventilated discs: 345mm diameter Rear ventilated discs: 315mm diameter

Suspension

Front: Independent. Lightweight MacPherson struts with gas-pressure dampers and coil springs. Anti-roll bar.

Rear: Lightweight multi-link (FWD - 4-link; 4X4 - 5-link) with rising-rate mini-block coil springs and gas-pressure dampers. Anti-roll bar.

• GSi Nav models feature an uprated sports chassis with lower ride height and specially tuned dampers

FlexRide (Adaptive Stability Technology) system FlexRide offers drivers the choice of four distinct driving modes – Normal (default setting), Sport, Tour and Competition mode.

- Sport mode: This stiffens the car's suspension and sharpens steering and throttle responses.
 It also raises the threshold at which the ESP and traction control systems are activated, enhancing dynamic performance
- Tour mode: Ideal for long motorway journeys, the Tour mode adjusts the dampers to a softer setting to create a perceptibly smoother ride and further enhance Insignia's ride comfort
- Continuous damping control: Utilises data from up to 11 variables including acceleration, braking and cornering to constantly control the suspension for optimum stability, driver engagement and comfort. Operates in all three driving modes

Body

Aerodynamic drag co-efficient:

Cd 0.26

Steering

- Speed-sensitive electric power-assisted steering
- Turning circle (kerb-to kerb):– 11.15m (36.6ft.)

Fuel Tank Capacity

62 litres (13.6 gallons)

Adblue Tank Capacity

15 litres (3.3 gallons)

PETROL ENGINES

Engine	1.5 (140PS) Turbo with Start/Stop	1.5 (165PS) Turbo with Start/Stop	
Capacity	1490cc	1490cc	
Maximum power	140PS (103kW) @ 5600rpm	165PS (121kW) @ 5600rpm	
Maximum torque	250Nm (184 lb.ft.) @ 2000-4100rpm	250Nm (184 lb.ft.) @ 2000-4500rpm	
Configuration	4 cylinders, 4 valves per cylinder, double overhead camshafts	4 cylinders, 4 valves per cylinder, double overhead camshafts	
Fuel/induction system	Turbocharger with intercooler. Variable Valve Timing (VVT). Direct fuel injection	Turbocharger with intercooler. Variable Valve Timing (VVT), Direct fuel injection	
Emission compliance	Euro 6d-TEMP (6.2). Gasoline Particulate Filter	Euro 6d-TEMP (6.2). Gasoline Particulate Filter	
Service interval	20,000 miles or 1 year (whichever occurs sooner)	20,000 miles or 1 year (whichever occurs sooner)	

DIESEL ENGINES

Engine	1.6 (110PS) Turbo D ecoTEC with Start/Stop	1.6 (136PS) Turbo D with Start/Stop	2.0 (170PS) Turbo D with Start/Stop
Capacity	1598cc	1598cc	1956cc
Maximum power	110PS (81kW) @ 4000rpm	136PS (100kW) @ 3500-4000rpm	170PS (125kW) @ 3750rpm
Maximum torque	300Nm (221 lb.ft.) @ 2000rpm	320Nm (236 lb.ft.) @ 2000-2250rpm	400Nm (295 lb.ft.) @ 1750-2500rpm
Configuration	4 cylinders, 4 valves per cylinder, double overhead camshafts	4 cylinders, 4 valves per cylinder, double overhead camshafts	4 cylinders, 4 valves per cylinder, double overhead camshafts
Fuel/induction system	Turbocharger with intercooler. Common rail fuel injection	Variable geometry turbocharger with intercooler. Common rail fuel injection	Variable geometry turbocharger with intercooler. Common rail fuel injection
Emission compliance Euro 6d-TEMP (6.2). Diesel Particulate Filter		Euro 6d-TEMP (6.2). Diesel Particulate Filter	Euro 6d-TEMP (6.2). Diesel Particulate Filter
Service interval	20,000 miles or 1 year (whichever occurs sooner)	20,000 miles or 1 year (whichever occurs sooner)	20,000 miles or 1 year (whichever occurs sooner)

Engine	2.0 (210PS) BiTurbo D with Start/Stop	
Capacity	1956cc	
Maximum power	210PS (154kW) @ 4000rpm	
Maximum torque	480Nm (354 lb.ft.) @ 1500rpm	
Configuration	4 cylinders, 4 valves per cylinder, double overhead camshafts	
Fuel/induction system	Two stage turbocharger with intercooler. Common rail fuel injection	
Emission compliance	Euro 6d-TEMP (6.2). Diesel Particulate Filter	
Service interval	20,000 miles or 1 year (whichever occurs sooner)	

ACCESSORIES

CHILD SEATS ¹	Total (inc. VAT)
BABY-SAFE ² – 0-13kg/birth to 15 mc – ISOFIX base DUO ISOFIX ² – 9-18kg/9 months to 4 with top tether kit	£244
KID ² – 15-36kg or 4 to 12 years	£168
INTERIOR	
Cupholder insert – Tissue – Notepad – Make-up	£17 £17 £17
SAFETY	
 Parking sensors four fully flush front bumper mounts sensors four fully flush rear bumper mounts sensors Rear view camera Safety Pack – first aid kit, hi-visibility and small warning triangle Warning triangle – Small 	£317 ed £336 £275
Warning triangle – Large First aid kit Hi-visibility vest	£20 £15 £9

FLEXCONNECT RANGE	Total (inc. VAT)
FlexConnect bracket	£22
FlexConnect hook	£32
FlexConnect coat hanger	£34
FlexConnect folding table	£77
FlexConnect iPad Mini cradle	£109
FlexConnect iPad (1-4) cradle	£118
FlexConnect iPad Air cradle	£117
FlexConnect Samsung Galaxy cradle	£107
PRACTICAL	
Spare bulb kit³	£39
Spare bulb kit (white)³	£20
Stretch tow rope – 3000kg	£36
Privacy Shades (rear and rear side wi	ndows) £94
PROTECTION	
Rubber floor mats – set of four	£51
Velour floor mats – set of four	£55
Economy floor mats – set of four	£45
Cargo liner – reversible	£92
Cargo net - horizontal	£46
Mudflaps	
– front	£51
- rear	£51
Door mirror caps	
- Carbon	£134
- Aluminium	£229
Bumper load protection film	£98

TRANSPORT SYSTEMS	Total (inc. VAT)
Roof base carrier	from £180
Roof carriers (requires base carrier)	
Bike roof carrier - Thule Freeride 532	£78
Surf board roof carrier – Thule 833	£82
Kayak roof carrier – Thule 837	£172
Ski roof carrier – up to 4 pairs	
Thule 7324	£161
Ski roof carrier – up to 6 pairs	
Thule 7326	£190
Hard shell roof boxes (requires base	carrier)
Thule Ocean 80	
(320 litre/1330 x 860 x 370mm)	£154
Thule Ocean 200	
(450 litre/1750 x 820 x 450mm)	£323
Thule Motion 800	
(460 litre/2050 x 840 x 450mm)	from £463
Thule Touring 200	
(400 litre/1750 x 820 x 450mm)	£338
Thule Touring 700	6564
(430 litre/2320 x 700 x 420mm)	£384
Tow bar carrier system	
Fixed tow bar	£478
Detachable tow bar	£571

STYLING	Total (inc. VAT)
Door sill plates	£40
Stainless steel pedal covers	
– manual	£23
– automatic	£21
Rear Spoiler	£266
ALLOY WHEELS (set of four with centre caps) ⁴	
18-inch High Gloss Black	£1,329

Please note: Prices shown are fully fitted and painted, where applicable and include VAT. Please check with your local Vauxhall Retailer for details. It is advisable to ensure your insurance policy is adequate to cover additional fitted accessories. Prices correct at time of publication.

⁴Different tyres and locking wheel bolts/nuts may be required at extra cost. Price excludes new tyres and locking wheel bolts/nuts, includes static wheel balancing.

COMPANY CAR DRIVER AND FLEET INFORMATION

Design and Tech Line Nav High Spec Low P11D

Specifically developed for businesses and company car drivers alike, our Design and Tech Line Nav models are seriously fit for Fleet.

Design models all feature very low P11D values, generous standard specification, including Sat Nav on Design Nav models, and a choice of high tech ecoTEC engines for great fuel economy and low emissions.

For even more standard specification, step up to our Tech Line Nav range. Again you are guaranteed low P11D values, plus great standard kit including Sat Nav, Bluetooth®, USB connection, aux-in socket and digital radio.

With Design and Tech Line Nav you can take for granted low Whole Life Costs and low company car driver taxation.

Company Car Driver Free 3 Day Test Drive

Our free* 3 Day Test Drive programme is open to all Company Car Drivers which allows you to choose any model in the current Vauxhall line-up (exclusions apply). With full insurance cover provided, it gives you a meaningful length of time to make an informed decision about your next company car.

Search Vauxhall 3DTD to book your FREE* test drive or click the link the below:

Vauxhall 3 Day Test Drive

*The free 3 Day Test Drive programme is open to Company Car Drivers and Fleet Decision Makers. Available for UK Mainland only. Terms and conditions apply. Full terms and conditions can be found at vauxhallfleet.co.uk/testdrive/index/terms.

Benefit in kind company car taxation[†]

The car benefit charge will be the car's list price (including VAT, options and accessories fitted, delivery to Retailer and number plates, but excluding Vehicle Excise Duty and new vehicle first registration fee) multiplied by the percentage charge for the CO₂ emissions band in which the car falls (see table opposite). Multiply this figure by your personal income tax rate (20%†† for Basic Rate, 40%†† for Higher Rate) to calculate your annual benefit in kind tax liability.

Example:

Insignia Tech Line Nav 1.6 (110PS) Turbo D ecoTEC Grand Sport (CO₂ emissions 106g/km)

£23,505.00
(£170.00)
(£55.00)
£23,280.00
£605.00
£23,885.00
%) £6,927.00
year)
£1,385.40
£2,770.80

[†]Please note this Price Guide provides taxation information as a guide only. Vauxhall does not provide taxation guidance. Drivers should always take professional advice on their own tax position.

BIK FOR SCOTTISH RESIDENTS

Effective 6 April 2018 the Scottish Government have introduced their own BIK taxation structure. This only applies to Company Car Drivers that are Scottish taxpayers. HMRC will determine whether or not an individual is a Scottish taxpayer based on where their main place of residence is.

The BIK rates for Scotland are:

- Over £12,500-£14,549 Starter Rate 19%
- Over £14,549-£24,994 Basic Rate 20%
- Over £24,994-£43,430 Intermediate Rate 21%
- Over £43,430-£150,000 Higher Rate 41%
- Above £150,000 Top Rate 46%

Benefit in kind company car taxation table

CO ₂	Percentage of cars price to be taxed	
emissions in grams per kilometre	Non-Diesel [‡] 2019-20 tax year	Diesel ^{‡‡} 2019-20 tax year
Up to 50	16	20
51-75	19	23
76-94	22	26
95-99	23	27
100-104	24	28
105-109	25	29
110-114	26	30
115-119	27	31
120-124	28	32
125-129	29	33
130-134	30	34
135-139	31	35
140-144	32	36
145-149	33	37
150-154	34	37
155-159	35	37
160-164	36	37
165-169	37	37
170-174	37	37
175-179	37	37
180 and above	37	37

[‡]Also applies to diesel vehicles that meet the Real Driving Emissions Step 2 (RDE2). ^{‡‡}Applies to vehicles that do not meet the Real Driving Emissions Step 2 (RDE2).

To calculate your own personal liability, search: Vauxhall BiK, or click the link below: Vauxhall BiK Tool

Fleet Toolbox

Discover the facts in our online Toolbox for both Company Car Drivers and Fleet Decision Makers. The Fleet Toolbox has a host of useful calculators, comparators, interactive listings and information.

Search Vauxhall Fleet Tools or click the link below: Vauxhall Fleet Tool Box

Contact Vauxhall Fleet

Please contact one of our dedicated sales teams who will be happy to help with your particular enquiry.

Company Car Drivers

Call: **0345 111 2020**

Email: company-car@vauxhallinfo.co.uk

Telephone lines are open

- Monday to Friday 8:00am-9:00pm
- Saturday and Sunday 9:00am-6:00pm

Fleet Decision Makers

Depending on the size of your fleet of vehicles, we have a dedicated team to handle your enquiries. The lines are open Monday to Friday excluding Bank Holidays.

1-24 vehicles

Call: **0845 076 2254** (8:30am-5:00pm)

25+ vehicles

Call: **0330 587 8222** (8:30am–5:00pm) Email: **vauxhallfleet@vauxhall.co.uk**

Special Vehicles (Police, Fire and Ambulance)

Call: **01582 409999** (8:30am-5:00pm)

Email: vauxhallspecialvehicles@vauxhall.co.uk

For more information visit www.vauxhall.co.uk/fleet

^{††}Excludes residents of Scotland.

FURTHER INFORMATION

On-the-road prices

To eliminate uncertainty about hidden costs when buying a new car, Vauxhall publishes onthe-road recommended retail prices (RRP) and these are shown in the pricing tables within this price guide. These prices include VAT, number plates and delivery to Retailer of £700.00 (including £116.67 VAT), 12 months' Government Vehicle Excise Duty (see opposite for details) and the DVLA new vehicle first registration fee of £55.00.*

Please note: The on-the-road recommended retail price (RRP) does not include fuel supplied by the Retailer, motor insurance or any other goods or services supplied by agreement between the Retailer and the customer.

Price protection

Order a new Vauxhall for build in the current model year (as confirmed by your Retailer) for delivery no more than three months in advance and the price you are quoted is the price you pay. This is irrespective of any subsequent price rises between placing your order and delivery of your new car, but you must take delivery as soon as the car is available. Vauxhall Motors Limited is not liable for price adjustments caused by Government changes in the rate of VAT (currently 20%), Vehicle Excise Duty, DVLA new vehicle first registration fee or by any other applicable legislation or regulations.

Free2Move Lease

Whether you're a big company or a small business looking for vehicle financing, Free2Move Lease, our business finance specialists, can deliver exactly what you need.

Free2Move Lease is one of the UK's largest leasing companies and is also a member of the British Vehicle Rental and Leasing Association (BVRLA).

With over 60,000 vehicles in the Free2Move Lease portfolio, Free2Move Lease is able to offer competitive vehicle solutions. In addition, Free2Move Lease also offer innovative connected management of servicing and maintenance.

For further information, please contact your local Vauxhall Retailer or visit www.vauxhall.co.uk/offers

In the event of an accident

Vauxhall Accident Management helps keep you mobile following an accident. Benefits include vehicle recovery, Vauxhall-approved repairs and contacting your insurer. For more details, visit www.vauxhall.co.uk/AccidentManagement

Vehicle Excise Duty

The amount of Vehicle Excise Duty (road fund licence) payable on new cars varies depending on the level of carbon dioxide (CO₂) emissions produced by the vehicle. CO₂ emissions are measured in grams per kilometre (g/km) travelled and divided into 13 charging bands shown in the table opposite.

A 'first year rate' of Vehicle Excise Duty is payable on all new cars and in subsequent years the amount payable reverts to the 'standard rate'. From 1 April 2017 the breakpoints for each of these bands have been revised. Also, for vehicles with a list price over £40,000, including factory-fitted options, an additional £320 is payable for the first five years of standard rate payments.

Vehicle Excise Duty*

	CO ₂ emissions	P *****		
Band	in grams per kilometre	Petrol#	ear rate Diesel [†]	Standard rate
Α	0	£O	£O	£O
В	1–50	£10	£25	£145
С	51-75	£25	£110	£145
D	76-90	£110	£130	£145
E	91–100	£130	£150	£145
F	101–110	£150	£170	£145
G	111–130	£170	£210	£145
Н	131–150	£210	£530	£145
1	151–170	£530	£855	£145
J	171–190	£855	£1,280	£145
K	191–225	£1,280	£1,815	£145
L	226–255	£1,815	£2,135	£145
М	over 255	£2,135	£2,135	£145

^{*}Correct at time of issue.

^{*}Also applies to diesel vehicles that meet the Real Driving Emissions Step 2 (RDE2).

[†]Applies to vehicles that do not meet the Real Driving Emissions Step 2 (RDE2).

FURTHER INFORMATION

Customer Care Commitment

For added peace of mind, Vauxhall has an innovative Customer Care Commitment that offers the following:

- Three-year vehicle warranty consisting of a oneyear/unlimited mileage manufacturer's warranty and a second and third year manufacturer's warranty with a 60,000 miles limitation
- Vauxhall Assistance for 12 months from first registration
- Six years' body panel anti-perforation warranty

Please note: Warranty is only available on vehicles sourced from Vauxhall Motors Limited. Terms and conditions apply – please see your Vauxhall Retailer for details.

Vauxhall Assistance

Vauxhall Assistance is provided automatically with every new Vauxhall for 12 months from first registration and covers everything from accident assistance, roadside recovery and 'at home' service to flat tyres. With Vauxhall Assistance help is literally just a free* phone call away, 24 hours a day, 365 days a year!

Protecting the environment

Vauxhall's commitment to the environment is demonstrated by our products' many environmental awards. For even more information on Vauxhall's efforts to achieve an environmentally sustainable future, and how to dispose of your end-of-life vehicle, see www.vauxhall.co.uk/recycling

Vauxhall Care

This all-inclusive service package is available on Vauxhalls under 10 months old (from date of first registration).

This package offers complete peace of mind for the first 3 years of your Vauxhall's life with fixed monthly payments for the plan duration.

- 3 years' Vauxhall servicing covers first, second and third annual services. Including a brake-fluid change in the second service
- 2 years' Vauxhall Roadside Assistance
- first year from us
- First years' MOT** free of charge by your local Vauxhall Retailer

For full terms and conditions and to sign up, visit: vauxhall.co.uk/vauxhallcare

Vauxhall Service Club

Vauxhall Service Club is available for all Vauxhall owners, and it's free to join. Members benefit from the following:

- 15% off Vauxhall Approved Accessories
- Vauxhall's aged 2-3 Years = 15% off parts and labour
- Vauxhall's aged over 3 Years = 25% off parts and labour
- Half price MOT's (NI excluded)
- Free pre-MOT test inspection (NI only)
- Fixed price AdBlue Refills
- Car = £14.99
- Van = £24.99
- Access to the Vauxhall Accident Management Programme
- Online service booking available 24/7 with servicing appointments available within 3 days – Book Online
- Collection and delivery/onward mobility options
- Complimentary 'Wash and Vac' with all routine services[†]
- Vauxhall trained technicians
- Genuine Vauxhall parts
- Minimum 12 months warranty on parts and labour
- Regular newsletters with exclusive offers, discounts and competitions

Terms and conditions apply. To join visit: vauxhall.co.uk/serviceclub

Vauxhall Insurance with added reassurance

Comprehensive cover – Summary of benefits

- Competitive premiums
- Repairs by a Vauxhall-trained technician
- Genuine Vauxhall parts, guaranteed for five years when we repair your car within our Approved Repairer Network
- Free courtesy car as standard when using an Approved Repairer^{††}
- 24 hour claims helpline
- Personal Accident benefit
- Cover for audio equipment
- Windscreen cover

Call for a quote on 0330 678 1130[‡]

For more product information

For further information on the Vauxhall range or location of your nearest Vauxhall Retailer please call **0345 600 1500**. Alternatively, details can be found on our website at vauxhall.co.uk

^{*}Mobile phone users will be charged at their standard tariff.

^{**}First years' MOT is not available for Northern Ireland.

[†]Participating Retailers only.

^{††}Should your car need repairing following an accident we provide a courtesy car (subject to availability) for the duration of the repair. Only genuine Vauxhall parts are used. Terms and conditions apply.

[‡]Calls may be recorded. Vauxhall Insurance Services is a trading name of Europa Group Limited which is authorised and regulated by the Financial Conduct Authority. Europa Group Limited's Financial Services Register number 309794. Registered as a limited company in England and Wales No 03279177. Registered Office: Europa House, Midland Way, Thornbury, Bristol, BS35 2JX.

Take the next step:









Join us online:

Discover the full Vauxhall range at vauxhall.co.uk >

Privacy Policy: For full details please visit vauxhall.co.uk/privacy

The invoice price, including delivery to Retailer, factory-fitted options, accessories fitted by the Retailer and number plates, is subject to VAT. Some feature descriptions in this guide may refer to, and some illustrations may show, optional equipment not included in the standard delivery. The information contained in this guide was accurate at the time of publication. We reserve the right to make changes in design and equipment. Please note that Vauxhall Retailers are not the agents of Vauxhall Motors Limited and are not authorised to bind Vauxhall Motors Limited by any specific or implied undertaking or representation. It is advisable to ensure that your motor insurance policy provides adequate cover for additional fitted options and accessories. The colours in this guide are only approximate actual colours. Illustrated optional equipment is available at extra charge. Availability, technical features and equipment provided on our vehicles can vary by model. For precise information on the equipment provided on our vehicles, please contact your local Vauxhall Retailer.

