### Trust Vauxhall

### Protecting the environment

Vauxhall's commitment to the environment is demonstrated by our products' many environmental awards, won both through the use of more recycled materials and by becoming cleaner and more efficient. For information on Vauxhall's efforts to achieve an environmentally sustainable future, see www.vauxhall.co.uk/recycling

### Fleet Customer Services

Our dedicated support services for fleet managers includes factory demonstrators and information on whole life costs, company car and van taxation and finance. For further information please call 0870 010 0651.

### Sureguard protection

Sureguard Assistance offers the benefits of Vauxhall Assistance for three years from first registration, while Sureguard Warranty also provides a parts and labour warranty for high-mileage or long-term owners. For details contact your local Vauxhall retailer or call 0870 752 7020.

### **Business Lease**

Business Lease, from GMAC, offers the versatility of a purchase-based finance plan, while making the most efficient use of tax and cash-flow benefits for VAT-registered business users. It's available for all Vauxhall Commercial Vehicles up to 12 months old and offers highly flexible term lengths, variable deposits and a choice of payment profiles. Ask your retailer for full details.

### **Business First**

Available to business users only. Business First enables you to drive a new vehicle without a large, initial financial outlay. You pay to use the vehicle, not to own it. The vehicle is provided over a predetermined period, and when that period comes to an end the vehicle is returned. Ask your retailer for full details.

### Servicing and maintenance

The best way to maximise the performance and reliability of your Vauxhall is to have all routine servicing and maintenance carried out at a Vauxhall Commercial Vehicle retailer. There are over 200 light commercial vehicle and 120 heavy commercial vehicle retailers nationwide.

### In the event of an accident...

Vauxhall Accident Support helps keep you mobile following an accident. Benefits include scene-ofaccident advice, message service, assistance with claims and vehicle recovery. Call 0800 010 304 for a free driver's pack.

### Premier Service Centres

Our Premier Service Centres feature a guaranteed same day repair service (provided the parts are in stock) and an appointment-free service for diagnosis and repairs taking less than 90 minutes. All repairs are carried out within 24 hours of diagnosis, while suitable alternative transport can be arranged to keep you mobile.\*

\*= Terms and conditions apply.

### For more information...

For a brochure on any Vauxhall model (up to a maximum of three per caller) or location of your nearest retailer, call 0845 600 1500.

Alternatively, details can be found on our website at: www.vauxhall.co.uk



- 100 Rebate Points worth £100 when you use The GM Card for the first time
- Rebate Point saving is on top of any discount or offer negotiated with the Retailer
- Earn 3 Rebate Points (£3) for every £100 you spend

Typical 14.9% APR variable


To apply call **0845 746 2777** or visit www.gmcard.co.uk.

For a copy of this brochure in large print, Braille or on audio CD, please call 01908 553053 (Mon - Fri 09.00 - 17.00), or via our textphone service on 18001 08456 785 785.

The GM Platinum Card is issued by HFC Bank Limited and is available to persons aged 18 years or over and resident in the UK (or 21 and over in the Channel Islands) and is subject to status and conditions. Written quotations are available upon request from The GM Platinum Card, PO Box 3615, Birmingham B3 2RJ. The typical APR quoted is the rate for new customers. \*Rebate Points are earned on purchases using The GM Platinum Card. Rebate Points are not earned on Balance Transfers or Cash Advances. You earn money off a new Vauxhall/Saab by accumulating Rebate Points under the Rebate Points Programme. Vauxhall Motor's Ltd is solely responsible for the operation of the Rebate Points Programme, which is subject to the Rebate Points Programme Rules. You can redeem up to 2500 Rebate Points subject to the Model Line Maximum which will vary in amount in relation. to different Vauxhall/Saab vehicle model lines and unlimited Partner Points. Rebate Points and unlimited Partner Points are redeemable as discounts on a new Vauxhall/Saab vehicle and must be redeemed four years from the issue date. Rebate Points may not be redeemed by Motability Contract Hire customers. The GM Card' is a trading name and style of both HFC Bank Limited and Vauxhall Motors Ltd. HFC Bank registered in England No. 1117305. Registered Office: North Street, Winkfield, Windsor, Berkshire SL4 4TD is authorised and regulated by the Financial Services Authority. Member HSBC 👁 Group. HFC Bank Limited is not a member of the same group of companies as Vauxhall Motors Ltd, Saab GB Limited or GMAC (UK) plc. Vauxhall Motors Ltd, Registered Office. Griffin House, Osborne Road, Luton, Bedfordshire LU1 3YT. Registered in England number 135767. - CN6/0987.

Every effort has been made to ensure that the contents of this publication were accurate and up-to-date at the time of going to press (August 2007). Vauxhall vehicles are equipped with components manufactured by various General Motors operating units and outside suppliers. The Company reserves the right to alter specifications and withdraw products from sale without notice. Any such alterations will be notified to Vauxhall retailers at the earliest opportunity, please consult your local retailer for the latest information. The specifications detailed within this brochure are not necessarily applicable to alternative models such as Special Editions. Details of any such models will be contained in specific literature or found on the Vauxhall website. Please note that Vauxhall retailers are not the agents of Vauxhall Motors Limited and are not authorised to bind the Company by any specific or implied undertaking or representation. It is advisable to ensure that your motor insurance policy provides adequate cover for additional fitted options and accessories. As part of Vauxhall's policy of environmental care. this brochure is printed on paper manufactured using Elemental Chlorine Free pulps from specially farmed, sustainable timber resources. All rights reserved. No part of this publication may be reproduced in any form or by any means, without the prior written permission of Vauxhall Motors Limited.







# THE WHEELS OF BUSINESS

Dynamics 8

Loadspace (10)-

Efficiency (12)

Interior, safety and security 14

. . (1

Sportive models (18)

Options and accessories (20)—

Colours and trims (22)

Equipment and technical data (24)—

Whatever your load, Vauxhall Commercial Vehicles are designed to help you deliver a top quality job. For small loads, our light commercial vehicle range – New Corsavan, New Astravan and Combo – offers gross vehicle weights from 1615kg to 1995kg, superb reliability and the lowest possible running costs allied to a comprehensive three year/60,000 mile warranty.

Moving up a division, our medium and heavy vans, New Vivaro and Movano, have gross vehicle weights ranging from 2770kg to 3500kg. A wide range of payload, wheelbase, roof height, door and engine configurations allow you to tailor your panel van to meet your specific operating needs. In addition, there are a variety of specialist conversions available for both Vivaro and Movano, providing practical solutions for a host of transportation requirements. Vivaro and Movano also offer high driver comfort, outstanding load-carrying capacity and a three year/100,000 mile warranty.

Astravan is already proving successful, recently winning 'Testers Choice' in the light van category at the 2007 *Commercial Motor* magazine awards as well as 'Best Van under 2.2 tonnes' at the 2007 *Fleet News* awards. 2006 saw it voted best in class in the AA/ALD MPG Marathon and also 'Editor's Choice 2006' in the *What Van*? magazine awards.

You can also rely on the fact that Vauxhall's nationwide network of retailers will meet all your servicing and maintenance needs. To minimise downtime, there is a growing network of Premier Service Centres, providing a fast, efficient repair service at times to suit you.









# ASTRAVAN THE ULTIMATE DRIVERS' VAN





With all-new styling, it looks better than a van should. With new engines and transmissions, it performs better than a van should. And with a dynamic new chassis and more interior comfort, it drives better than a van should, too. But with even more carrying capacity and flexibility at the business end, it's exactly as a van should be. Astravan. Club or Sportive models. The ultimate drivers' van.

### **COMMERCIAL MOTOR SAID...**

'... initial impressions are that Vauxhall has a sure-fire winner that is in a class of its own.' AUGUST 2006







Max. load floor length 2.68m with Flex bulkhead



20,000 mile/1-year service intervals



Max. volume 1.58m<sup>3</sup>





warranty



# **DYNAMICS**

Body-lock seatbelt pretensioners Twin front airbags Anti-lock Braking System (ABS) Emergency Brake Assist (EBA) Electronic Stability Programme-plus (ESP-plus) (standard on 1.9CDTi models, optional on all others) 16-inch Structure wheels (Sportive)

16-inch twin-spoke alloy wheels (optional)\* 17-inch alloy wheels (Sportive SE) Dark-tinted rear window (Sportive and SE)

Body-colour door mirrors, door handles and side-protection mouldings (Sportive and SE)

\*Not available on Sportive SE.

There's no doubt that it looks good, and it's great to drive too. But don't let that distract you. Astravan is solid and dependable with a high level of safety and the load carrying capacity to handle the toughest assignments.





### **COMMERCIAL MOTOR SAID...**

'A thorough drive around Snowdonia showed that all Astravan variants have outstanding handling.'

AUGUST 2006





### DYNAMIC CHASSIS

With precise power steering, genuine ride comfort and incredible agility, it's no surprise Astravan drives more like a car than ever before. Yet the chassis is specially tuned to the hardworking demands of everyday van life.

### GREAT LOOKS

Beautifully styled from every angle, Astravan's sharp, modern lines make a positive statement about any business. Sportive and SE models add extra visual appeal with body-colour door handles, mirrors and side-protection mouldings plus a dark-tinted rear window.

### MUST-HAVE SAFETY

Astravan provides a safe working environment with front airbags, body-lock seatbelt pretensioners and ABS braking as standard. 1.9CDTi models also feature ESP-plus, helping you retain control of the van in emergency situations.

Like never before, Astravan proves that it's not just about what you carry, it's how you carry it – allowing you to choose the right combination of high payload, flexible space and easy loading to suit your particular needs.

The Astravan load compartment provides 1.58 cubic metres of highly versatile loadspace with up to 650kg maximum payload. The optional Flex bulkhead with fold-flat passenger seat extends maximum load floor length from 1.82 to 2.68 metres.

Easy loadability has always been a Vauxhall commercial vehicle strength. And Astravan's high-lift tailgate reveals a low loading height, a high, wide loading aperture, and a load area that is longer (1.82m), taller (0.90m) and wider (1.38m) than before.

A standard half-height steel bulkhead and half-height plastic sidewall panelling provide valuable protection against shifting loads. In addition, six load restraint lashing eyes allow you to secure your load, avoiding potential damage.





| LOADSPACE DIMENSIONS*                | mm   | inches |
|--------------------------------------|------|--------|
| Max. tailgate aperture height        | 766  | 30.1   |
| Max. tailgate aperture width         | 1024 | 40.3   |
| Maximum load area height             | 900  | 35.4   |
| Maximum load area width              | 1376 | 54.2   |
| Width between wheel arches           | 1103 | 43.4   |
| Load floor length                    | 1825 | 71.8   |
| Load floor length with Flex bulkhead | 2680 | 105.5  |
| Flex bulkhead aperture width         | 531  | 20.9   |
| Flex bulkhead aperture height        | 276  | 10.9   |
| Loading height (unladen)             | 591  | 23.3   |
| LOADSPACE VOLUME                     | cu.m | cu.ft  |
| All models (VDA method)              | 1.58 | 55.8   |
|                                      |      |        |

<sup>\*</sup>Please refer to pages 29-30 of the Specification section for more detailed loadspace, weight and towing data.









# LOADSPACE

- High-lift tailgate 1.58cu.m loadspace volume Up to 650kg payload Low loading height (591mm) Half-height sidewall protection panelling Illuminated load area Load restraint lashing eyes Half-height steel bulkhead Flex bulkhead with fold-flat passenger's seat (optional on Club)
- Upper load restraint mesh (optional, illustrated on page 10) Roof rails (standard on Sportive and SE, optional on Club) Unglazed tailqate (optional, illustrated on page 10)

Astravan works as hard for your bank balance as it does for your business. The wide choice of efficient petrol and common rail turbo diesel engines match high fuel economy with extended service intervals for low running costs.



### WHAT VAN? SAID...

'We tried the 1.3CDTi and we remain mightily impressed with this little engine.' **SEPTEMBER 2006** 



### COMMON RAIL DIESELS

Astravan comes with a choice of four high-torque, high-economy common rail, turbo diesel engines - 1.3CDTi 16v, 1.7CDTi 16v, 1.9CDTi (120PS) or 1.9CDTi 16v (150PS). All diesel engines are matched to a manual six-speed gearbox as standard, whilst the 1.9CDTi (120PS) can also be specified with an optional six-speed automatic.

### EFFICIENT PETROL ENGINE

The 1.4i 16v with five-speed manual, provides 90PS and 125Nm of torque for high flexibility and pulling power, whatever your load. Twinport variable induction ensures both exceptional performance and great fuel economy too.

### LOW RUNNING COSTS

Commercial vehicle operators understand why we keep Astravan running costs low. Service intervals extend to 20,000 miles/one-year, plus there's a three-year/ 60,000 mile manufacturer's warranty.



mile warranty





# **EFFICIENCY**

- 1.4i 16v petrol (90PS) 1.3CDTi 16v turbo diesel (90PS) 1.7CDTi 16v turbo diesel (100PS) 1.9CDTi turbo diesel (120PS)
- 1.9CDTi 16v turbo diesel (150PS) (Sportive SE models only) | Five-speed manual gearbox (1.4i 16v) | Six-speed manual gearbox (all diesel models)
- Six-speed automatic (optional on 1.9CDTi 120PS) | One-year unlimited mileage manufacturer's warranty
- Second and third year no-fee customer option warranty up to 60,000 miles





# **RELAXED AND SECURE**

| Electric front windows | Driver's seat height adjuster | Reach and rake adjustable steering column | CD 30 stereo radio/CD player | CD 70 stereo radio/CD with MP3 format/satellite navigation system (optional) | Sports-style seats with lumbar adjustment (Sportive and SE) | Sports leather steering wheel (Sportive and SE) | Matt chrome-effect finish for facia and instruments (Sportive and SE) | Air conditioning (standard on Sportive and SE, optional on Club) | Door pockets | Electronic engine deadlock immobiliser | Remote control central deadlocking | Remote control security alarm system (optional)

When you're spending a long day on the road, it's good to know that Astravan is spacious, comfortable and easy to drive. But it's also reassuring to know that Astravan offers a high level of safety and security faeatures as standard.

Our new auxiliary-in socket is available when optional CD 70 audio unit is specified, allowing you to play tracks directly from your personal MP3 player.





Sportive and SE models feature lumbar adjustment on sports-style seats.

### RELAXING CABIN

The Astravan interior has a brighter, fresher look with more comfort and practicality, too. With a height-adjustable driver's seat and an adjustable steering column – plus sports-style seats with lumbar adjustment on Sportive and SE models – the perfect seating position is easy to find.

### **GREAT FEATURES**

Astravan's features, such as electric windows, stereo CD player and adjustable seats, really make a difference out on the road. And on Sportive and SE models you also get electrically adjustable and heated door mirrors, air conditioning and leather-covered sports steering wheel.

### PEACE OF MIND

A high level of easy-to-use security features is important to every van user. Astravan's remote control central deadlocking, engine deadlock immobiliser and optional security alarm system ensure high levels of protection for your van and its cargo.

### **VAN USER SAID...**

Optional satellite navigation

system with colour monitor.

'Astravan is known in the trade as "the driver's van" – and behind the wheel you quickly understand why.'
SEPTEMBER 2006







# CLUB

Choice of engines/transmissions: 1.3CDTi 16v diesel/six-speed, 1.7CDTi 16v diesel/six-speed, 1.9CDTi (120PS) diesel/six-speed (automatic model also available) and 1.4i 16v petrol/five-speed Driver's and passenger's airbags Anti-lock Braking System (ABS) Electric windows Remote control central deadlocking Steering column adjustable for reach and rake Driver's seat height adjuster CD 30 stereo radio/CD player Half-height steel bulkhead Upper load restraint mesh (optional)



The spacious and comfortable Club interior is trimmed in hardwearing Alpha cloth.

Electrically operated front windows with safety auto-reverse and one-touch facility are standard.



Astravan Club offers a superb package of comfort, convenience and safety features that defy its highly competitive pricing. The wide engine choice – petrol and common rail diesel – plus extensive option and accessory choices make it easier than ever to tailor your model to your unique operating needs.

A high quality stereo radio/ CD player featuring 17 watts per channel is standard on Club models. A radio/CD player with six-disc autochanger and a radio/CD player with satellite navigation are available at extra cost.



### **SPORTIVE**

Astravan Sportive makes a serious style statement for the image-conscious business. The matt chrome-effect interior trim, sports-style seats and air conditioning all look and feel great. But don't forget its appetite for hard work with three powerful common rail turbo diesels and payloads of up to 647kg.

### Additional features over and above Club model include:

- Choice of diesel engines: 1.3CDTi 16v, 1.7CDTi 16v and 1.9CDTi (120PS)
- Six-speed transmission\*
- Sports-style seats with lumbar and height adjustment
- Leather-covered sports steering wheel
- Matt chrome-effect centre console
- Matt chrome-effect inserts on facia and doors
- CD 30 stereo/CD player
- Air conditioning
- Dark-tinted rear window
- Twin electrically adjustable/ heated door mirrors
- I Roof rails
- I 16-inch Structure wheels
- Body-colour door mirrors, door handles and side-protection mouldings

\*Automatic also available on 1.9CDTi (120PS)





Sportive models feature Silver Alpha cloth seat trim with matt chrome-effect inserts on facia and doors.

Sportive models feature chrome-effect edging on instruments.



### SPORTIVE SE

Astravan Sportive SE builds on the Sportive model's inherently sporty character. Distinctive side sills and 17-inch alloy wheels give it even more punch in the style department, complementing Sportive's proven blend of body-colour detailing and two-coat metallic or pearlescent paint.

ESP-plus provides a safer, more dynamic chassis performance while a 150PS 1.9CDTi 16v common rail turbo diesel unit delivers genuine driver appeal alongside serious load-carrying potential.

### Additional features over and above Sportive model include:

- 1.9CDTi 16v (150PS) engine
- Body-colour front lower spoiler, rear roof spoiler, lower rear skirt and side sills
- Body-colour rear bumper protection inserts
- Lowered sports suspension
- 17-inch alloy wheels with 215/45 R 17 tyres
- Silver alloy-effect roof rails
- | Front fog lights
- | Electronic Stability Programme-plus (ESP-plus) and Traction Control





Sportive SE's rear styling maintains the unmistakeably sporty effect and introduces a little more excitement. Highlights include silver alloy-effect roof rails, body-colour lower rear skirt (not shown) and rear roof spoiler.



Sportive

# **OPTIONS AND ACCESSORIES**

Vauxhall options and accessories are all about choice – selecting your New Astravan then personalising it to suit the way you work. There's a choice of factory-fitted options and a huge range of retailer-fit accessories. You can also choose styling products from the auto design specialist Irmscher International. For further information please ask your Vauxhall Commercial Vehicle retailer for more details.

Satellite navigation system with colour monitor.



### OPTION PACKS

### Interior Pack

- > Cigar lighter and ashtray
- > 12-volt electrical accessory socket in load area

### Intelligence Pack

- > Multi-function trip computer
- > Rain-sensitive windscreen wipers
- > Anti-dazzle rear-view mirror
- > Automatic lighting control

### Winter Pack\*

- > Heated seats
- > Headlight washers
- > Front fog lights
- \* Not available on SE

Twin-spoke alloy wheels.






### INDIVIDUAL OPTIONS

- > Electronic Stability Programme-plus (ESP-plus) with traction control (standard on 1.9CDTi models)
- > 16-inch twin-spoke alloy wheels
- Satellite navigation system with colour monitor
- > Remote control ultrasonic security alarm system
- Mobile phone system with Bluetooth® (does not include phone or cradle)
- > Cruise control
- > Upper load restraint mesh
- > Flex bulkhead with fold-flat passenger's seat
- Air conditioning (standard on Sportive and SE models)







Rear parking distance sensors.



Load floor restraint net

## irmscher

Developed in conjunction with auto design specialists Irmscher International, a range of styling accessories are available to enhance and help personalise your New Astravan.

- > Interior styling
- > Exterior body styling
- > Styling pack
- > Sports silencer
- > Alloy wheels

▼ Irmscher rear roof spoiler.



Mudflaps.

Model illustrated features Flex bulkhead with fold-flat passenger's seat





Flame Red

Glacier White

Royal Blue

TWO-COAT METALLIC









Moonland

Star Silver

Silver Lightning

Metro Blue

TWO-COAT PEARLESCENT





Panacotta







Peacock

Ultra Blue

# **COLOURS AND TRIMS**

Top: Alpha cloth trim. Bottom: Silver Alpha cloth trim.



Due to the limitations of the printing process the colours reproduced may vary from the actual colour. As a result they should be used as a guide only.

All Vauxhall Commercial Vehicle retailers have a comprehensive showroom colour display, with actual exterior paint samples available for inspection.

Please note: Certain alternative colours are available for special order on Astravan. Restrictions apply so please consult your Commercial Vehicle retailer for more details.

Sportive SE Alpha Cloth Silver Alpha Cloth | Silver Alpha Cloth Exterior colours

### Solid

| Flame Red     | • | • |   |
|---------------|---|---|---|
| Glacier White | • | • | • |
| Royal Blue    | • | • |   |

### Two-coat metallic

| Moonland         | 0 | • |   |
|------------------|---|---|---|
| Star Silver      | 0 | • | • |
| Silver Lightning | 0 | • |   |
| Metro Blue       | 0 | • |   |

### Two-coat pearlescent

| Black Sapphire | 0 | • | • |
|----------------|---|---|---|
| Panacotta      | 0 | • |   |
| Peacock        | 0 | • |   |
| Ultra Blue     | 0 | • |   |

- = Available at no cost
- O = Available at extra cost

Sportive model illustrated features Silver Alpha cloth seat trim.



and

### Contents Equipment Safety Facia, instruments and controls Audio, navigation and communications Seating Interior Security Load Area 26 Wheels and tyres Exterior features Option packs Technical data Engines Transmission ratios Vauxhall Assistance and warranties. transmissions, steering, suspension, brakes and insurance groups Exterior/interior dimensions 29 Loadspace volume Weights and towing data

### Safety

Standard features • Driver's airbag • Passenger's airbag • Anti-lock Braking System (ABS) with Electronic Brakeforce Distribution (EBD) • Emergency Brake Assist (EBA) (see page 28 for details) - Increases applied brake force in emergency braking situations • Heightadjustable head restraints • Pyrotechnic body-lock seatbelt pretensioner system - Tightens the seatbelt during the early stages of a frontal impact • Seatbelt force limiters - Reduces potential upper body injuries during a frontal impact • Height-adjustable inertia-reel seatbelts • Anti-submarining ramps in all seats – Help prevent occupants sliding underneath the lap belt during a collision • Energyabsorbing steering column • Pedal release system – Reduces potential injury to the driver's legs and feet during a severe frontal impact • Laminated windscreen • Side-impact protection beams • Reinforced passenger safety cell

| Additional features   | Club | Sportive | Sportive SE |
|---|------|----------|-------------|
| Electronic Stability Programme-plus (ESP-plus) with traction control 1 (see 1) page 31 for details) | 0    | 0        | •           |
| Side-impact airbags   | 0    | 0        | 0           |

### Facia, instruments and controls

27 Standard features • Trip odometer • Rev counter • Multi-function display showing time, date and outside air temperature (with ice warning function) • Steering column adjustable for reach and rake • Service-due indicator • Instrument panel light dimmer Handbrake-on/low brake fluid level and low fuel level warning lights

|   | Additional features  | Club | Sportive | Sportive SE |
|---|--|------|----------|-------------|
| - | Satin stone centre console                                       | •    |          |             |
|   | Charcoal inserts on facia and doors                              | •    |          |             |
|   | Three-spoke leather-covered sports steering wheel                |      | •        | •           |
|   | Matt chrome-effect edging on instrument dials                    |      | •        | •           |
|   | Matt chrome-effect centre console and inserts on facia and doors |      | •        | •           |
|   | Multi-function trip computer                                     |      |          |             |
|   | Cruise control   | 0    | 0        | 0           |

### Audio, navigation and communications

Standard feature • Roof-mounted flexible aerial

| Additional features   | Club | Sportive | Sportive SE |
|---|------|----------|-------------|
| CD 30 stereo radio/CD player  • AM/FM stereo radio with 24 station presets • RDS with Traffic Programme • CD player  • Remote display • 17 watts per channel output   | •    | •        | •           |
| CD 70 stereo radio/CD player with MP3 format/satellite navigation  • AM/FM stereo radio with 40 station presets • RDS with Traffic Programme  • CD player with MP3 format • Auxiliary-in socket • Satellite navigation system • Remote colour monitor with map function • Steering wheel mounted audio controls • 20 watts per channel output | 0    | 0        | 0           |
| Steering wheel mounted audio controls   | 0    | 0        | 0           |
| Mobile phone system with Bluetooth® and steering wheel mounted audio controls (does not include phone or cradle)  | 0    | 0        | 0           |

### Seating

Standard feature • Height-adjustable driver's seat with reach and recline adjustment

| Additional features   | Club | Sportive | Sportive SE |   |
|---|------|----------|-------------|---|
| Fold-flat passenger's seat back   | 0    |          |             |   |
| Sports-style driver's and passenger's seats with lumbar and height adjustment |      | •        | •           | 1 |
| Map pockets on seat backs   |      | •        | •           | + |
| Heated seats  |      |          |             |   |

### Interior

Standard features • Fade up/fade down courtesy lighting operated by door switches • Illuminated lidded glovebox • Twin sunvisors and dipping rear-view mirror • Door armrests • Door pockets • Carpeted cabin area • Air blend heater with four-speed fan

| Additional features                              | Club | Sportive | Sportive SE |     |
|--|------|----------|-------------|-----|
| Air conditioning                                 | 0    | •        | •           | 100 |
| Map reading lights                               |      | •        | •           | -   |
| Electro-chromatic anti-dazzle rear-view mirror   |      |          |             | -   |
| Cigar lighter and ashtray                        |      |          |             |     |
| 12-volt electrical accessory socket in load area |      |          |             | H   |

### Security

Standard features • Remote control central deadlocking (doors, tailgate and fuel filler flap) • Visible Vehicle Identification Number (VIN) plate • 'Key left in ignition' audible warning • Freewheeling door locks • Electronic engine deadlock immobiliser • Electronic theft protection for audio equipment

| Additional features                             | Club | Sportive | Sportive SE |        |
|---|------|----------|-------------|--------|
| Folding key                                     |      | •        | •           | Upp    |
| Remote control ultrasonic security alarm system | 0    | 0        | 0           | - 1-1- |

### Load area

Standard features • Glazed tailgate • Half-height steel bulkhead • Loadspace sidewall half-height protection panelling • Load restraint lashing eyes (six) • Under load floor storage • Illuminated load area • Load area rubber floor mat

| Additional features   | Club | Sportive | Sportive SE |
|---|------|----------|-------------|
| Upper load restraint mesh   | 0    | 0        | 0           |
| Flex bulkhead with fold-flat passenger's seat                         | 0    |          |             |
| Unglazed tailgate (white panel on white vans, black on other colours) | 02   | 0        | 0           |



Air conditioning.



per load restraint mesh.

= Standard equipment.

O = Optional at extra cost.

= Only available as part of an option pack

1 = ESP-plus standard on 1.9CDTi (120PS) models.

2 = Includes electrically heated door mirrors.

Glossary of terms

Rain-sensitive windscreen wipers.

16-inch Structure wheel (Sportive model).



Black roof rails (Club/Sportive).

### Wheels and tyres

| Features  | Club | Sportive | Sportive SE |
|---|------|----------|-------------|
| 15-inch steel wheels with 195/65 R 15 low profile tyres and flush wheel covers (1.4i 16v/1.3CDTi 16v/1.7CDTi 16v) | •    |          |             |
| 16-inch steel wheels with 205/55 R 16 low profile tyres and flush wheel covers (1.9CDTi (120PS))                  | •    |          |             |
| 16-inch Structure wheels with 205/55 R 16 low profile tyres   |      | •        |             |
| 17-inch ten-spoke alloy wheels (steel spare) with 215/45 R 17 low profile tyres                                   |      |          | •           |
| 16-inch twin-spoke alloy wheels (steel spare) with 205/55 R 16 low profile tyres                                  | 0    | 0        |             |
| Tyre repair kit in lieu of spare wheel  | N/C  | N/C      | N/C         |

### **Exterior features**

Standard features • Electrically operated windows with safety autoreverse and one-touch facility • Green-tinted glass • Heated rear window with automatic timed cut-off • Intermittent rear window wash/wipe • Windscreen wipers with variable intermittent facility and flick-wipe • Lights-on audible warning • LED centre brake light • Reversing light and rear fog light • Twin-jet windscreen washer nozzles • Twin gas-assisted tailgate and bonnet struts • Body-colour front and rear bumpers Side-protection mouldings

| Additional features   | Club | Sportive | Sportive SE |
|---|------|----------|-------------|
| Rain-sensitive windscreen wipers  |      |          |             |
| Automatic Lighting Control (ALC)  |      |          |             |
| Headlight washers   |      |          |             |
| Front fog lights  |      |          | •           |
| Internally adjustable door mirrors (wide-angle on driver's side)                                    | •    |          |             |
| Electrically adjustable/heated door mirrors (wide-angle on driver's side)                           | 0    | •        | •           |
| Roof rails (black on Club/Sportive, alloy-effect on Sportive SE)                                    | 0    | •        | •           |
| Dark-tinted rear window   |      | •        | •           |
| Body-colour door handles, door mirrors and side-protection mouldings                                |      | •        | •           |
| Exterior style pack – body-colour front lower spoiler/rear lower skirt/rear roof spoiler/side sills |      |          | •           |
| Rear parking distance sensor  | 0    | 0        | 0           |
| Increased ground clearance with sump guard for bad road usage                                       | 0    |          |             |
| Tow bar with seven-pin electrics  | 0    | 0        |             |
| Two-coat metallic or pearlescent paint  | 0    | •        | •           |
| Special paint (restrictions apply – please consult your retailer for details)                       | 0    |          |             |
|   |      |          |             |

### Option packs

| Features  | Club | Sportive | Sportive SE |
|---|------|----------|-------------|
| Intelligence Pack ● Multi-function trip computer ● Rain-sensitive windscreen wipers ● Electro-chromatic anti-dazzle rear-view mirror ● Automatic Lighting Control (ALC) | 0    | 0        | 0           |
| Winter Pack   Heated seats   Headlight washers   Front fog lights   | 0    | 0        |             |
| Interior Pack • Cigar lighter and ashtray • 12-volt electrical accessory socket in load area  | 0    | 0        | 0           |

### Engines

|                       | 1.4i 16v Twinport ECOTEC-4   | 1.3CDTi 16v ECOTEC-4   | 1.7CDTi 16v ECOTEC-4         |  |  |  |
|-----------------------|--|--|------------------------------|--|--|--|
| Fuel type             | Petrol   | Diesel   | Diesel                       |  |  |  |
| Capacity              | 1364cc   | 1248cc   | 1686cc                       |  |  |  |
| Maximum power         | 90PS (66kW) @ 5600rpm  | 90PS (66kW) @ 4000rpm  | 100PS (74kW) @ 4400rpm       |  |  |  |
| Maximum torque        | 125Nm (92 lb.ft.) @ 4000rpm  | 200Nm (147 lb.ft.) @ 1750-2500rpm  | 240Nm (177 lb.ft.) @ 2300rpm |  |  |  |
| Layout                | 4 cylinders, 4 valves per cylinder, double overhead camshafts                                      |  |                              |  |  |  |
| Emission compliance   | Euro 4   |  |                              |  |  |  |
| Fuel/induction system | Naturally aspirated with vacuum-<br>controlled Twinport inlet ports.<br>Multi-point fuel injection | Variable geometry turbocharger with intercooler.<br>Common rail fuel injection |                              |  |  |  |
| Service interval      | 20.000   | 20.000 miles or one year (whichever occurs sooner)                             |                              |  |  |  |

|                       | 1.9CDTi (120PS) ECOTEC-4 1.9CDTi 16v (150PS) ECOTEC-4                       |                                      |  |  |  |  |
|-----------------------|---|--------------------------------------|--|--|--|--|
|                       | 1.9CD11 (120P3) ECUTEC-4  | 1.9CD11 16V (150PS) ECUTEC-4         |  |  |  |  |
| Fuel type             | Diesel  | Diesel                               |  |  |  |  |
| Capacity              | 1910cc  | 1910cc                               |  |  |  |  |
| Maximum power         | 120PS (88kW) @ 3500rpm  | 150PS (110kW) @ 4000rpm              |  |  |  |  |
| Maximum torque        | 280Nm (206 lb.ft.) @ 2000-2750rpm   | 320Nm (236 lb.ft.) @ 2000rpm-2750rpm |  |  |  |  |
| Layout                | 4 cylinders, 2 valves per cylinder,   | 4 cylinders, 4 valves per cylinder   |  |  |  |  |
|                       | single overhead camshaft  | double overhead camshafts            |  |  |  |  |
| Emission compliance   | Euro 4  |                                      |  |  |  |  |
| Fuel/induction system | Variable geometry turbocharger with intercooler. Common rail fuel injection |                                      |  |  |  |  |
| Service interval      | 20,000 miles or one year (whichever occurs sooner)                          |                                      |  |  |  |  |

### Transmission ratios

|                      | Gear ratios (mph/1000rpm) |              |               |               |               |               | Final drive |
|----------------------|---------------------------|--------------|---------------|---------------|---------------|---------------|-------------|
| Manual               | 1                         | 2            | 3             | 4             | 5             | 6             | ratio       |
| 1.4i 16v             | 3.73:1 (4.7)              | 2.14:1 (8.2) | 1.41:1 (12.4) | 1.12:1 (15.6) | 0.89:1 (19.6) | -             | 4.18:1      |
| 1.3CDTi 16v Club     | 4.27:1 (4.6)              | 2.16:1 (9.1) | 1.30:1 (15.1) | 0.96:1 (20.4) | 0.74:1 (26.5) | 0.61:1 (32.2) | 3.72:1      |
| 1.3CDTi 16v Sportive | 4.27:1 (4.5)              | 2.16:1 (8.9) | 1.30:1 (14.9) | 0.96:1 (20.1) | 0.74:1 (26.1) | 0.61:1 (31.7) | 3.72:1      |
| 1.7CDTi 16v Club     | 3.82:1 (5.2)              | 2.05:1 (9.8) | 1.30:1 (15.4) | 0.96:1 (20.8) | 0.74:1 (27.0) | 0.61:1 (32.8) | 3.65:1      |
| 1.7CDTi 16v Sportive | 3.82:1 (5.1)              | 2.05:1 (9.6) | 1.30:1 (15.1) | 0.96:1 (20.5) | 0.74:1 (26.6) | 0.61:1 (32.3) | 3.65:1      |
| 1.9CDTi (120PS)      | 3.82:1 (5.1)              | 2.05:1 (9.6) | 1.30:1 (15.1) | 0.96:1 (20.5) | 0.74:1 (26.6) | 0.61:1 (32.3) | 3.65:1      |
| 1.9CDTi 16v (150PS)  | 3.82:1 (5.2)              | 2.05:1 (9.6) | 1.30:1 (15.2) | 0.96:1 (20.6) | 0.74:1 (26.7) | 0.61:1 (32.4) | 3.65:1      |
| Automatic            |                           |              |               |               |               |               |             |
| 1.9CDTi (120PS)      | 4.15:1 (5.6)              | 2.37:1 (9.8) | 1.56:1 (14.9) | 1.15:1 (20.3) | 0.86:1 (27.1) | 0.69:1 (33.8) | 3.08:1      |



### 90PS/100PS/ 120PS/150PS

Choice of common rail turbo diesel engines



### 6-Speed

Six-speed manual and automatic transmissions available (Diesel models)

= Standard equipment.

O = Optional at extra cost.

= Only available as part of an option pack

N/C = No-cost option.

Technical data



Six-speed manual gearbox.

### Vauxhall Assistance and warranties\*

Every Astravan comes with:

- A one-year unlimited mileage manufacturer's warranty
- Second and third year no-fee customer option warranty up to 60,000 miles (from date of first registration)
- Vauxhall Assistance for 12 months from first registration
- Six-year body panel anti-perforation warranty
- \* = Warranty is only available on vehicles sourced from Vauxhall Motors Ltd. Terms and conditions apply - please see your Vauxhall Commercial Vehicle retailer for details.

### Transmissions

- Front-wheel drive
- Five-speed manual gearbox - Standard on 1.4i 16v models
- Six-speed manual gearbox
- Standard on all diesel models • Six-speed automatic transmission with
- Active Select function available at extra cost on 1.9CDTi (120PS) models. Electronically controlled with adaptive driving function and winter mode

### Steering

- Electro-hydraulic power-assisted
- Turning circle: Kerb-to-kerb Club/Sportive models - 11.10m (36.4ft.) Sportive SE models
- 11.51m (37.3ft.)

### Suspension

Front: Independent. MacPherson struts with gas-pressure dampers and coil springs. Anti-roll bar. Hydro-formed subframe offers increased lateral stiffness. Hydraulic control arm bushing to give improved insulation from road noise. Rear: Lightweight torsion beam rear axle with one piece, hollow cast trailing arms. Built-in anti-roll bar. Progressive-rate double conical miniblock springs and gas-pressure dampers. Additionally SE models feature lowered sports suspension.

### Brakes

- Anti-lock Braking System (ABS) with Electronic Brakeforce Distribution (EBD)
- Emergency Brake Assist (EBA) Emergency brake assist detects the urgency with which the brake pedal is pressed and rapidly increases the pressure to the maximum the system can provide, shortening stopping distances. It also enhances pedal feel. EBA is standard on all Astravan models.
- Dual circuit, diagonally split braking system
- Front brake pad wear warning

### 1.4i 16v/1.3CDTi 16v/1.7CDTi 16v

Front ventilated discs: 280mm diameter Rear discs: 264mm diameter

### 1.9CDTi

Front ventilated discs: 308mm diameter Rear discs: 264mm diameter

### Fuel tank capacity

52 litres (11.4 gallons).

### Electrics

### Alternator:

1.4i 16v – 100A. 1.3CDTi 16v - 70A. 1.7CDTi 16v - 100A. 1.9CDTi - 100A...

Maintenance-free battery: All models - 60Ah.

### Body

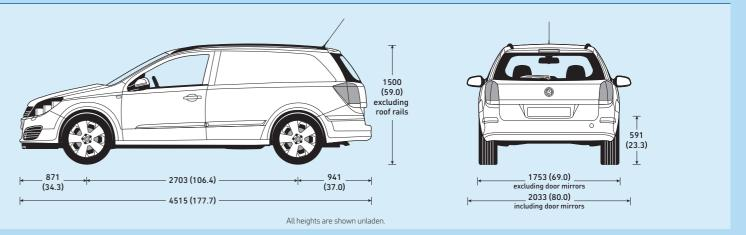
- Extensive anti-corrosion protection
- Aerodynamic drag co-efficient: Cd 0.31
- Front and rear safety deformation zones
- Polypropylene front and rear bumpers capable of withstanding minor impacts up to 2.5mph without permanent deformation
- Replaceable protective bumper inserts
- Flush-fitting front and rear screens
- Burst-proof door locks
- Galvanised bodyshell
- Anti-corrosion wax pumped into sills and other underbody cavities
- All weld seams and joints sealed with special compound
- Hem flanges of bonnet, doors and tailgate bonded and sealed
- Abrasion-resistant coating applied to wheel arches and other underbody areas
- Flanged wheel arch edging to prevent build up of dirt
- Paint finish applied electrostatically

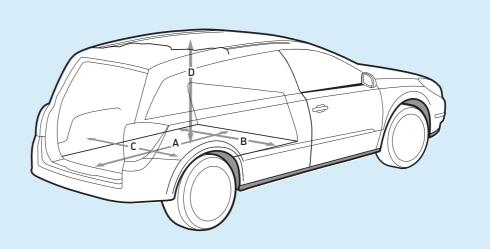
### Insurance groups

All models (excluding Sportive 1.9CDTi (120PS) automatic and Sportive SE) - Group 2ET2. Sportive 1.9CDTi (120PS) automatic -Group 3ET2. Sportive SE – Group 3ET2.

As recommended by the Association of British Insurers.

### **Dimensions** millimetres (inches)





### Loadspace dimensions

| Max. load length                | mm (inches)  |
|---------------------------------|--------------|
| Standard vehicle (A)            | 1825 (71.8)  |
| With optional Flex bulkhead     | 2680 (105.5) |
| Max. load width                 |              |
| Standard vehicle <b>(B)</b>     | 1376 (54.2)  |
| Between wheel arches <b>(C)</b> | 1103 (43.4)  |
| Max. load height                |              |
| Standard vehicle <b>(D)</b>     | 900 (35.4)   |
| Access dimensions               |              |
| Tailgate aperture height        | 766 (30.1)   |
| Tailgate aperture width         | 1024 (40.3)  |
| Flex bulkhead aperture width    | 531 (20.9)   |
| Flex bulkhead aperture height   | 276 (10.9)   |
|                                 |              |

### Loadspace volume

| VDA method | cu.m (cu.ft) |
|------------|--------------|
| All models | 1.58 (55.8)  |

**Technical** 

data

### Weights and towing data

|                                 | UK plated weights and kerbweights kg<br>Front axle Rear axle Total |      |        |      |      |      | Towing weights Trailer with brakes | Plated Gross<br>Combination |                  |
|---------------------------------|--|------|--------|------|------|------|------------------------------------|-----------------------------|------------------|
| Model                           | Plated   | Kerb | Plated | Kerb | GVW  | Kerb | Payload kg                         | (without brakes) kg         | Weights (GCW) kg |
| Club                            |  |      |        |      |      |      |                                    |                             |                  |
| 1.4i 16v Twinport               | 885  | 694  | 940    | 466  | 1810 | 1160 | 650                                | 900 (610)                   | 2710             |
| 1.4i 16v Twinport (a/c)         | 900  | 709  | 940    | 466  | 1825 | 1175 | 650                                | 900 (610)                   | 2725             |
| 1.3CDTi 16v                     | 975  | 794  | 940    | 466  | 1905 | 1260 | 645                                | 1300 (660)                  | 3205             |
| 1.3CDTi 16v (a/c)               | 990  | 809  | 940    | 466  | 1920 | 1275 | 645                                | 1295 (660)                  | 3215             |
| 1.7CDTi 16v                     | 1010   | 826  | 940    | 464  | 1935 | 1290 | 645                                | 1400 (675)                  | 3335             |
| 1.7CDTi 16v (a/c)               | 1025   | 841  | 940    | 464  | 1950 | 1305 | 645                                | 1400 (675)                  | 3350             |
| 1.9CDTi (120PS)                 | 1030   | 846  | 940    | 464  | 1960 | 1310 | 650                                | 1400 (685)                  | 3360             |
| 1.9CDTi (120PS) (a/c)           | 1045   | 861  | 940    | 464  | 1975 | 1325 | 650                                | 1400 (685)                  | 3375             |
| 1.9CDTi (120PS) automatic       | 1060   | 876  | 940    | 469  | 1990 | 1345 | 645                                | 1400 (685)                  | 3390             |
| 1.9CDTi (120PS) automatic (a/c) | 1075   | 891  | 940    | 469  | 1995 | 1360 | 635                                | 1400 (685)                  | 3395             |
| Sportive                        |  |      |        |      |      |      |                                    |                             |                  |
| 1.3CDTi 16v                     | 990  | 811  | 940    | 467  | 1920 | 1278 | 642                                | 1295 (660)                  | 3215             |
| 1.7CDTi 16v                     | 1025   | 843  | 940    | 465  | 1950 | 1308 | 642                                | 1400 (675)                  | 3350             |
| 1.9CDTi (120PS)                 | 1045   | 863  | 940    | 465  | 1975 | 1328 | 647                                | 1400 (685)                  | 3375             |
| 1.9CDTi (120PS) automatic       | 1075   | 893  | 940    | 470  | 1995 | 1363 | 632                                | 1400 (685)                  | 3395             |
| Sportive SE                     |  |      |        |      |      |      |                                    |                             |                  |
| 1.9CDTi 16v (150PS)             | 1060   | 875  | 940    | 468  | 1990 | 1343 | 647                                | 1400 (690)                  | 3390             |

a/c = Air conditioning.

Note: Kerbweights for standard vehicles include coolant, oil. 90% full fuel tank and spare wheel. They will vary according to the vehicle specification (including options and accessories) with a corresponding variation in payload. Payload figures do not allow for the weight of the driver, or any passengers, which should therefore be deducted from the figures shown and are also subject to correct weight distribution. Gross plated weights (including axle weights) quoted on the vehicle plate must never be exceeded. Roof load should not exceed 100kg including the weight of the roof rack/carrier.



Payload

632kg-655kg

### Plated weight

The maximum weight to which a vehicle or an axle may be loaded, determined either by the design of the components or by legislation. All commercial vehicles must carry a manufacturer's 'plate' showing the vehicle and axle gross 'plated weights'. It is an offence to drive a vehicle in a condition where any of these weights are exceeded.

### Kerbweight

The weight of the complete vehicle in standard form, excluding payload and driver but including coolant, oil, 90% full fuel tank and spare wheel where appropriate. Kerbweights quoted in Vauxhall brochures to the fitment of optional equipment and accessories. Where load capacity is critical weighing the vehicle on a calibrated public weighbridge.

### Gross Vehicle Weight (GVW)

The total permissible weight of a vehicle including payload and passengers, as shown on the manufacturer's plate.

### Gross Combination Weight (GCW)

The maximum permissible weight of a vehicle, including payload and passengers, combined with the total weight of any trailer it is towing. The maximum GCW weight limit is quoted on the vehicle plate and must not be exceeded.

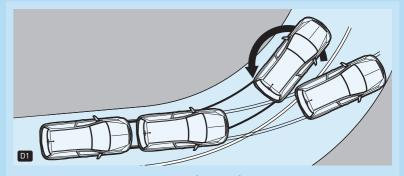
### Payload

The total permissible weight that can be carried without exceeding the vehicle's plated weight. This can be obtained by deducting the kerbweight from the plated Gross Vehicle Weight (GVW). Please note: the payload figure does not allow for the weight of the driver or any passengers which should therefore be deducted from the figures shown and are also subject to correct weight distribution.

### Maximum towing weight

The maximum weight of any trailer and its load which may be towed within the limit of the vehicle's plated Gross Combination are subject to manufacturing tolerances and Weight (GCW). It is based on the ability of the vehicle - at full GCW - to restart on a 12% gradient, which is approximately 1 in 8.3, the actual kerbweight should be obtained by at sea level. At altitudes above 1500 metres, the engine output may drop with a corresponding reduction in towing capability. It is the operator's responsibility to ensure that the trailer noseweight does not cause the rear axle plated weight of the towing vehicle to be exceeded.

> Always fit Vauxhall towing attachments and accessories available from your Vauxhall Commercial Vehicle retailer. They are designed specifically for Vauxhall models and carry a 12-month warranty.



### D1. Electronic Stability Programme-plus (ESP-plus)

ESP-plus provides enhanced yaw compensation during understeer or oversteer. The system works by monitoring the front and rear of the vehicle, comparing their respective directions of travel going in to the bend with the input received through the steering wheel. If the vehicle starts to slide, it applies corrective braking to the appropriate wheel, or wheels, compensating for the slide and helping you regain control more rapidly. ESP-plus offers additional safety in the form of two-way traction control, which prevents the driving wheels from spinning, under acceleration, on slippery surfaces. The system is standard on 1.9CDTi and available as a low-cost option on all other models.

Technic

0

data