





The Wheels of Business. Helping you deliver.

Movano

. 6

Whatever your line of business, Vauxhall Commercial Vehicles can help you deliver. With four different award-winning models – Corsavan, Combo, Vivaro and Movano – we offer a massive choice of over 340 variants including panel vans, chassis cabs, crew cabs, platform cabs, tippers, dropsides, box vans and passenger carriers. We're also committed to keeping your business moving. That means reliable, fuelefficient vehicles – including our ecoFLEX range – supported by a dedicated network of over 400 retailers



58

offering the expert support and back-up you need. We build more commercial vehicles at our British production facilities than any other UK manufacturer – indeed, almost 60,000 vans were built in the UK in 2015 alone. We've also won over 30 industry awards since

Locsaw10

2010 – major awards, presented by some of the toughest judges in the business. Introduce the in-built reassurance of the Vauxhall brand and it's easy to see why Vauxhall Commercial Vehicles really are 'The Wheels of Business'.

Movano. No Job Too Big.

Big. Strong. And Versatile. That's Movano. With an extensive range of models that give you more of what you need from a commercial vehicle. Four load lengths. Three roof heights. Larger load volumes. Higher gross vehicle weights and gross combination weights. Plus a choice of front-wheel drive, single rear-wheel drive or twin rearwheel drive variants.

Add to this an enhanced safety specification on the latest models – including the availability of a lane departure warning system plus a range of efficient 2.3CDTi engines including a powerful 163PS BiTurbo.

Include a driver-friendly cabin environment with plenty of useful storage, plus a host of innovative features that can really make a difference when you're out on the road.

In short, there's 'No Job Too Big' for Movano.

Most of the vehicles illustrated in this brochure include options and accessories available at extra cost. And not all of the features described are available on every model. So please check the Equipment section for further details. For model availability please refer to the Movano Price Guide.





Access
 Payload and loadspace
 Panel vans
 Cabin comfort

- 18 Cabin versatility
- 20 Cabin options
- 22 Drivetrains
- 24 Safety and security

- 26 Doublecabs
- 28 Conversions
- 2 Options and option packs
- 36 Accessories

- 38 Colours and trims
- 40 Customer testimonials
- 42 Equipment
- 47 Technical data



4 vehicle lengths. 3 roof heights. GVWs up to 4.5 tonnes.

With GVWs up to 4.5 tonnes, Movano gets the job done. And with panel vans available in a range of heights, load lengths and drivetrains, a choice of Doublecab models – and chassis cab, crew cab and platform cab variants, plus tippers, dropsides, box vans and a range of passenger carriers – choice is never going to be an issue.



Front-wheel drive. Single rear-wheel drive. Twin rear-wheel drive. Sorted.

Heavy van operators face a variety of challenges. That's why Movano offers a choice of four GVWs (2800, 3300, 3500, 4500kg) and no less than three different drivetrains: front-wheel drive with a lower loading height and low kerbweights to maximise payload. Single rear-wheel drive for improved towing capability. Or twin rear-wheel drive for improved traction and higher GVWs. Whatever your requirement, Movano has it sorted.

Access all areas

Movano offers superb accessibility – whatever the loading conditions. Rear doors can be swung clear to 180° and locked in place at 90° – providing safe and convenient loading, even where space is restricted. Movano can also be specified with 270° opening rear doors, with or without windows.

The wider opening, standard 1270mm* sliding side-access door means a Euro pallet can now be loaded sideways. While a flat load floor ensures easy access for forklifts. In other words, Movano doesn't only look the business – it actually does the business.



Features include:**

- > Nearside sliding side-access door
- > Full-height steel bulkhead
- > Unglazed rear doors

10

- > Load restraint lashing eyes
- > Underfloor spare wheel

Options include:**

- > Offside sliding side-access door
- Glazed rear doors
- > Rear bumper with integral step



*Excluding L1 models. **Not all features and options are available on every model. Please see pages 42-46 for details.





Payload

For some van operators, maximum payload is far more important than loadspace, so we've gone and covered that off too. Indeed, with a choice of four gross vehicle weights, Movano boasts serious flexibility to match the van's capacity to your business needs. To this end, GVWs are at 2800, 3300, 3500 and 4500kg, with corresponding payloads ranging from 966kg to 2254kg. If you want serious load-lugging capability, Movano 4500 GVW models offer an impressive 7500kg gross combination weight, allowing you to pull trailers up to three tonnes.



VX_N_M0V_20773

270° opening unglazed rear doors, offside sliding side-access door, Poppy Red brilliant paint and full-diameter wheel trims are optional at extra cost.

Loadspace

With a massive choice of roof heights and load lengths, getting the right-sized Movano model for your business couldn't be simpler. To start with, all models feature low loading heights, excellent headroom and generous load lengths. But you also get a full-height steel bulkhead and load lashing eyes – properly positioned for maximum convenience.



Half-height load area protection panels are standard on L4 rear-wheel drive models. Other protection options, including full-height plywood lining and resilient, resin-coated plywood floors are available across the range. So far as hard figures are concerned, load volumes range from 7.0 to 14.1cu.m (VDA method), while load lengths vary between 2.58 and 4.38m.

PANEL VAN

Loadspace dimensions	mm	inches
Maximum rear door aperture height	1627-1820	64.0-71.7
Rear door aperture width (at floor)	1577	62.1
Maximum load area height	1700-2144	66.9-84.4
Maximum load area width	1765	69.5
Width between wheel arches	1080-1380	42.5-54.3
Maximum load floor lengths	2583-4383	101.7-172.5
Loading heights (unladen)	557-724	21.9-28.5
Sliding side-access door aperture height	1581-1780	62.2-70.1
Sliding side-access door aperture width	1050-1270	41.3-50.0
Loadspace volumes	cu.m	cu.ft.
VDA method	7.0-14.1	247-498
Maximum	7.8-17.0	275-600

Resin-coated plywood floor, bulkhead window, Poppy Red brilliant paint and glazed rear doors are optional at extra cost.



Panel vans

Whatever business you're in, the Movano panel van range presents serious advantages over its predecessor – and not least in terms of choice. For example, we offer single rear-wheel drive or twin rear-wheel drive versions. That's on top of our more familiar front-wheel drive models. There are four load lengths. And four GVWs – between 2.8 and 4.5 tonnes.

To help you choose the van that's just right for your business, we use a customer-friendly naming scheme. For example, L3 H2 R3500 HD panel van model can be easily identified as shown below.



Designation used when twin rear wheels are fitted

HD = Heavy duty

L3 H2 R 3500 HD

Lavout

F = Front wheel drive

R = Rear wheel drive

H = Height Three roof heights are available H1-H3

L = Load length

ranging from L1-L4

Four lengths are available

Gross Vehicle Weight Four GVWs are available 2800/3300/3500/4500

Model illustrated features Convenience Pack, Poppy Red brilliant paint and bulkhead window optional at extra cost.

17

Comfort

Movano raises the bar on cabin design, creating a practical, well-equipped driver environment. With a height-adjustable steering wheel and a driver's seat that's adjustable for height, reach and rake, it's one workspace you won't mind spending time in. Outstanding ergonomics – allied to high levels of equipment (including an excellent audio package that now includes digital radio, Bluetooth® connectivity and USB facility as standard), maximum ease of access and a superb driving position – come together to create the right travelling and working experience, whatever job you're undertaking.



VX_MOV_25675

Improved instruments Clear and easier to read in a simple, no-nonsense binnacle.



Drinks holders Two facia-mounted drinks holders are standard on all models.



Bluetooth[®] connectivity Virtually universal in compatibility and enables hands-free mobile phone communication.



Flat-folding middle seat back Flat work surface with two drinks holders and storage tray (part of Convenience Pack).

Features include:*

- > Six-way adjustable driver's seat
- > Driver's seat armrest
- > Dual front passengers' bench seat
- CD 16 BT USB CD/MP3 CD player/ stereo radio with integrated display
- > Digital radio
- Steering column-mounted audio controls
- > Aux-in socket
- > Bluetooth[®] connectivity
- > USB facility
- > Electrically operated front windows

Options include:*

- > Air-suspended driver's seat
- 'Comfort' driver's seat with adjustable armrest and lumbar adjustment

*Not all features and options are available on every model. Please see pages 42-46 for details.



Model illustrated features Convenience Pack, Storage Pack, air conditioning, cruise control and Poppy Red brilliant paint, optional at extra cost.

19



Movano's cabin is equipped with plenty of large – and useful – storage facilities as standard. That means door pockets big enough to hold a 2-litre bottle. Twin overhead storage shelves. Coin and ticket holders. And extensive facia storage.

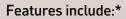
But for some operators, we recognise that won't be enough! The Convenience Pack option helps transform the cab into a state-of-theart, full-on mobile office. Full details can be found on pages 35 and 43.



Facia storage All Movano models feature a semicovered tray on top of the dashboard.



Overhead storage There's a handy shelf above both driver and passengers.



- > Twin overhead storage shelves
- > 11-litre passenger glovebox
- > Coin and ticket holders

Option Packs:*

Convenience Pack includes:

- > Retractable dashboard document clip
- Multi-function office bench seat with folding seat back on centre passenger seat including swivelling work tray
- > Underseat storage



Large door pockets A 2-litre water bottle or other bulky items can be accommodated.



Underseat storage Convenience Pack also includes a large enclosed storage space accessed via the folding seat cushions.

*Not all features and options are available on every model. Please see pages 42-46 for details.

Cabin options

Whatever the nature of your business, Movano options allow you to create a workspace that is completely in tune with your individual and professional needs.

Whether you're seeking the year-round freshness of air conditioning, or simply looking to improve the vehicle's superb ergonomics through a bespoke seating package, Movano has it covered. With our new optional NAVI 50 IntelliLink infotainment system* you'll also be kept well informed and entertained while out on the road.



VX_N_M0V_15057

Digital tachograph[†] Computes driving and rest time, enabling fleet management data to be analysed.



VX_M0V_23520

Dynamic satellite navigation* IntelliLink infotainment system with 7-inch colour touch-screen facility.



VX_N_MOV_19227

Air conditioning Aids demisting and creates a fresher travelling environment.



Air-suspended driver's seat An eight-way adjustable, air-suspended driver's seat for comfort in all conditions.

Options include:**

- Air conditioning with pollen filter and chilled glovebox
- > Electronic climate control with pollen filter and chilled glovebox
- > Air-suspended driver's seat
- 'Comfort' driver's seat
- > Single 'Comfort' front passenger's seat
- > Multi-function trip computer
- Navi 50 IntelliLink.* CD/MP3 CD player/digital radio^{+†}/stereo radio/ aux-in socket/Bluetooth[®] hands-free phone connectivity and audio streaming/USB facility with a 7-inch colour touch-screen, two 20-watt speakers and dynamic satellite navigation system with western European map coverage.

*Available early 2016.

**Not all features and options are available on every model. Please see pages 42-46 for details. I Vehicles fitted with a digital tachograph include an odometer display, in kilometres, replacing the standard adometer display on the instrument cluster. HDptional at extra cost.

Model illustrated features Convenience Pack, air conditioning and cruise control, optional at extra cost.





Cabin options



Drivetrains

The Movano features no less than four variants of the powerful, yet efficient, 2.3CDTi turbo diesel engine range – 110PS and 125PS versions plus two BiTurbo options with power increasing up to an impressive 163PS. Our ecoFLEX models are designed to reduce CO_2 emissions and increase average fuel economy – indeed. Vauxhall was the first CV manufacturer to offer 'eco' versions across the entire line-up, reinforcing our commitment to environmental awareness in the commercial vehicle sector. Along with outstanding durability, servicing requirements are noticeably low on all models – up to 25,000 miles/two years.

Movano ecoFLEX models embody all the benefits of Vauxhall's ecoFLEX philosophy. Our 110PS ecoFLEX units can help lower CO_2 emissions to a competitive 197g/km – that's a 5% improvement over the standard models.

BITURBO

Moving up a division, our range-leading BiTurbo options feature Start/Stop technology and an ECO mode function, helping to deliver excellent fuel consumption (up to 41.5mpg on the Combined cycle) and impressive CO₂ emissions of just 177g/km – that's outstanding for a van in this class.

Better still, the high power and torque levels of our new BiTurbo models make driving the new van a pleasure – whatever the load on board.

Start/Stop Technology

Ideal for multi-drop use in city traffic, the Start/Stop system switches off the engine when you stop at the lights or in traffic. Simply depress the clutch to start the engine again. A first for Vauxhall in the medium to heavy van sector, the system helps to cut fuel bills and lower emissions.

Transmission

Transmission-wise, a six-speed gearbox – with an electronic 'Shift' indicator – is standard for smooth and economical operation.

Alternatively you can specify our six-speed Tecshift unit which offers all the benefits associated with a proper semi-automatic transmission. Page 48 has all the details.

So whatever your needs, whatever your line of business – Movano has it covered.

Choice of engines:

- > 2.3CDTi (110PS)
- > 2.3CDTi (110PS) S/S ecoFLEX
- > 2.3CDTi (125PS)
- > 2.3CDTi BiTurbo (136PS) S/S ecoFLEX
- 2.3CDTi BiTurbo (163PS)
 S/S ecoFLEX

Features include:*

- Six-speed manual gearbox or Tecshift transmission
- > Power-assisted steering

Options include:*

- > Automatic locking rear differential
- > Engine-driven power take-off
- > Gearbox-driven power take-off
- Cruise control

S/S = Start/Stop. *Not all features and options are available on every model. Please see pages 42-46 for details.

VX_M0V_22005





Safety and security

Whatever the working environment, Movano puts driver and passenger protection at the top of its agenda. As you would expect, standard safety features include a driver's airbag, ABS with electronic brakeforce distribution and emergency brake assist. Lane departure warning and high beam assist are now also available as part of the Advanced Safety Assist Pack. Sophisticated chassis and suspension systems include the very latest Electronic Stability Programme-plus (ESP-plus) as standard across the range. This features an enhanced traction control system (TCS), integrated hill start assist and a trailer stability programme* – promoting maximum confidence in all driving conditions. Vehicle security features include a full-height steel bulkhead, remote control selective door locking and secure underbody spare wheel stowage, plus, of course, security deadlocks, an engine immobiliser and the availability of an anti-theft alarm system.

ESP-plus with TCS

Standard on all Movano models, ESP-plus reduces throttle response and varies the braking force to each of the wheels when a driving imbalance is detected, keeping the vehicle moving in the right direction. Traction control senses a lack of traction during acceleration and reacts to ensure maximum contact between the road surface and the tyres. The system also features the additional benefits of hill start assist and trailer stability programme* (see page 48).

Static cornering lights⁺

Depending on the steering angle and vehicle speed when cornering, an additional light illuminates the corner of the road when turning.

High beam assist**

Automatically switches from high to low beam as it detects oncoming or proceeding vehicles.

Lane departure warning⁺⁺

An audible warning is sounded if you unintentionally leave your lane.

Driver and passenger restraint systems

A driver's airbag is standard, with front passengers' optional at extra cost.

Three-button key operation

Panel van models employ remote selective door locking that enables both front doors, the rear and side loading doors, or all doors to be locked or unlocked independently.

Under-floor spare wheel

Unlike spare wheels that are accessed or stored in the load area, Movano's under-floor stowage system means that you don't need to unload the van to get to the spare.

And, acting as an additional security measure, the spare wheel can only be winched when the rear door has been unlocked and opened.



ESP-plus with TCS Standard on all rear-wheel drive models.



VX_N_M0V_15063

Static cornering lights Optional as part of the Lighting Pack.

Features include:**

- > Driver's airbag
- > Remote control central door locking
- > Electronic engine deadlock immobiliser
- > High-level brake light
- > Wide-angle blind spot mirror

Options include:**

- Front passengers' airbag with deactivation switch
- > Lane departure warning⁺
- > High beam assist⁺
- > Security alarm system
- > Digital tachograph
- > Speed limiter
- > Rear parking distance sensors

* When the optional tow bar is also specified. **Not all features and options are available on every model. Please see pages 42-46 for details. *Static cornering lights are part of the optional Lighting Pack. #TAvailable as part of the Advanced Safety Assist Pack

Safety and security



Doublecabs

26

With capacity for up to seven people, a 3.5 tonne GVW and a maximum payload of up to 1398kg, the Movano Doublecab is designed to take your crew and equipment exactly where they need to be (should additional passenger space be required, a choice of Combi and Minibus passenger carriers is also available). Comfort-wise, the Doublecab features four individually contoured rear seats with full lap and diagonal seatbelts. Rear storage includes a full-length tray under the seat cushion, plus optional overhead and side net pockets (illustrated below).

The rear compartment is all the more practical for being only partially trimmed – making it a lot more workmanlike and low maintenance – and you can add optional sliding windows. Despite the rear seats, loadspace volumes remain impressive, up to 9cu.m and the windowed bulkhead is cleverly recessed to maximise load floor length. Finally, with choice of vehicle lengths, engines and front or rear-wheel drive models, the Doublecab is a natural choice for a multitude of operations.



Doublecab line-up

VX_N_MOV_15319



L2 H2 F3500

VX_N_MOV_15318



L3 H2 F3500

VX_N_M0V_15332



L3 H2 R3500

Features include:*

- > Dual front passenger bench seat
- > Four individually contoured rear seats
- > Full-height bulkhead with window
- Fixed windows in nearside sliding side-access door and opposite panel
- > CD/MP3 CD player/stereo radio
- > Digital radio > Aux-in
- > Bluetooth[®] connectivity
- > USB facility

Options include:*

- > Satellite navigation system**
- > Air conditioning
- > Security alarm system
- > Rear parking distance sensors
- Cruise control
- > Speed limiter
- Digital tachograph

*Not all features and options are available on every model. Please see pages 42-46 for details. ** Available early 2016.

Vehicle illustrated features overhead and side net pockets, glazed rear doors, full-diameter wheel trims, front fog lights and Poppy Red brilliant paint, all optional at extra cost.

VX_M0V_22087

1 sale

28

Models illustrated left to right: L4 H1 R3500 RWD HD box van with optional wind deflector, L4 H1 3500 RWD HD crew cab dropside and L2 H1 R3500 RWD HD Tipper.

Flexibility

Movano chassis cab, crew cab and platform cab models provide the perfect base for one of three factory-built conversions – tipper, dropside or box van. These conversions come with a full and comprehensive Vauxhall three-year/100,000 mile warranty – a warranty that extends to both the cab and the conversion.

Chassis cabs

Chassis cab models feature rugged box section chassis rails, featuring wide top sections with built-in mounting points. The bolted rear under-run bar provides additional in-built safety, as well as ample margins for additional bodywork while retaining outstanding payloads.

- Three load lengths (L2, L3, L4)
- Two GVWs (3500 or 4500kg)
- FWD, RWD or heavy-duty twin RWD

Crew cabs

Crew cab models provide the same choice of body configurations and GVWs as our chassis cab variants but introduce an added dose of versatility by providing extra accommodation for four additional crew members.

• Three load lengths (L2, L3, L4)

- Two GVWs (3500 or 4500kg)
- FWD, RWD or heavy-duty twin RWD

Platform cabs

Platform cabs are ideal for those conversions requiring a low floor and walk-through access from the cab. The interface panel makes for easy integration of the cab with the conversion body, while an extended-length wiring loom is available to power the rear lights or extended conversions.

• Two load lengths (L2, L3)

- Two roof heights (H1, H2) • One GVW (3500kg)
- FWD only

Factory conversions

- Tipper
- > Two load lengths (L2, L3)
- > Two GVWs (3500kg or 4500kg)
- > FWD, RWD or heavy-duty twin RWD
- > Chassis cab or crew cab models

Dropside

- > Three load lengths (L2, L3, L4)
- > Two GVWs (3500kg or 4500kg)
- > FWD, RWD and heavy-duty twin RWD
- > Chassis cab or crew cab models

Box van

- > Two load lengths (L3, L4)
- > Two GVWs (3500kg or 4500kg)
- > FWD, RWD or heavy-duty twin RWD



L2 H1 F3500 chassis cab illustrated.

conversions

L3 H2 R3500 HD panel van model illustrated.

ANDTOPAN

The second

100

-

-

0

30

VX_MOV

4X4 21499

Approved Conversions

The Movano range also provides an excellent basis for a wide variety of specialist body conversions including our range of Vauxhall recognised conversions. Log on to www.vauxhall.co.uk/movanoconversions for more information.

4X4

The 4X4 conversion from specialist convertor Oberaigner offers the perfect solution when conditions prove just too much for a single-driven axle.

Features include:

- Switchable All-Wheel Drive system
- 65mm increased ground clearance
- Standard servicing requirements through the Vauxhall retail network

Parcel Delivery

The Movano parcel van has been ergonomically designed to provide efficient, safe, load area access. The conversion, engineered by Sommer and assembled by Pullman, has a modular construction and can be tailored to best suit the intended application.

Features include:

- 1900mm cabin standing height
- Foldable shelving system and bulkhead access to load area
 Enhanced load security system

Options include:*

VX MOV PARCEL 21370

L3 H3 FWD Parcel Van model illustrated.

- Bulkhead with sliding door for access to load area
- Anti-slip painted birchwood flooring in load area
- Lightweight side wall panelling

Welfare

The Movano Welfare Vehicle from Clarks Vehicle Conversions offers the perfect conversion to take care of a transient workforce.

Features include:

- Canteen seating for up to four people
- Auxiliary power sockets
- Hand wash basin
- Water boiler
- Microwave

Options include:*

- Rear toilet
- Vehicle lining kits



L3 H2 F3500 model illustrated.

Additional conversions include:

- Luton vans including low-floor versions
- > Dropsides
- > Caged Tippers
- Cartransporters
- > Refrigerated vans



「日本の大

31

oved Conversions

Options

Interior

Creating your optimal travelling and working environment couldn't be easier with Movano. With a variety of seating options, a host of additional comfort features and a great infotainment system including satellite navigation, Movano has it all to offer – whatever job you're undertaking. Here are just some of the highlights. Turn to pages 42-46 for full availability details.



Air-suspended driver's seat The eight-way adjustable, air-suspended driver's seat features an armrest and adjustable suspension sensitivity for maximum comfort in all conditions.

32



'Comfort' seats

Driver's seat features height-adjustment, adjustable lumbar support and armrest. A single 'Comfort' front passenger seat is also available.



Electronic Climate Control Incorporates air conditioning and allows more precise, thermostaticallycontrolled temperature adjustment.



Air conditioning

Comes complete with pollen filter and chilled glovebox. Aids demisting and provides a fresher travelling environment all year round.



Navi 50 IntelliLink CD/MP3 CD player/digital radio*/ stereo radio/aux-in socket/Bluetooth® hands-free phone connectivity and audio streaming/USB facility with a 7-inch colour touch-screen, two 20-watt speakers and dynamic satellite navigation system with western European map coverage.

Loadspace

Movano panel vans' excellent loadspace credentials – allied to maximum accessibility – are assisted by a wider choice of cargo area options than ever before. These options allow you to create the loadspace that's just right for your business. Here's just a selection of the options available. For full availability information, see page 45.



Full-height load area panelling Plywood panels provide maximum load space protection.



Load area protective panels Half-height load trim panels help safeguard the side walls from everyday wear and tear. Standard on RWD models.



Protective floor A resin-coated plywood floor protects the load floor from damage.



Rear bumper with integrated step Standard on RWD models, the rear step eases access to the load compartment. Optional on FWD models.



Bulkhead window A window for the steel bulkhead is available as an option, protecting the driver and crew while allowing an uninterrupted view of the cargo bay.

33

Options

Exterior

Enhanced security. Higher safety levels. A little more protection. Or just the added practicality of a tow bar. Whatever your individual need, Movano options have it covered. We also offer a range of mechanical options that can seriously add to Movano's performance as a working vehicle. Turn to pages 42-45 for full details on availability.



Engine-driven power take-off

All Movano models can be specified with an engine-driven PTO. This can be used to drive a fridge compressor or other light applications.

Increased engine speed

Gearbox-driven power take-off All RWD versions of Movano can be supplied with a gearbox-driven PTO. Particularly useful for companies operating heavy-duty ancillary equipment.

Movano is available with an increased engine idle speed option. This enables power to be supplied to ancillary equipment without affecting the battery charge. An essential option for vehicle convertors.



VX_N_M0V_15065

Rear parking distance sensors Optional rear parking distance sensors provide an audible warning to help prevent accidental damage when reversing.

Fixed tow bar

As the name suggests, the unit and ball are permanently fixed – and, once fitted, cannot be readily removed. 13-pin electrics are also included.

Automatic locking rear differential (ALRD)

To assist driving in rough or slippery conditions ALRD is optional at extra cost on RWD models.

Alarm system

The optional anti-theft alarm protects the engine compartment and uses sensors to guard both the cab and load area.



Front fog lights Improved forward vision and reduced glare in foggy weather conditions.

Airbag options

A driver's airbag is standard across the range: a driver's side-impact airbag is optional at extra cost. An optional front passengers' airbag with deactivation switch and separate driver and passenger's side impact airbags are also available.

Pneumatic suspension

For easier loading and unloading, and improved ride comfort, height-adjustable pneumatic rear suspension is optional at extra cost.

Option packs

Movano option packs provide a 'bundle' of features at a highly attractive price, allowing you to tailor your equipment package to suit the individual demands of your business. See equipment section for availability details.



VX_MOV_25677

Convenience Pack

- Retractable document clip in facia
- 'Comfort' driver's seat
- Bulkhead soundproofing
- Multi-function office bench seat with folding seat back on centre passenger seat including swivelling work tray
- Storage under bench seat accessed by folding seat cushions
- 'One-touch down' facility for driver's electrically operated window



VX_M0V_23251

- Advanced Safety Assist Pack*
- Lane departure warning
- High beam assist
- Multi-function trip computer
- Front fog lights



Lighting Pack

- Automatic lighting control
- Rain-sensitive windscreen wipers
- Front fog lights
- Static cornering lights
- Door-to-door illumination



Construction Pack (RWD models)

• Tow bar with 13-pin electrics

VX_N_MOV_16195

- Automatic locking rear differential
- Air-suspended driver's seat




35

Accessories

36

Genuine Vauxhall Accessories are the right choice for your Movano. The list below is just a small sample of the range available. For a full list, please refer to the Movano Price Guide, or check out our website at: www.vauxhall.co.uk/accessories



Roof base carrier

City crash test approved, the transversefitting aluminium roof bars provide a solid platform for a range of roof carriers.

They feature an oval-shaped profile and attach directly to mounting points on the roof itself using a secure, T-track connector.

Up to six bars can be fitted per vehicle and the maximum load per bar is 50kg. Maximum load per roof is 200kg (including the weight of all fitted bars).



Steel ladder Steel-constructed but with a smart, aluminium-look finish, the rear ladder is firmly affixed to the rear door of the vehicle.



Roof rack tray

With dimensions tailored to the individual vehicle, the aluminium roof rack tray offers a maximum load capacity of 200kg.



Walkway for roof rack tray Made from lightweight but sturdy perforated aluminium and for use with the roof rack tray, the walkway enhances access to the roof.



Trailer hook Particularly suited to heavier loads, the

Particularly suited to heavier loads, the trailer hook is finished in an anti-corrosive epoxy powder treatment.



Rear window protection grilles Constructed from 1mm thick epoxy coated steel, the rear window protection grilles help avoid theft while retaining rearward visibility.

Other accessories include:

Safety

- > Safety Pack
- MetaSystem rear parking distance sensors
- > First aid kit and warning triangle
- > Hi-visibility vest

Practical

- > MetaSystem alarm
- > Spare bulb kit
- > Fuel can
- > Stretch tow rope
- > Jump leads
- > Fire extinguisher (1kg or 2kg)
- > Fire extinguisher bracket (1kg or 2kg)
- > Temporary tyre inflation kit

Security

> Steering wheel security bar

Protection

- > Seat covers, standard
- > Seat covers, premium
- > Rubber floor mats

Audio accessories

- > Portable CD storage bag or box
- > Sun visor CD storage

Towing

- > Flange tow bar
- > Towing electrics (7-pin or 13-pin)
- Towing electrical adaptors (7/13-pin or 13/7-pin or 12S adaptor)



Mudflaps

Movano's smart, grey, moulded mudflaps are specifically designed to protect the lower bodywork from stone chips, grit and other road material.



Carpet mats

Constructed from smart yet hard-wearing textile – and available in dark grey – the one-piece Movano-branded carpet mat features fittings to prevent slippage in use.

Colours and trims

Movano's business-like appearance is exemplified by the smart choice of colours available for the new vehicle. The cloth or vinyl trims have been chosen as much for their hard-wearing properties as they have for their visual appeal.

Signal Blue – solid

VX_N_MOV_17552

Ink Blue – solid

Arctic White - solid



Saffron Yellow – solid



Halo Silver-two-coat metallic*



VX N MOV 17558

Pearl Black - two-coat metallic*



Mandarin Orange – solid



Poppy Red – brilliant*



North Sea Blue - solid



Ambient Blue - two-coat metallic*



Due to the limitations of the printing process, the colours reproduced may vary from the actual colour. As a result they should be used as a guide only.

Please note: Certain alternative colours are available for special order on Movano. Restrictions apply so please consult your Commercial Vehicle retailer for more details.



VX_N_MOV_15066

Grey Pulse cloth Hard-wearing Grey Pulse cloth trim is fitted as standard across the range.



VX_N_M0V_15067

Grey vinyl**

Alternatively, grey vinyl trim can be specified at no extra cost for customers requiring a more workmanlike, wipe-clean option.

	Trir	Trim		
Exterior colours	Grey Pulse cloth	Grey vinyl**		
Solid				
Arctic White	•	•		
Signal Blue	•	•		
Mandarin Orange	•	•		
North Sea Blue	•	•		
Saffron Yellow	•	•		
Ink Blue	•	٠		
Brilliant*				
Poppy Red	•	٠		
Two-coat metallic*				
Halo Silver	•	•		
Ambient Blue	•	•		
Pearl Black	•	•		

Vauxhall Commercial Vehicles The wheels of your business.

Whatever your load, Vauxhall Commercial Vehicles are designed to help you deliver a top quality job. Our award-winning line-up can actively enhance the operating efficiency of your business by delivering outstanding load-carrying potential, low running costs and day-long driver comfort. Whichever Vauxhall Commercial Vehicle you choose, you can also rest assured that Vauxhall's nationwide network of retailers will go the extra mile to meet all your servicing and maintenance needs.

But why take our word for it? Vauxhall's commitment to keeping your business moving is recognised by van operators of all sizes across the length and breadth of the country...

40

Richard Fox, Managing Director of ITE Projects said...

to ensure we are available 24/7 to service our customers

Combo van is proving to be

as reliable as we are.



Mike Sinclair, Senior Property Partner, Aberdein Considine said...

'Our fleet of 23 Corsavan Sportives is a reflection on our business, reinforcing our professional image. Not only that, we've found them economical, reliable and fun to drive.'





Andrew Cook, Rail Structures Examiner, Amey PLC, said...

'The reasons I drive Vivaro? Simple. It's comfortable, the driving position and visibility are great and it's surprisingly compact. This makes it ideal for some of the limited access situations we encounter.'

Russell Lelliot, Managing Director, RSL Transport said...

'We've been running Movanos for years. Our two new Movanos save around 4mpg when full, compared to the old models. Which over almost 3,000 miles per week per van, is a big saving!'



Contents

Equipment 42 Safety Security Facia, instruments and controls 43 Seating Interior features Exterior features 44 Mechanical 45 Load area Audio, communication and navigation 46 Wheels and tyres Tyre ratings Technical data 47 Power and torgue curves. Engines Vauxhall Assistance and Warranties. 48 transmissions, steering, suspension, brakes, electrics, body and fuel tank capacity L1 FWD Panel Van: 49 Exterior/interior dimensions. loadspace volumes, weights and towing data L2 FWD Panel Van/Doublecab: 50 Exterior/interior dimensions, loadspace volumes, weights and towing data 1.3 EWD Panel Van/Doublecab 51 Exterior/interior dimensions, loadspace volumes, weights and towing data L3 RWD Panel Van/Doublecab: 52 Exterior/interior dimensions, loadspace volumes, weights and towing data L4 RWD Panel Van: 53 Exterior/interior dimensions, loadspace volumes, weights and towing data Fuel economy and emissions 54

Safety

 Standard features
 • Driver's airbag
 • Electronic Stability Programme-plus (ESP-plus) with traction control
 • Hill start assist

 • Anti-lock braking system (ABS) with electronic brakeforce distribution
 • Emergency brake assist
 • Height-adjustable outer head

 restraints
 • Padded head restraints
 • Inertia-reel lap and diagonal seatbelts
 • Height-adjustable outer front seatbelts

 • Anti-submarining ramps in seats
 • Laminated windscreen
 • High-level brake light

Additional features		Doublecab
Advanced Safety Assist Pack (standard on R4500 models) ¹ • Front fog lights • High beam assist • Lane departure warning • Multi-function trip computer	0	0
Front passengers' airbag with deactivation switch ²	0	0
Speed limiter (choice of three: 56mph, 62mph or 68mph) (56mph speed limiter standard on 4500 HD models – legal requirement)		0

Security

Standard features • Electronic engine deadlock immobiliser • Remote control selective door locking with three-button key and deadlocks • Unglazed rear doors (90°/180° opening) • Steering column lock • Under-floor spare wheel – winchable when rear doors opened

Additional features	Panel Van	Doublecab
Third key	0	0
Security alarm (ultrasonic detectors in cab and load area, engine compartment protection and siren) – Thatcham Category 1 approved (TCL1-101/1103)	0	0

Facia, instruments and controls

Standard features • Facia-mounted gear lever • Height-adjustable steering wheel • Gearshift indication light (manual models only) • Trip odometer • Rev counter • Coolant temperature gauge • Fuel gauge with low fuel level warning light • Warning indicators for low oil level, low brake fluid, brake pad wear, battery, engine temperature, fuel filter, seatbelt warning and doors open • Service-due indicator • Central 12-volt electrical accessory socket • Mobile phone storage with adjacent 12-volt accessory socket • Extensive facia storage • Lidded glovebox • Coin, ticket and card holder

Additional features	Panel Van	Doublecab
Digital tachograph includes CANbus interface (standard on 4500 HD models) ³		0
Cruise control and multi-function trip computer	0	0

Seating

Standard features • Pulse cloth seat trim • Driver's seat adjustable for height, reach and rake • Driver's seat armrest • Dual front passengers' bench seat • Four individually contoured rear seats (Doublecab)

Additional features		Doublecab
Vinyl seat trim ^{4.5}	N/C	N/C
'Comfort' driver's seat with armrest and lumbar adjustment ⁶	0	0
Air-suspended driver's seat with armrest ⁷	0	0
Single front passenger's seat with armrest ⁵		N/C
Single 'Comfort' front passenger's seat with adjustable armrest and lumbar adjustment ⁸	0	0

Interior features

Standard features • Multi-function display showing time, date, audio information and outside air temperature • Flat-folding middle seat back with twin drinks holders, a flat work surface and storage tray • Vinyl floor covering in cabin area • Twin sunvisors, front passengers' sunvisor with blind-spot mirror • Twin front passenger assist handles (one with single front passenger seat option) • Four-speed fan • Four adjustable face-level heating and ventilation outlets • Windscreen and side-window demist vents • Air recirculation system • Twin overhead storage shelves • Fade down cabin area courtesy light • Map reading light • Door trims with pocket and two-litre bottle storage • Lower rear seat storage pocket (Doublecab)

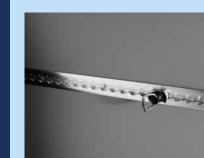
Additional features	Panel Van	Doublecab
Convenience Pack ⁹ • 'Comfort' driver's seat with armrest and lumbar support • Multi-function office bench seat with folding seat back on centre passenger seat including swivelling work tray and tilt forward seat cushions with underseat storage • Retractable A4 dashboard document clip • 'One-touch down' facility for driver's electrically operated window • Bulkhead soundproofing (Panel Van only)	0	0
Storage Pack ¹⁰ • Facia-mounted A4 lidded storage compartment • Additional lower front door pockets and 12-volt accessory socket	0	0
Smoker Pack • Removable ashtray • Illuminated cigar lighter		0
Air conditioning with pollen filter and chilled glovebox facility	0	0
Electronic climate control incorporating air conditioning with pollen filter, chilled glovebox facility, rain-sensistive, windscreen wipers, automatic lighting control and front fog lights	0	0
Side and overhead rear seat storage pockets		0



Air-suspended driver's seat with armrest.

- = Standard equipment.
- O = Optional at extra cost.
- N/C = No-cost option.
- Advanced Safety Assist Pack is not available when optional Lighting Pack or electronic climate control are specified.
- 2 = Not available with Convenience or Storage Pack options.
- 3 = Must be specified at time of ordering as it cannot be fitted retrospectively. Vehicles fitted with tachograph include odometer display in kilometres, replacing standard odometer display on instrument cluster. Option price for digital tachograph does not include calibration which must be carried out at an approved tachograph centre within 14 days of the vehicle's registration. Please note: The legislation regarding the use of tachographs is complex and operators should seek independent advice or speak to the Commercial Vehicle specialist at your Vauxhall retailer to ensure compliance. Alternatively your local DVLA office will also be able to provide clarification of the relevant legislation. Not available on 110PS Start/Stop models.
- 4 = Not available with air-suspended driver's seat options.
- 5 = Not available with Convenience Pack.
- 6 = Not available when the Construction Pack is specified.
- 7 = Not available on L2 doublecab models or in conjunction with vinyl seat trim.
- 8 = Only available in conjunction with comfort or airsuspended driver's seat options.
- 9 = Not available with front passengers' airbag, single front passenger's seat or vinyl seat options.
- 10 = Not available with front passengers' airbag.

43



Side-fixing rail.



Full-height plywood load lining panels and wheel arch protection.



Tow bar with 13-pin electrics.

44

Exterior features

Standard features • Electrically operated front windows • Foldable electrically adjustable/heated door mirrors (wide-angle on driver's side) with integrated side-repeat indicators • Two-speed windscreen wipers with variable intermittent wipe and electric screenwash • Lights-on audible warning • Manual headlight beam levelling • Integral steps in front bumper • Twin reversing lights • Rear fog lights • Exterior side marker lights (L3 and L4 Panel Van models) • Body side-protection mouldings • Wheel centre covers (excluding HD models)

Additional features	Panel Van	Doublecab
Lighting Pack (not available on R4500 models) ¹ • Static cornering lights (see page 24 for details) • Front fog lights • Automatic lighting control• Rain-sensitive windscreen wipers • Door-to-door illumination	0	0
Front fog lights	0	0
Front and rear mudflaps	0	0
Rear-view camera ¹¹	0	0
Rear-view camera with rear parking distance sensors ¹¹	0	0
Rear parking distance sensors (not available with rear-view camera option)	0	0
Two-coat metallic paint	0	0
Special paint ¹²	0	0

Mechanical

Standard features • Six-speed manual gearbox • Power-assisted steering

Additional features	Panel Van	Doublecab
Construction Pack (RWD models only) ¹³ • Air-suspended driver's seat with armrest • Automatic locking rear differential • Tow bar with 13-pin electrics (includes trailer stability programme) ¹⁴	0	0
Tecshift six-speed transmission with sequential manual gearshift and automatic mode	0	0
Engine-driven power take-off (FWD models) ¹⁵	0	0
Engine-driven power take-off (RWD models) ¹⁶	0	0
Gearbox-driven power take-off (RWD models only) ¹⁷	0	0
Increased engine idle speed (excluding 110PS Start/Stop and ECO mode)	0	0
Automatic locking rear differential (RWD models only)	0	0
Pneumatic rear suspension (L2/L3 F3300/F3500 models only) ¹⁸	0	0
105-litre fuel tank	0	0
Tow bar with 13-pin electrics (includes trailer stability programme) ¹⁴	0	0
CANbus interface (standard on R4500 HD models. Not available on 110PS Start/Stop models)	0	0
Six-pin connector for conversions (excluding 110PS Start/Stop)	0	0
Second battery (not available with single passenger seat options) ⁴	0	0

Equipment

Load area

Standard features • Nearside sliding side-access door • Illuminated load area • Load restraint lashing eyes (L1 – 6, L2/L3 – 8, L4 – 10) • Internal lockable rear and sliding side-access doors • Unglazed rear doors (90°/180° opening)

Additional features	Panel Van	Doublecab
Full-height steel bulkhead without window	٠	
Window for standard full-height bulkhead	0	
Full-height ABS plastic bulkhead with window		•
Fixed windows in nearside sliding side-access door and opposite panel ¹⁹	0	•
Sliding windows in nearside sliding side-access door and opposite panel/door ¹⁹	0	0
Glazed van pack (includes glazed side-access door and opposite panel, plus glazed rear doors) ¹⁹	0	
Offside sliding side-access door (glazed on Doublecab)	0	0
Half-height plywood load lining panels (standard on RWD models)	0	
Full-height plywood load lining panels and wheel arch protection ²⁰	0	
Resin-coated plywood load floor covering	0	
Side-mounted anchorage points (x8)	0	
Two grab handles (side-access and rear doors) ²¹	0	
Three grab handles (two side-access and rear doors) ²¹	0	
Floor and roof fixing rails (x2) and anti-slip wooden floor (not available when 'load protection net' is specified) – L2 H2/L3 H2 models ^{22,23}	0	
Floor fixing rails (x2) and anti-slip wooden floor – L2/L3 models ^{22,23}	0	
Side fixing rails (x2) and plastic side-panels – L2/L3 models ^{22,24}	0	
Side fixing rails and plastic side-panels – L2/L3 models ^{22,24}	0	
Securing lashing eyes for rail options above ²²	0	
Load securing strap for rail options above ²²	0	
Telescopic blocking bars (requires one of the fixing rail options) ²²	0	
Moveable partition wall (requires 'floor and roof fixing rails') ²²	0	
Load protection net (not available with 'floor and roof fixing rails') ²⁵	0	
Protection grille for bulkhead window (where specified) ²²	0	
Glazed rear doors (90°/180° opening)	0	0
Unglazed rear doors (270° opening) ²⁶	0	0
Glazed rear doors (270° opening) ²⁶	0	0
Heated rear windows (only with glazed rear door options)	0	0
Glazed load area roof panel (L1 and Doublecab models)	0	0
Two glazed load area roof panels (L2 H2, L3 H2 and L4 H2 models)	0	
Rear bumper with integral step (standard on RWD models)	0	0

Standard equipment. Optional at extra cost.

- Advanced Safety Assist Pack is not available when optional Lighting Pack or electronic climate control are specified.
- 4 = Not available with air-suspended driver's seat options.
- 11 = Individual rear parking distance sensors and rear-view camera options are only available together as a combined option.
- 12 = Special paint available at extra cost. Please consult your retailer for details. Restrictions apply and minimum quantity may be required. Fleet customers should contact their Vauxhall fleet sales manager.
- 13 = Not available with vinyl seat trim.
- 14 = Unless the user qualifies for a specific exemption, vehicles operated with a trailer, where the combined weight of the vehicle, trailer and payload exceeds 3500kg, will need a digital tachograph.
- 15 Manual models only. Not available on 110/125PS models when air conditioning or ECC options are specified. Only available on 136/163PS models when air conditioning or ECC options are specified.
- 16 = Manual models only. Only available in conjunction with air conditioning or ECC options. Not available on 110PS Start/Stop models.
- 17 = Not available with increased engine idle speed option or ECO mode or on 110PS Start/Stop models...
- 18 = Not available in conjunction with digital tachograph. Requires six-pin connector and CANbus.
- 19 = Not available with full-height plywood load lining.
- 20 = Mandates resin-coated plywood load floor covering, not available with glazed side-access door(s).
- 21 = Not available with side-mounted anchorage points.22 = FWD models only.
- 23 = Not available when the resin-coated load floor or load protection net options are specified.
- 24 = Not available when half or full-height load lining/trim or Glazing Pack options are specified.
- 25 = L2 and L3 models only. Not available on R4500 models.
 26 = Not available on L1 models.



Steering column mounted audio controls.

Audio, communication and navigation

Features	Panel Van	Doublecab
CD 16 BT USB CD/MP3 CD player / digital radio/stereo radio / aux-in socket / Bluetooth® connectivity for compatible mobile phones / USB connection / integrated display / two 15-watt speakers	•	•
NAVI 50 IntelliLink (available Q1 2016) Satellite navigation / 7-inch colour touch-screen / Major route mapping for Western Europe / CD/MP3 CD player / AM/FM stereo radio with 12-station presets / aux-in socket / Bluetooth® connectivity / USB connection / 20-watts per channel output / two 20-watt speakers	0	0
Steering column mounted audio controls	•	•
Flexible roof-mounted aerial	•	•

Wheels and tyres

Features		Doublecab
2800/3300 models – 6.5J x 16-inch steel wheels with 215/65 R 16 tyres	•	
3500 FWD models – 6.5J x 16-inch steel wheels with 225/65 R 16 tyres	•	٠
3500 RWD models (excluding HD models) – 7J x 16-inch steel wheels with 235/65 R 16 tyres	•	•
3500/4500 RWD HD models – 5.5J x 16-inch steel wheels with 195/75 R 16 tyres	•	
All-season tyres – Continental Vanco Four Season 2 – 225/65 R 16 (FWD) or 235/65 R 16 (RWD)	0	0
Full-size spare wheel	•	•
Full-diameter wheel covers (excluding RWD HD models)	0	0
Tyre inflation kit in lieu of spare wheel (excluding RWD models)	N/C	N/C

Tyre ratings

Tyre size	Fuel efficiency	Wet grip	External noise	
	group	performance	Measured (dB)	Group
195/75 R 16	В	В	72	((;-))
215/65 R 16	В	В	71	((;))
225/65 R 16	B-E	B-C	70	((,))
235/65 R 16	C-E	В	70	((;+)))

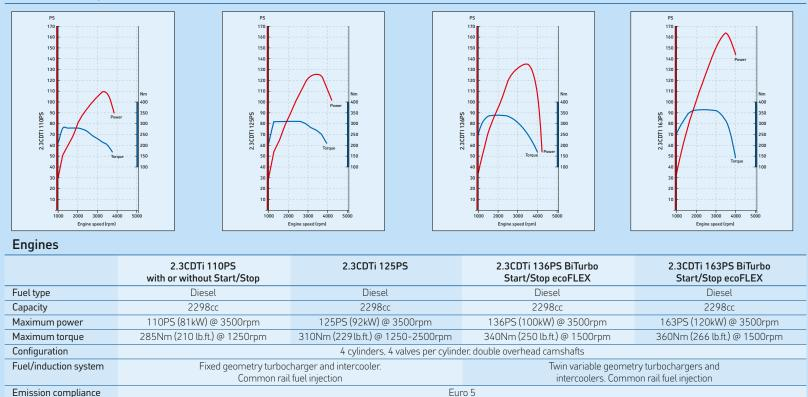
Tyre rating according to EU Regulation 1222/2009

● = Standard equipment. O = Optional at extra cost. N/C = No-cost option.

Technical data

Power and torque curves

Service interval



25,000 miles or two years (whichever occurs sooner)



Rear axle: Front-wheel drive.



Rear axle: Rear-wheel drive.

Vauxhall Assistance and Warranties**

Every Movano base vehicle comes with:

- A three-year vehicle warranty consisting of a one-year/unlimited mileage manufacturer's warranty and a second and third year manufacturer's warranty with a 100 000 miles limitation
- Vauxhall Assistance for 12 months from first registration
- Six-year body panel anti-perforation warranty

** = Warranty is only available on vehicles sourced from Vauxhall Motors Ltd. Terms and conditions apply – please see your Vauxhall Commercial Vehicle retailer for details.

Transmissions

FWD feature: Transverse engine/gearbox.

- **RWD feature:** Longitudinal engine/gearbox. • Front-wheel drive available on L1, L2 and
- L3 models
 Rear-wheel drive available on
- L3/L4 models
- Six-speed manual gearbox
- Six-speed Tecshift transmission available at extra cost. Tecshift hydraulic transmission offers all the main features and flexibility of a regular automatic, plus the performance and control of a 'one-touch' manual gearbox. In manual mode the driver changes gear sequentially by pushing the lever forward (higher gear) or pulling it backwards (lower gear), with automaticstyle 'kickdown' through two or more gears also possible in manual mode. Automatic clutch control means there is no need for a clutch pedal

Steering

- Power-assisted rack and pinion system
- Turns lock-to-lock: 3.7
- Turning circles (kerb-to-kerb/wall-to-wall):

Kerb-to-kerb Wall-to-wall

L1	12.0m (39.3ft.)	12.5m (41.0ft.)
L2	13.6m (44.6ft.)	14.1m (46.2ft.)
L3 FWD	15.7m (51.5ft.)	16.2m (53.1ft.)
L3 RWD	13.6m (44.6ft.)	14.1m (46.2ft.)
L4	15.7m (51.5ft.)	16.2m (53.1ft.)

Suspension

Front (FWD/RWD): MacPherson type with independent double wishbones, coil springs and telescopic dampers.

Rear (FWD): Tubular axle with variable-rate single leaf springs and telescopic dampers. Rear (RWD): Tubular axle with variable-rate double leaf springs (triple leaf on HD models) and telescopic dampers.

Electrics

Maintenance-free battery: 95Ah. (105Ah. Tecshift models). Alternator: 185A.

Body

- Six years' body panel anti-perforation warranty
- Galvanised body panels
- Anti stone-chip mastic coating on sills
- Flush-fitted windscreen and rear door glass (when specified)
- Detachable front towing eye
- Rear towing eye

Brakes

- Four-channel Anti-lock Braking System (ABS) with electronic brakeforce distribution
- Electronic Stability Programme-plus (ESP-plus) with traction control
- Hill start assist maintains the brake pressure for a short period after the brake pedal has been released when pulling away on a gradient of 5% or more; this helps prevent the vehicle from rolling back. The pressure is released as soon as the driver presses the accelerator and the vehicle begins to move forward. This ensures improved hill starting for increased comfort and safety
- Emergency brake assist
- Trailer stability program when the system detects a phase difference between the car and the trailer, it decreases the torque and brakes the wheels in order to re-establish control. Oscillations are stopped (fitted with tow bar option)
- Vacuum servo-assisted system
- Low brake fluid level warning light
- Low brake pad wear warning light
- Floor-mounted parking brake lever

Front ventilated disc brakes:

FWD/RWD 302mm x 28mm.

Rear disc brakes:

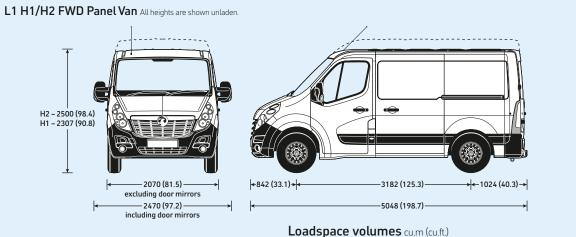
FWD/RWD 305mm x 12mm. RWD HD 305mm x 18mm.

Fuel tank capacity

80 litres (17.6 gallons). 105 litres (23.1 gallons) optional.







Panel

lspace	volumes cu.m (cu	u.ft.)		
		VDA	Maximum	
Van	– H1	7.0 (247)	7.8 (275)	
	– H2	-	8.6 (304)	

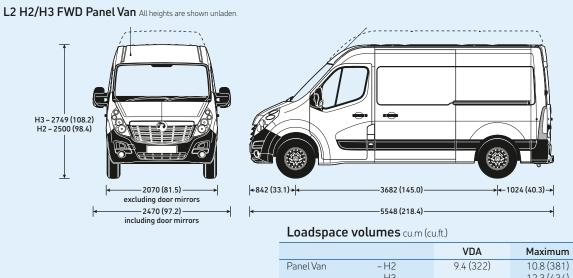
Interior dimensions

Loadspace	mm (inches)
Maximum length	2583 (101.7)
Maximum width	1765 (69.5)
Maximum height – H1	1700 (66.9)
– H2	1894 (74.6)
Width between wheel arches	1380 (54.3)
Rear and side load door(s)	mm (inches)
Rear door aperture height	
– H1	1627 (64.0)
– H2	1820 (71.7)
Rear door aperture width	1577 (62.1)
Side door aperture height	
– H1	1581 (62.2)
– H2	1780 (70.1)
Side door aperture width	1050 (41.3)
Loading height	563 (22.2)

Weights and towing data

	Plated weights and kerbweights kg					Towing weights	Plated Gross
	Front axle	Rear axle	То	tal		Trailer with brakes	Combination
L1 H1 FWD Panel Van	Plated	Plated	GVW	Kerb	Payload kg	(without brakes) kg	Weights (GCW) kg
2800 2.3CDTi	1550	1650	2800	1806	994	2500 (750)	5300
3300 2.3CDTi	1650	1900	3300	1811	1489	2500 (750)	5800
3500 2.3CDTi	1850	2100	3500	1816	1684	2500 (750)	6000
L1 H2 FWD Panel Van							
2800 2.3CDTi	1650	1900	2800	1834	966	2500 (750)	5300
3300 2.3CDTi	1650	1900	3300	1839	1461	2500 (750)	5800
3500 2.3CDTi	1850	2100	3500	1844	1656	2500 (750)	6000

Note: Kerbweights are minimum vehicle kerbweight according to European Type Approval and include all fluids. tools and a 90% fuel load. They will vary according to the vehicle specification (including options and accessories) with a corresponding variation in payload. Kerbweights are also subject to manufacturing tolerances. Payload figures do not allow for the weight of the driver or any passengers. which should therefore be deducted from the figures shown. For FWD – UK Specification adds spare wheel, radio and deadlocks to base vehicle adding 5kg. Please note that the plus pack adds 25kgs with a corresponding decrease in payload. Kerbweights are also subject to manufacturing tolerances. Payload figures do not allow for the weight of the driver or any passengers. which should therefore be deducted from the figures shown. For FWD – UK Specification adds spare wheel, radio and deadlocks to base vehicle adding 5kg. Please note that the plus pack adds 25kgs with a corresponding decrease in payload. UK plated weight specification and must never be exceeded. **Roof load** should not exceed 200kg including the weight of the roof rack/carrier when Vauxhall approved carrier system used.



Interior dimensions

Loadspace	mm (inches)
Maximum length	3083 (121.4)
Maximum length at load floor – Doublecab	2175 (85.6)
Maximum length behind rear seats – Doublecab	1990 (78.3)
Maximum width	1765 (69.5)
Maximum height – H2 – H3	1894 (74.6) 2144 (84.4)
Width between wheel arches	1380 (54.3)
Rear and side load door(s)	mm (inches)
Rear door aperture height	1820 (71.7)
Rear door aperture width	1577 (62.1)
Side door aperture height	1780 (70.1)
Side door aperture width	1270 (50.0)
Loading height	562 (22.1)

		VDA	Maximum
Panel Van	– H2	9.4 (322)	10.8 (381)
	– H3	-	12.3 (434)
Doublecab	– H2	-	6.9 (244)

Weights and towing data

	Plated weights and kerbweights kg					Towing weights	Plated Gross
	Front axle	Rear axle	То	tal		Trailer with brakes	Combination
L2 H2 FWD Panel Van	Plated	Plated	GVW	Kerb	Payload kg	(without brakes) kg	Weights (GCW) kg
3300 2.3CDTi	1650	1900	3300	1885	1415	2500 (750)	5800
3500 2.3CDTi	1850	2100	3500	1890	1610	2500 (750)	6000
L2 H3 FWD Panel Van							
3500 2.3CDTi	1850	2100	3500	1931	1569	2500 (750)	6000
L2 H2 FWD Doublecab							
3500 2.3CDTi	1850	2100	3500	2102	1398	2500 (750)	6000

Note: Kerbweights are minimum vehicle kerbweight according to European Type Approval and include all fluids, tools and a 90% fuel load. They will vary according to the vehicle specification (including options and accessories) with a corresponding variation in payload. Kerbweights are also subject to manufacturing tolerances. Payload figures do not allow for the weight of the driver or any passengers, which should therefore be deducted from the figures shown. For FWD - UK Specification adds spare wheel, radio and deadlocks to base vehicle adding 30kg. For RWD - UK Specification adds radio and deadlocks to base vehicle adding 5kg. Please note that the plus pack adds 25kgs with a corresponding decrease in payload. Gross plated weights (including axle weights) quoted on the vehicle plate are to UK plated weight specification and must never be exceeded. Roof load should not exceed 200kg including the weight of the roof rack/carrier when Vauxhall approved carrier system used.

L3 H2/H3 FWD Panel Van All heights are shown unladen.				
H3-2744 (110.5) H2-2488 (98.0)				
←────2070 (81.5) ────> ←842 excluding door mirrors	(33.1) + <	4332 (170.6)—		→ ←1024 (40.3)→
←────2470 (97.2) ───> ←── including door mirrors		6198 (244.0)		
	Loadspace	volumes cu.m (cu	ı.ft.)	
			VDA	Maximum
	Panel Van	– H2 – H3	11.3 (399) -	13.0 (459) 14.8 (523)
	Doublecab	– H2	-	9.0 (318)

Interior dimensions

Loadspace	mm (inches)
Maximum length	3733 (147.0)
Maximum length at load floor – Doublecab	2825 (111.2)
Maximum length behind rear seats – Doublecab	2640 (103.9)
Maximum width	1765 (69.5)
Maximum height – H2	1894 (74.6)
- H3	2144 (84.4)
Width between wheel arches	1380 (54.3)
Rear and side load door(s)	mm (inches)
Rear door aperture height	1820 (71.7)
Rear door aperture width	1577 (62.1)
Side door aperture height	1780 (70.1)
Side door aperture width	1270 (50.0)
Loading height	557 (21.9)

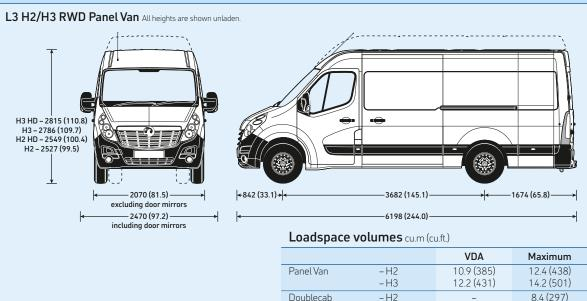
Technical data

		VDA	Maximum
Panel Van	– H2	11.3 (399)	13.0 (459)
	– H3	-	14.8 (523)
Doublecab	– H2	-	9.0 (318)

Weights and towing data

	Plated weights and kerbweights kg				Towing weights	Plated Gross	
	Front axle	Rear axle	То	tal		Trailer with brakes	Combination
L3 H2 FWD Panel Van	Plated	Plated	GVW	Kerb	Payload kg	(without brakes) kg	Weights (GCW) kg
3500 2.3CDTi	1850	2100	3500	1970	1530	2500 (750)	6000
L3 H3 FWD Panel Van							
3500 2.3CDTi	1850	2100	3500	2010	1490	2500 (750)	6000
L3 H2 FWD Doublecab							
3500 2.3CDTi	1850	2100	3500	2177	1323	2500 (750)	6000

Note: Kerbweights are minimum vehicle kerbweight according to European Type Approval and include all fluids, tools and a 90% fuel load. They will vary according to the vehicle specification (including options and accessories) with a corresponding variation in payload. Kerbweights are also subject to manufacturing tolerances. Payload figures do not allow for the weight of the driver or any passengers, which should therefore be deducted from the figures shown. For FWD - UK Specification adds spare wheel, radio and deadlocks to base vehicle adding 30kg. For RWD - UK Specification adds radio and deadlocks to base vehicle adding 5kg. Please note that the plus pack adds 25kgs with a corresponding decrease in payload. Gross plated weights (including axle weights) quoted on the vehicle plate are to UK plated weight specification and must never be exceeded. Roof load should not exceed 200kg including the weight of the roof rack/carrier when Vauxhall approved carrier system used.



terior	dimensions	

In

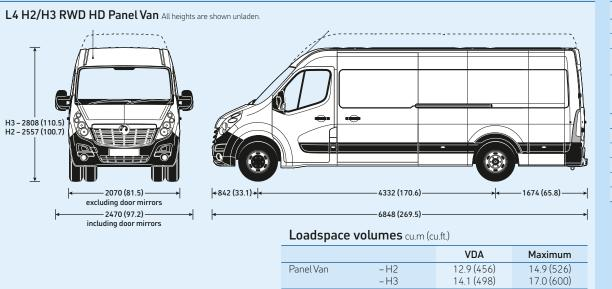
mm (inches)
3733 (147.0)
2825 (111.2)
2640 (103.9)
1765 (69.5)
1798 (70.8) 2048 (80.6)
1380 (54.3)
1080 (42.5)
mm (inches)
1724 (67.9)
1577 (62.1)
1684 (66.3)
1270 (50.0)
696-724 (27.4-28.5)

Weights and towing data

	Plated weights and kerbweights kg				Towing weights	Plated Gross		
	Front axle	Rear axle	Τα	Total		Trailer with brakes	Combination	
L3 H2 RWD Panel Van	Plated	Plated	GVW	Kerb	Payload kg	(without brakes) kg	Weights (GCW) kg	
3500 2.3CDTi	1850	2300	3500	2159	1341	2500 (750)	6000	
3500 HD 2.3CDTi	1850	2800	3500	2246	1254	3000 (750)	6500	
4500 HD 2.3CDTi	1850	3200	4500	2246	2254	3000 (750)	7500	
L3 H3 RWD Panel Van								
3500 2.3CDTi	1850	2300	3500	2148	1352	2500 (750)	6000	
3500 HD 2.3CDTi	1850	2800	3500	2279	1221	3000 (750)	6500	
4500 HD 2.3CDTi	1850	3200	4500	2279	2221	3000 (750)	7500	
L3 H2 RWD Doublecab								
3500 2.3CDTi	1850	2300	3500	2324	1176	2500 (750)	6000	

HD models have slightly reduced VDA loadspace volumes: H2 - 10.7 (378), H3 - 12.0 (424).

Note: Kerbweights are minimum vehicle kerbweight according to European Type Approval and include all fluids, tools and a 90% fuel load. They will vary according to the vehicle specification (including options and accessories) with a corresponding variation in payload. Kerbweights are also subject to manufacturing tolerances. Payload figures do not allow for the weight of the driver or any passengers, which should therefore be deducted from the figures shown. For FWD - UK Specification adds spare wheel, radio and deadlocks to base vehicle adding 30kg. For RWD - UK Specification adds radio and deadlocks to base vehicle adding 5kg. Please note that the plus pack adds 25kgs with a corresponding decrease in payload. Gross plated weights (including axle weights) quoted on the vehicle plate are to UK plated weight specification and must never be exceeded. Roof load should not exceed 200kg including the weight of the roof rack/carrier when Vauxhall approved carrier system used.



HD models have slightly reduced VDA loadspace volumes: H2 - 12.7 (448), H3 - 13.9 (491).

Interior dimensions

Loadspace	mm (inches)
Maximum length	4383 (172.6)
Maximum width	1765 (69.5)
Maximum height – H2	1798 (70.8)
- H3	2048 (80.6)
Width between wheel arches	
– L4 RWD	1380 (54.3)
– L4 RWD HD	1080 (42.5)
Rear and side load door(s)	mm (inches)
Rear door aperture height	1724 (67.9)
Rear door aperture width	1577 (62.1)
Side door aperture height	1684 (66.3)
Side door aperture width	1270 (50.0)
Loading height	717 (28.2)

Weights and towing data

	Front axle	Plated weights and kerbweights kg Rear axle Total				Towing weights Trailer with brakes	Plated Gross Combination	
L4 H2 RWD Panel Van	Plated	Plated	GVW	Kerb	Payload kg	(without brakes) kg	Weights (GCW) kg	
3500 2.3CDTi	1850	2300	3500	2270	1230	2500 (750)	6000	
3500 HD 2.3CDTi	1850	2800	3500	2324	1176	3000 (750)	6500	
4500 HD 2.3CDTi	1850	3200	4500	2324	2176	3000 (750)	7500	
L4 H3 RWD Panel Van								
3500 2.3CDTi	1850	2300	3500	2300	1200	2500 (750)	6000	
3500 HD 2.3CDTi	1850	2800	3500	2366	1134	3000 (750)	6500	
4500 HD 2.3CDTi	1850	3200	4500	2366	2134	3000 (750)	7500	

Note: Kerbweights are minimum vehicle kerbweight according to European Type Approval and include all fluids, tools and a 90% fuel load. They will vary according to the vehicle specification (including options and accessories) with a corresponding variation in payload. Kerbweights are also subject to manufacturing tolerances. Payload figures do not allow for the weight of the driver or any passengers, which should therefore be deducted from the figures shown. For FWD - UK Specification adds spare wheel, radio and deadlocks to base vehicle adding 30kg, For RWD - UK Specification adds radio and deadlocks to base vehicle adding 5kg. Please note that the plus pack adds 25kgs with a corresponding decrease in payload. Gross plated weights (including axle weights) quoted on the vehicle plate are to UK plated weight specification and must never be exceeded. Roof load should not exceed 200kg including the weight of the roof rack/carrier when Vauxhall approved carrier system used.

Fuel economy and emissions

L1 H1 FWD Panel Van	Fuel econ Urban driving	omy mpg (litre Extra-urban driving		CO ₂ emissions (g/km)#
2800 2.3CDTi 110PS	31.0 (9.1)	39.8 (7.1)	36.2 (7.8)	207
2800 2.3CDTi 125PS	31.0 (9.1)	39.8 (7.1)	36.2 (7.8)	207
2800 2.3CDTi 136PS BiTurbo ecoFLEX	39.8 (7.1)	43.5 (6.5)	42.2 (6.7)	176
3300 2.3CDTi 110PS	31.0 (9.1)	39.8 (7.1)	36.2 (7.8)	207
3300 2.3CDTi 125PS	31.0 (9.1)	39.8 (7.1)	36.2 (7.8)	207
3300 2.3CDTi 136PS BiTurbo S/S ecoFLEX	39.8 (7.1)	43.5 (6.5)	42.2 (6.7)	176
3500 2.3CDTi 110PS	31.0 (9.1)	39.8 (7.1)	36.2 (7.8)	207
3500 2.3CDTi 125PS	31.0 (9.1)	39.8 (7.1)	36.2 (7.8)	207
3500 2.3CDTi 136PS BiTurbo S/S ecoFLEX	39.8 (7.1)	43.5 (6.5)	42.2 (6.7)	176
L1 H2 FWD Panel Van				
2800 2.3CDTi 110PS	31.0 (9.1)	39.8 (7.1)	36.2 (7.8)	207
2800 2.3CDTi 125PS	31.0 (9.1)	39.8 (7.1)	36.2 (7.8)	207
2800 2.3CDTi 136PS BiTurbo S/S ecoFLEX	39.2 (7.2)	42.8 (6.6)	40.9 (6.9)	180
3300 2.3CDTi 110PS	31.0 (9.1)	39.8 (7.1)	36.2 (7.8)	207
3300 2.3CDTi 125PS	31.0 (9.1)	39.8 (7.1)	36.2 (7.8)	207
3300 2.3CDTi 136PS BiTurbo S/S ecoFLEX	39.2 (7.2)	42.8 (6.6)	40.9 (6.9)	180
3500 2.3CDTi 110PS	31.0 (9.1)	39.8 (7.1)	36.2 (7.8)	207
3500 2.3CDTi 125PS	31.0 (9.1)	39.8 (7.1)	36.2 (7.8)	207
3500 2.3CDTi 136PS BiTurbo S/S ecoFLEX	39.2 (7.2)	42.8 (6.6)	40.9 (6.9)	180
L2 H2 FWD Panel Van				
3300 2.3CDTi 110PS	31.0 (9.1)	39.8 (7.1)	36.2 (7.8)	207
3300 2.3CDTi 125PS	31.0 (9.1)	39.8 (7.1)	36.2 (7.8)	207
3300 2.3CDTi 136/163PS BiTurbo S/S ecoFLEX	39.2 (7.2)	42.8 (6.6)	40.9 (6.9)	180
3300 2.3CDTi 125PS Tecshift	33.6 (8.4)	37.2 (7.6)	35.8 (7.9)	206
3500 2.3CDTi 110PS	31.0 (9.1)	39.8 (7.1)	36.2 (7.8)	207
3500 2.3CDTi 110PS S/S ecoFLEX	34.9 (8.1)	39.8 (7.1)	38.2 (7.4)	197
3500 2.3CDTi 125PS	31.0 (9.1)	39.8 (7.1)	36.2 (7.8)	207
3500 2.3CDTi 136/163PS BiTurbo S/S ecoFLEX	39.2 (7.2)	42.8 (6.6)	40.9 (6.9)	180
3500 2.3CDTi 125PS Tecshift	33.6 (8.4)	37.2 (7.6)	35.8 (7.9)	206

L2 H3 FWD Panel Van	Fuel econ Urban driving	omy mpg (litre Extra-urban driving		CO ₂ emissions (g/km)#
3500 2.3CDTi 110PS	31.0 (9.1)	39.8 (7.1)	36.2 (7.8)	207
3500 2.3CDTi 125PS	31.0 (9.1)	39.8 (7.1)	36.2 (7.8)	207
3500 2.3CDTi 136/163PS BiTurbo S/S ecoFLEX	39.2 (7.2)	42.8 (6.6)	40.9 (6.9)	180
3500 2.3CDTi 125PS Tecshift	33.6 (8.4)	37.2 (7.6)	35.8 (7.9)	206
L3 H2 FWD Panel Van				
3500 2.3CDTi 110PS	31.0 (9.1)	38.7 (7.3)	35.3 (8.0)	211
3500 2.3CDTi 110PS S/S ecoFLEX	34.4 (8.2)	39.2 (7.2)	37.2 (7.6)	201
3500 2.3CDTi 125PS	31.0 (9.1)	38.7 (7.3)	35.3 (8.0)	211
3500 2.3CDTi 136/163PS BiTurbo S/S ecoFLEX	38.2 (7.4)	41.5 (6.8)	40.4 (7.0)	184
3500 2.3CDTi 125PS Tecshift	33.6 (8.4)	37.2 (7.6)	35.8 (7.9)	206
L3 H3 FWD Panel Van				
3500 2.3CDTi 110PS	31.0 (9.1)	38.7 (7.3)	35.3 (8.0)	211
3500 2.3CDTi 110PS S/S ecoFLEX	34.4 (8.2)	39.2 (7.2)	37.2 (7.6)	201
3500 2.3CDTi 125PS	31.0 (9.1)	38.7 (7.3)	35.3 (8.0)	211
3500 2.3CDTi 136/163PS BiTurbo S/S ecoFLEX	38.2 (7.4)	41.5 (6.8)	40.4 (7.0)	184
3500 2.3CDTi 125PS Tecshift	33.6 (8.4)	37.2 (7.6)	35.8 (7.9)	206

Fuel economy and emissions

	Urban	omy mpg (litro Extra-urban	Combined	CO ₂ emissions
L3 H2 RWD Panel Van	driving	driving	figure	(g/km)#
3500 2.3CDTi 125PS	26.4 (10.7)	32.5 (8.7)	30.1 (9.4)	246
3500 2.3CDTi 136/163PS BiTurbo S/S ecoFLEX	32.8 (8.6)	35.3 (8.0)	34.0 (8.3)	217
3500 HD 2.3CDTi 125PS	31.0 (9.1)	32.5 (8.7)	31.7 (8.9)	232
3500 HD 2.3CDTi 136/163PS BiTurbo S/S ecoFLEX	33.6 (8.4)	35.8 (7.9)	34.9 (8.1)	212
L3 H3 RWD Panel Van				
3500 2.3CDTi 125PS	26.4 (10.7)	32.5 (8.7)	30.1 (9.4)	246
3500 2.3CDTi 136/163PS BiTurbo S/S ecoFLEX	32.8 (8.6)	35.3 (8.0)	34.0 (8.3)	217
3500 HD 2.3CDTi 125PS	31.0 (9.1)	32.5 (8.7)	31.7 (8.9)	232
3500 HD 2.3CDTi 136/163PS BiTurbo S/S ecoFLEX	33.6 (8.4)	35.8 (7.9)	34.9 (8.1)	212
L4 H2 RWD Panel Van				
3500 2.3CDTi 136/163PS BiTurbo S/S ecoFLEX	32.5 (8.7)	34.9 (8.1)	34.0 (8.3)	219
3500 HD 2.3CDTi 125PS	31.0 (9.1)	32.5 (8.7)	31.7 (8.9)	232
3500 HD 2.3CDTi 136/163PS BiTurbo S/S ecoFLEX	32.8 (8.6)	35.3 (8.0)	34.4 (8.2)	216

	Fuel econo Urban	CO ₂ emissions				
L4 H3 RWD Panel Van	driving	driving	figure	(g/km)#		
3500 2.3CDTi 136/163PS BiTurbo S/S ecoFLEX	32.5 (8.7)	34.9 (8.1)	34.0 (8.3)	219		
3500 HD 2.3CDTi 125PS	31.0 (9.1)	32.5 (8.7)	31.7 (8.9)	232		
3500 HD 2.3CDTi 136/163PS BiTurbo S/S ecoFLEX	32.8 (8.6)	35.3 (8.0)	34.4 (8.2)	216		
L2 H2 FWD Doublecab						
3500 2.3CDTi 125PS	31.0 (9.1)	38.7 (7.3)	35.3 (8.0)	211		
3500 2.3CDTi 136/163PS BiTurbo S/S ecoFLEX	37.7 (7.5)	40.9 (6.9)	39.2 (7.2)	188		
3500 2.3CDTi 125PS Tecshift	33.6 (8.4)	37.2 (7.6)	35.8 (7.9)	206		
L3 H2 FWD Doublecab						
3500 2.3CDTi 125PS	30.7 (9.2)	38.2 (7.4)	35.3 (8.0)	213		
3500 2.3CDTi 136/163PS BiTurbo S/S ecoFLEX	37.7 (7.5)	40.9 (6.9)	39.2 (7.2)	188		
3500 2.3CDTi 125PS Tecshift	33.6 (8.4)	37.2 (7.6)	35.8 (7.9)	206		
L3 H2 RWD Doublecab						
3500 2.3CDTi 125PS	26.2 (10.8)	32.5 (8.7)	29.7 (9.5)	248		
3500 2.3CDTi 136/163PS BiTurbo S/S ecoFLEX	32.5 (8.7)	34.9 (8.1)	34.0 (8.3)	219		

= Official Government Test Environmental Data. Official EU-regulated test data is provided for comparison purposes and actual performance will depend on driving style, road conditions and other non-technical factors.

S/S = Start/Stop.

Trust Vauxhall

Protecting the environment

Vauxhall's commitment to the environment is demonstrated by our products' many environmental awards, won both through the use of more recycled materials and by becoming cleaner and more efficient. For information on Vauxhall's efforts to achieve an environmentally sustainable future, see www.vauxhall.co.uk/recycling

Fleet Customer Services

Our dedicated support services for fleet decision makers include factory demonstrators and information on whole life costs, company car and van taxation and finance. For further information please call **0870 010 0651**.

Vauxhall Extended Warranty

For complete peace of mind Vauxhall offers an extended warranty that can be purchased on an annual basis following the expiry of the original new vehicle warranty. It covers most mechanical and electrical components. Terms and conditions apply, for further details please contact your local Vauxhall Commercial Vehicle retailer.



Business Lease

Business Lease, from GMAC, offers the versatility of a purchase-based finance plan, while making the most efficient use of tax and cash-flow benefits for VAT-registered business users. It's available for all Vauxhall Commercial Vehicles up to 12 months old and offers highly flexible term lengths, variable deposits and a choice of payment profiles. Ask your retailer for full details.

Business First

Available to business users only. Business First enables you to drive a new vehicle without a large, initial financial outlay. You pay to use the vehicle, not to own it. The vehicle is provided over a predetermined period, and when that period comes to an end the vehicle is returned. Ask your retailer for full details.

Servicing and maintenance

The best way to maximise the performance and reliability of your Vauxhall is to have all routine servicing and maintenance carried out at a Vauxhall Commercial Vehicle retailer. Nationwide there are over 250 light commercial vehicle retailers and a further 195 heavy commercial vehicle retailers.

In the event of an accident...

Vauxhall Accident Management helps keep you mobile following an accident. Benefits include vehicle recovery. Vauxhall-approved repairs and contacting your insurer. For more details, visit www.vauxhall.co.uk/AccidentManagement.

Premier Van Centres

Our 100-strong network offers convenience, expertise and value. Enjoy while-you-wait repairs (if the parts are in stock), appointment-free service for diagnosis, transparent pricing and our Vauxhall-trained technicians will use genuine Vauxhall parts.

For more information...

For a brochure on any Vauxhall model (up to a maximum of three per caller) or location of your nearest retailer, call **0345 600 1500**.

Alternatively, details can be found on our website at: **www.vauxhall.co.uk/vans**

Proud Sponsor of Home Nations Football



Every effort has been made to ensure that the contents of this publication were accurate and up-to-date at the time of publication (July 2016) Vauxhall vehicles are equipped with components manufactured by various General Motors operating units and outside suppliers. The Company reserves the registications and withdraw products from sale without notice. Any such all learnistics will be notified to Vauxhall relatives at the earliest opportunity: please consult your local retailer for the latest information. The specifications detailed within this brochure are not necessarily applicable to alternative models such as Special Editions. Details of any such models will be contained in specific literature or found on the Vauxhall website. Please note that Vauxhall retailers are not the agents of General Motors UK Limited and are not authorised to bind the Company by any specific or implied undertaking or representation. It is advisable to ensure that your motor insurance policy provides dequate cover for additional fitted options and accessories. Please not are carcesaries only. As part of Vauxhall is policies only. As part of Vauxhall is policies only as part of Vauxhall is policies only as part of Vauxhall is policies only as part of Vauxhall is policies on and scensories. Please not necessaries how are for illustrative purposes only. As part of Vauxhall is policies on and scensories. Please not negative accessories solvas as not play to vauxhall is policies and accessories shown are for illustrative purposes only. As part of Vauxhall is policies and accessories shown are for lites accessories solvas and the provinties and puero environs and the accessories shown are for lites accessories shown are for lites and the provinties and puero environs and the accessories shown are for lites and the provinties and puero shown are for lites and the provinties and puero environs and the accessories shown are for lites and the provinties and puero environs and the accessories shown are for litesories. The scentrative purp

V2 ©2016 General Motors UK Limited Published July 2016 General Motors UK Limited, Luton LU1 3YT



COMMERCIAL VEHICLES The Wheels of Business