Trust Vauxhall

Protecting the environment

Vauxhall's commitment to the environment is demonstrated by our products' many environmental awards, won both through the use of more recycled materials and by becoming cleaner and more efficient. For information on Vauxhall's efforts to achieve an environmentally sustainable future, see www.vauxhall.co.uk/recycling

Fleet Customer Services

Our dedicated summert services for fleet managers includes factory demonstrators, a three-day test drive programme and information on whole life costs company car taxation and finance. For further information please call 0870 010 0651

Buvina vour car

GMAC offers one of the most comprehensive and competitive ranges of financing plans in the LIK. Contact your local Vauxhall retailer for details or call the GMAC customer service centre on 0845 712 3444

Sureauard protection

Specialist Mobility advice

or Freefone 0800 731 5267.

Motability accredited Vauxhall retailers can

your local Motability accredited Vauxball retailer

provide special mobility help and advice.

Blue hadge holders are entitled to very

Servicing and maintenance

The best way to maximise the performance

and reliability of your Vauxball is to have all

your nearest retailer call 0845 600 1500

mutine servicing and maintenance carried out

at one of around 400 Vauxhall retailers. To find

Surequard Assistance offers the benefits Vauxhall Accident Sunnort helps keen vou of Vauxhall Assistance for three years from mobile following an accident. Benefits include first registration, while Sureguard Warranty scene-of-accident advice, message service. also provides a parts and labour warranty assistance with claims and vehicle recovery. for high-mileage or long-term owners. Call 0800 010 304 for a free driver's pack. For details contact your local Vauxhall retailer Vauxhall Insurance or call 0870 752 7020.

Available for new and used Vauyballs a

Vauxhall Insurance policy offers a unique package designed specifically for Vauxhall drivers. For a highly competitive guotation. call 0870 024 0240 or visit our website at favourable discounts on new vehicles Contact www.vauxhall.co.uk

For more information...

For a brochure on any Vauxhall model (un to a maximum of three per caller) or location of your nearest Vauxhall retailer nlease Lo-call 0845 600 1500

In the event of an accident...

Alternatively details can be found on our website at www.vauxhall.co.uk

For a copy of this brochure in large print, Braille or on audio CD, please call 01908 553053 (Mon - Fri 09.00 - 17.00), or via our textphone service on 18001 08456 785 785

The GM Platinum Cart is issued by HEC Bank Limited and is available to nersons and 18 years or over and resident in the LIK/or 21 and over in the Channel Islands) and is subject to status and conditions. Written numbers are available upon request from The GM Platinum Card. PD Box 3615. Birmingham B3 2KL The twoical APR guoted is the rate for new customers. *Rebate Points are earned on purchases using The GM Platinum Card. Rebate Points are not earned on Balance Transfers or Cash Advances, You earn money off a new Youchail/Saab by accumulating Rebate Points under the Rebate Points Programme, Vauchail Motors Ltd is solely responsible for the contract the entraction of the Rebate Point's subject to the Rebate Point's reader may be an endering of the Rebate Point's subject to the Rebate Point's reader Vaushall/Saah vehicle model lines and unlimited Partner Points. Rehate Prints and unlimited Partner Points are redeemable as discounts on a new Vaushall/Saah vehicle and must be redeemed four years from the issue date Rebate Points may not be redeemed by Motability Contract Hire customers. The GM Card is a trading name and style of both HEC Bank Limited and Vauxhall Motors Ltd. HEC Bank registered in England No. 1117305. Resistend Office. North Street Winkleid Windsor Berkshire SL4 4TD is authorised and regulated by the Financial Services Authority. Member: HSBC OF Group: HFC Bank Limited in not a member of the same group of companies as Vauehall Motors Ltd. Saab GB Limited or GMAC UK olc. Vauehall Motors Ltd. Reportered Office Griffin House. Osborne Road Luton. Bedfordshire LL1 3YT. Reportered in England number 135767. - CN6/0987

Every effort has been made to ensure that the contents of this publication were accurate and up-to-date at the time of going to press (July 2007). Vaushall vehicles are equipped with components manufactured by various General Motors operating units and outside suppliers. The Company reserves the right to alter specifications and withdraw products from sale without notice. Any such alterations will be notified to Vauxhall retailers at the earliest opportunity; please consult your local retailer for the latest information. The specifications detailed within this brochure are not necessarily applicable to alternative models such as Special Editions. Details of any such models will. be contained in specific literature or found on the Vauxhall website. Please note that Vauxhall retailers are not the agents of Vauxhall Motors Limited and are not authorised to bind the Company by any specific or implied undertaking or representation. It is advisable to ensure that your motor insurance policy provides adequate cover for additional fitted potions and accessories. As part of Vauxhall's policy of environmental care, this brochure is printed on Gaper manufactured using Elemental Chlorine Free pulos from specially farmed, sustainable timber resources. All rights reserved. No part of this publication may be reproduced in any form or by any means, without the prior written permission of Vauxhall Motors Limited.

VM0707349 Published August 2007 (BMB/Gravmatter) Vauehall Motors Limited Luton LU1 3YT



new Vauxhall with The GM Card

 100 Rebate Points worth £100 when you use The GM Card for the first time

 Rehate Point saving is on top of any discount or offer negotiated with the Retailer

 Earn 3 Rebate Points (£3) for every £100 vou spend

Typical 14.9% APR variable To apply call 0845 746 2777 or visit www.gmcard.co.uk

Vectra and Signum 2008 Models Edition 1









VECTRA AND SIGNUM.

Poised, muscular and unmistakably purposeful, Vectra and Signum exude confidence and attitude. Dramatic lines, advanced driving dynamics and the highest levels of interior quality all combine to set high standards of comfort and control. Hatchback, estate or saloon, Vectra is rewarding to drive, whatever the conditions. Equally engaging on the road, Signum presents an exciting blend of space, flexibility and style that's like no other executive hatch.

Vectra and Signum from Vauxhall. Isn't it time you took control?

This brochure covers Vectra Life. Exclusiv, SR. Design and Elite and Signum Elegance. Exclusiv, Design and Elite models only Some of the vehicles shown include options and accessories available at extra cost. And not all of the features described are available an every model. So please check in the Equipment section for further details. From time to time, we also affer alternative Vectra and Signum models such as Special Editions. featured in their own separate literature of found on the Vauhall website: www.vauhall.com

Vectra and Signum range Driver features (16)-Comfort features (18)-Vectra versatility 20 Signum flexibility 22 Engines, transmissions and chassis (24)-Safety and security 26 Vectra and Signum line-up 28-Options and accessories (40)-Vectra VXR (46)-----Colours and trims 50 Equipment and technical data (54)-



REFINEMENT AND EXCITEMENT CAN CO-EXIST

"Outstanding refinement; comfortable and enjoyable drive; flexible, clean and frugal engine; classy cabin." *What Car? – December 2005*

VECTRA. A NEW DEFINITION OF REFINEMENT

Vectra's bold and uncompromising lines make a strong statement about the car: significant changes beneath the skin ensure this style is matched with high levels of refinement.

What do we mean by refinement? Smooth, sustainable performance. The ability to conduct a civilised conversation at motorway speeds. The feeling of being in control. Above all, the car is altogether more rewarding to drive, with improved roadholding allied to the highest levels of comfort.



Underlining its reputation for refinement, practicality and roominess, Vectra was named Best Estate Car in the What Car? Car of the Year Awards 2006 and 2007.

"The Vectra can be hustled along a twisty road with total confidence and, yet, even put a smile on your face." *What Car? - November 2005*



SIGNUM. A REDEFINITION OF EXECUTIVE HATCH

With a longer wheelbase that frees up more interior space than even the roomy Vectra hatchback. Signum totally redefines the concept of the executive hatch. More refined and altogether more comfortable, the latest models combine premium saloon quality with the versatility of an estate and the flexibility of an MPV

Inside, Signum's innovative FlexSpace[®] concept sets a whole new standard in rear seat passenger comfort. While a state-of-the-art satellite navigation system - fitted as standard on every Signum model - keeps the driver feeling every bit as relaxed as those sitting behind.

"... motorway journeys were impressively quiet, with road and wind noise kept to a minimum. The long sixth gear also ensures that the Signum feels relaxed at 70mph." *Auto Express – 19 October 2005*





ENJOY THE FEELING OF BEING IN CONTROL

Now beats the rest for refinement, ride comfort, andling and interior quality..." *What Car? – November 2005*



VECTRA: RELAX IN FULLY EMBRACING COMFORT

Settle into the tremendous bucket seats (long a Vauxhall strength), start the 2.2-litre petrol engine we chose first and Irive away – and immediately things feel good." *MSN Cars UK*

Estate model illustrated lef



DISCOVER THE SECRET OF EFFORTLESS COMPOSURE

"The Vectra has always been a refined car, but now there's an added pizzazz to its repertoire." *Fleet News - 1 September 2005* Multi-function control pad. Located on the driver's door armrest, this brings together the switches for the electric windows, central door locking and door mirrors in one convenient location.



Adjustable steering column. A steering wheel adjustable for reach and rake, backed by a high level of seating adjustment on all models, makes it easy for drivers of all shapes and sizes to achieve the ideal driving position.

Enjoy the feeling of being in control

"The cabin is equally accommodating... helping people of all shapes and sizes to get comfortable." *What Car? – March 2007* Multi-adjustable seats. All models feature eight-way adjustment of the driver's seat (reach, rake, height and tilt) plus lumbar adjustment; eight-way adjustment extends to the front passenger's seat on Design and Elite models. Satellite navigation. Uses the international network of GPS (Global Positioning System) satellites linked to a CD-ROM-based mapping system to guide you to wherever you want tog a anywhere in mainland Britian ATraffic Message Channel (TRA) (Function a supply an alternative route when traffic conditions demand, using information received via a dedicated radio frequency You can even plan your route to avoid motorways The technology is standard on Vectra Elte and right across the Signum line-up. A range of Vectra Nav models – Life, Exclusiv, Design and SRI-is now available featuring satellite navigation as standard at na stractive price.

7.04 1



 Foldable door mirrors. Every Vectra and Signum model comes with twin electrically adjustable door mirrors. which are also heated (with an automatic timed cut-off) for fast demisting on wintry mornings. They're foldable. too. helping avoid bumps and scrapes in tight parking situations. Multi-function display. The centrally positioned, five-inch monochromatic screen displays the time, outside temperature, date and audio information, plus an ice warning. The same display is used for the check control warning functions and trip computer.



Cruise control. The easy-to-use, tap-up/tap-down cruise control. is standard on all Vectra and Signum models. It allows you to maintain a steady speed without keeping your foot on the throttle. So it's more comfortable on long journeys and easier to keep to speed limits too.

♥ Front and rear parking distance sensors. This optional system helps safeguard your car. Sensors provide an audible warning when an object is sensed in front of or behind the vehicle.

-(18)

Sensing features. Headlights that switch on automatically when it gets dark. Wipers that swing into action the moment they sense rain on the windscreen. A rear-view mirror that 'dips' when it detects glare from the car behind. All of these features are standard on Design and Elite models.



 Electronic Climate Control (ECC). Electronic Climate Control (ECC) lets you choose a different temperature from your fellow front nassenger - and can even compensate for the effects of sunlight falling on one side of the car.

> Air conditioning and automatic air conditioning. Air conditioning means plenty of chilled air on hot days and quicker demisting on damp days - plus a safer, fresher travelling environment all year round. Vectra Design models fitted with the latest automatic air conditioning system offer many of the benefits of ECC - including maintenance of a constant temperature and a built-in sunlight sensor - but with air distribution (windscreen footwell etc) controlled manually and no central display.

Adjustable front seat centre armrest. Another standard feature that combines comfort and practicality for front seat passengers, the adjustable centre armrest has two-stage storage. There's a shallow tray - ideal for your mobile phone and loose change - plus a deeper compartment below.

ant: 20.57 12:00 Coly Blumboth Phone house Blumtooth PIN a state of the

 DAB/MP3/Bluetooth[®] phone technology. Both Vectra and Signum feature high-tech audio systems that put you in full control of the listening environment with features including DAB digital radio. CD autochanger and an advanced MP3 format stereo radio/CD player. The CD 70 audio unit also features an auxiliary-in socket so you can play tracks direct from your personal MP3 player. Integrated mobile phone* technology is also available featuring voice activation and Bluetooth® wireless connectivity. You'll find all the details on page 65 of the Equipment section.

*Please refer to the Vauxhall Car and Accessory Price Guide for a list of phone-specific cradles

Electrically operated slide/tilt glass sunroof. A lighter cabin, extra fresh air when you need it - plus a preset function that lets you dial in your preferred setting.

Appreciate the high levels of equipment

"Better in all key areas; looks, driving and costs." FleetWeek - 31 August 2005



Vectra. Explore the benefits of flexible space

"... headroom is generous, and there's no arguing with the 500-litre boot." Auto Express – 7 October 2005

Power tailgate. The estate tailgate can be opened and closed automatically using either the remote control key fob or a button located on the inner tailgate and may be stopped in any position. An obstruction-sensing safety mechanism helps prevent accidents when closing the tailgate.



Load-restraining net. Handily concealed in its own spring-loaded cartridge when not in use, the estate's vertical load-restraining net can be fixed either behind the rear seat or directly behind the front seats when the rear seat is folded down. This helps prevent luggage from being thrown forward into the passenger area during transit.



 Underfloor storage. Vectra Estate utilises every spare inch of space. with an underfloor storage area that's perfect for carrying items out of sight and away from the luggage area.



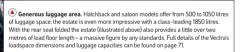
side rail hooks the ElexOrganiser® Pack creates easy secure and clearly defined storage compartments within the Vectra Estate luggage area, using rails built into the side panels and a flexible arrangement of nets and dividers.

FlexOrganiser[®] Pack. Consisting c

a 3D storage net, side net pocket and four

Both parts of the seat can be folded down in one movement without removing the head restraints.







Integrated roof rails. Full-length, slimline roof rails accentuate the Vectra estate model's extended roofline as well as providing a practical mounting point for roof carrier accessories such as bicycle carriers and roof boxes.





Thanks to its innate roominess and the innovative FlexSpace® rear seating concept. Signum can be transformed in seconds from a plush executive express featuring two fully contoured rear seats with an additional centre rear seat - ideal for that occasional fifth passenger - into a capacious and refreshingly versatile travelling environment, perfectly equipped to accommodate the differing demands of work, family and friends.

Extended wheelbase. Signum's extended wheelbase – relative to Vectra hatchback and saloon models - helps create a more roomy passenger environment, particularly in the rear. Allied to the car's finely adjustable - and reclinable - FlexSpace® seats, it gives the car a quality that is unique in the marketplace. In addition, full-length, slimline roof rails on Exclusiv and Elite models accentuate the car's extended roofline as well as providing a practical mounting point for roof carrier accessories such as bicycle carriers and roof boxes. The roof rails are also available as an option on Elegance and Design models.



 Individual rear seats Slide the two fully contoured individual rear seats back and forth, independently of one another to achieve the perfect mix of legroom and storage space. There's also a fold-down rear centre armrest

V 40/20/40 split rear seat. Adding to Signum's versatility, the rear seat is split 40/20/40 to accommodate the desired blend of passengers and luggage. Further explanation can be found in the Technical data section on page 74.



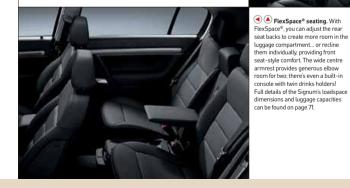
Generous load area. Fold the rear seat back forward - in a simple, onehanded movement - and you create a massive, flat, 1410 litre load area.



Signum. Adjust your space to suit your mood

"The car is at its best in the rear. Two sumptuous individual chairs provide a limousine feel with exceptional legroom, and are easily folded to create a huge load area." Auto Express - 5 October 2005

-(22)



Experience genuine performance with control

"Vauxhall has made a fantastic job of updating the Vectra. It has managed to retain the superlative refinement and cosseting ride... yet sharpen the drive to the extent that it's now one of the most rewarding cars in this class. The 2.2i engine is a joy." What Car? - November 2005



Chassis tuned to UK roads. The UK's unique road surfaces present a special challenge to chassis engineers. That's why so much care has been taken tuning the cars' chassis to our less-than-perfect surfaces. Specific improvements include revised front anti-roll bars and bushes revised rear suspension bushes and attendant revisions to springs and damners. There is also a stiffer 'handling' bush in the front suspension to enhance the responsiveness of the steering and specific power assistance characteristics for individual models. The process has been so successful that it has become a fundamental part of all future Vauxball development programmes.

Active Select. The optional fiveand six-speed automatic transmissions feature an Active Select facility which enables drivers to switch from automatic to manual sequential mode using a second transmission gate.





powerful for an engine in this class. And the 3.0CDTi V6 24v engine boosts nower even further making 184PS available to Vectra and Signum drivers Interactive Driving System-Plus

Advanced diesel line-up. Both the 120PS 19CDTi and 150PS 19CDTi 16v common rail diesel engines offer strong nerformance allied to smooth power delivery and rigorous emissions controlthe 16-valve 150PS version is particularly

THE CAN.

2.2i 16v direct petrol engine. A high-tech, all-aluminium unit with dual balancer shafts for outstanding smoothness and refinement. The direct injection system increases both nower and torque while improving fuel consumption and CO₂ emissions. A six-speed manual gearbox is standard. 1.8i 16v petrol engine with Variable 2.8 litre Turbo engine. Developing Valve Timing, Combining more power 250PS, the 2.8i V6 24v Turbo petrol engine and lower fuel consumption, the 140PS features a twin-scroll turbocharger for 1.8i 16v VVT engine employs Double rapid response at lower revs and smooth. Continuous Variable Cam Phasing even torque distribution Available with (DCVCP) to provide most of the available Vectra and Signum Elite six-speed torque across a wide rev band. automatic models and Signum Design

with manual gearbox.



Remote control alarm system. Ultrasonic security alarm system features forced entry detection, along with tilt, movement and rear glass breakage sensors plus a power siren complete with its own power supply.

Additional security. Every Vectra and Signum model is packed with security features including central deadlocking and an engine immobiliser. Hatchback and estate models also feature a luggage compartment cover to hide valuables from prving eves.

Active-safety front seat head

restraints. Activated by the weight

of the occupant's body being forced

forwards and upright in the event

of a rear impact, helping to reduce

whiplash injuries.

back into the seat, the restraint moves



Anti-lock Braking System (ABS). The system has been shown to help reduce stopping distances, particularly on slippery surfaces. By preventing the wheels from locking up it also allows you to retain control of the steering during emergency braking.

> Electronic Brakeforce Distribution (EBD). Works in conjunction with the ABS system to distribute the applied braking force between the wheels most able to use it. This allows the car to brake in a stable manner whatever load vou're carrving.

Cornering Brake Control (CBC). Makes the car easier to control in

Emergency Brake Assist (EBA). Detects the urgency with which the brake pedal is pressed and rapidly increases the pressure to the maximum the system can provide, shortening stopping distances. Further explanation can be found in the Technical data section

Electronic Stability Programme

(ESP-Plus). Senses when the vehicle is about to slide on a bend and applies braking on up to three wheels, correcting the slide and helping you regain control more rapidly. The system also incorporates traction control. Further explanation can be found in the Technical data section on page 74.

Feel safe and protected at all times

"The car is now a more complete package." The Sun - September 2005

-(26)

Adaptive Forward Lighting (AFL). This advanced bi-xenon lighting system ensures the headlight beams are always aimed in the direction you're about to go - and not necessarily the direction the front of the car is already pointing in! As Autocar magazine put it in a test report: AFL is easy to get used to and hugely improves visibility for night driving. Further explanation can be found in the Technical data section on page 75.

ISOFIX child seat restraint system. This rigid anchoring mechanism, fitted to the outer rear seats, virtually eliminates the dangers that can result from improper installation, particularly when used with a Vauxhall accessory ISOFIX child seat.

Six airbags. All models come with driver's and front passenger's airbags along with front seat side-impact and fullsize curtain airbags.



extreme situations, especially when braking sharply on a bend. Particularly effective when carrying out emergency manoeuvres. Further explanation can be found in the Technical data section on page 74.

on page 74.





VECTRA AND SIGNUM

Vectra and Signum. Two great model ranges tied to a single concept: to give drivers the very best in style, driving refinement and choice. With a mix of hatchback, estate, saloon and executive hatch body styles – backed by a wide selection of engines and trim levels (five for Vectra, four for Signum) it's easy to identify the Vectra or Signum model that is best suited to your needs.

The following pages provide a handy overview of each particular model, broken down by body style, engine availability and equipment highlights; the Equipment and Technical Data section provides the fuller picture. (29

LIFE Hatchback | Saloon | Estate

Standard features include:

• Full-size curtain airbags

Anti-lock braking system

Front seat side-impact airbags

Fight-way adjustable driver's seat

Active-safety front seat head restraints

Driver's and front passenger's airbags

Air conditioning

€ ă نە Life

 Steering column adjustable for reach and rake Remote control security alarm Remote control central deadlocking • CD 30 stereo radio/CD player Steering wheel mounted audio controls Cruise control Electrically operated front windows Electrically adjustable/heated door mirrors Chrome-effect interior door handles Door-to-door illumination Adjustable front centre armrest with storage facility Foldable door mirrors Interior nollen filter

Engine availability and insurance groups (ABI)

1.8i 16v VVT	9E
1.9CDTi (120PS)	10E
1.9CDTi 16v (150PS)	10E





Life Nav models feature: CD 70 satellite navigation system with graphic display

 \mathbf{O}

Sat Nav

EXCLUSIV Hatchhack | Estate

Standard features include: Driver's and front passenger's airbags Front seat side-impact airbags • Full-size curtain airbags · Eight-way adjustable driver's seat Active-safety front seat head restraints Remote control security alarm Remote control central deadlocking CD 30 stereo radio/CD plaver Electrically operated front windows Electrically adjustable/heated door mirrors

Additional features over and above Life models:

 Charcoal metallic/aluminium-effect inserts on facia and doors Front map reading lights Two rear reading lights Illuminated vanity mirrors Rear seat drinks holders 16-inch Structure wheels with 215/55 R 16 ultra-low profile tyres Chrome-effect window trim Body-colour door handles Body-colour sports front air dam Two-tone horn

Engine availability and insurance groups (ABI)

18i 16v VVT 9E 19CDTi (120PS) 10E 1.9CDTi 16v (150PS) 10E





Exclusiv Nav models feature: CD 70 satellite navigation system with graphic display

6 Sat Nav

Optional Exclusiv Plus Pack includes:

 17-inch alloy wheels with locking wheel bolts and 215/50 R 17 ultra-low profile tyres CDC 40 stereo radio with DAB/integral six-disc CD autochanger with MP3 format/graphic information display Front fog lights

(31)-

-(30)

SRi

Vectra

SRi

-(32)

Hatchback | Estate

Standard features include: • Six airbags Eight-way adjustable driver's seat Steering column adjustable for reach and rake Remote control security alarm Remote control central deadlocking · Body-colour sports front air dam Electrically adjustable/heated door mirrors

Additional features over and above Exclusiv models:

 Lowered and uprated sports suspension Trip computer

 Sports instruments Three-spoke leather-covered sports steering wheel Sports front seats Front fog lights • Leather-covered gear knob (manual) 17-inch allov wheels with 215/50 R 17 ultra-low profile tyres Visible stainless steel exhaust tailpipe (hatchback only) Visible dual branch tailpipes on 2.2i 16v Direct. 2.0i 16v Turbo and 3.0CDTi V6 24v (hatchback only) • Dark-tinted Solar Protect® glass excludes windscreen and front door windows (estate only) Dark-style headlights and tail lights Body-colour rear lip spoiler (hatchback only)





Optional SRi Plus Pack* includes: 19-inch allov wheels with 235/35 R 19 ultra-low profile tyres CDC 40 stereo radio with DAB/integral six-disc CD autochanger with MP3 format/graphic information display

Engine availability and insurance groups (ABI) 1.8i 16v VVT 2.2i 16v Direct 2 Oi 16v Turbo 19CDTi (120PS) 11F 19CDTi 16v (150PS) 11F 3.0CDTi V6 24v

12E

 CD 70 satellite navigation system with colour monitor 10E 11E 12E Colour Sat Nav

SRi Nav models feature:

SRi Nav models with Exterior Pack (illustrated below) feature: • 18-inch alloy wheels with 225/45 R 18 ultra-low profile tyres • VXR-style sports front air dam Front lower spoiler Rear lower skirt Rear spoiler Side sills

 VXR-style three-spoke leather-covered sports steering wheel VXR-style leather-covered gear knob

Model illustrated features Exterior Pack and two-coat metallic paint, optional at extra cost.



(33)-

Two-coat metallic paint, optional at extra cost.

DESIGN

Hatchback | Saloon | Estate

Standard features include: • Six airbags • Anti-lock braking system • Eight-way adjustable driver's seat • Remote control security alarm • Electrically operated front windows

Additional features over and

16-inch allov wheels with 215/55 R 16

Rain-sensitive windscreen winers

above Exclusiv models:

ultra-low profile tyres

Automatic air conditioning

-(34)

 Electro-chromatic anti-dazzle rear-view mirror
 Automatic lighting control
 Leather-covered steering wheel
 Electrically operated rear windows
 Power tailgate (estate models only)
 Driver information centre incorporating trip computer
 Eight-way adjustable front passenger's seat
 CDC 40 stereo radio with DAB/integral six-disc CD autochanger with MP3 format/graphic information display
 Front fog lights

Engine availability and insurance groups (ABI)

1.8i 16v VVT	10E
2.2i 16v Direct	11E
1.9CDTi (120PS)	11E
1.9CDTi 16v (150PS)	11E





Design Nav models feature: • CD 70 satellite navigation system with colour monitor



ELITE Hatchback | Estate

Standard features include:

- Six airbags
- Automatic lighting control
- Electro-chromatic anti-dazzle
rear-view mirror
- Remote control security alarm
- Remote control security alarm
- Reinote control security alarm
- Rain-sensitive windscreen wipers
- Rain-sensitive wipe

Additional features over and above Design models:

Leather trim
 Electronic Stability Programme
 (ESP-plus) (V6 models only)
 17-inch alley wheels with 215/50 R 17
 uitra-low profile tyres
 Electronic climate control
 CD 70 stereo radio/CD player with
 MP3 format/satellite navigation
 with colour monitor
 Auxiliary-in socket
 Chrome door handles
 Silver-effect roof rails (Estate)

Engine availability and insurance groups (ABI)

 22i 16v Direct
 12E

 2.8i V6 24v Turbo automatic
 15E

 1.9CDTi 16v (150PS)
 12E

 3.0CDTi V6 24v
 13E

5-speed automatic transmission and two-coat pearlescent paint, optional at extra cost.





Optional Elite Plus Pack includes: • 18-inch alloy wheels with 225/45 R 18 ultra-low profile tyres • Electrically operated slide/tilt glass sunroof with multi-position pre-set facility and interior blind



(35)-

Vectra

Elite

Two-coat pearlescent paint is optional at extra cost.

FLEGANCE Executive Hatch

Air conditioning

trip computer

reach and rake

colour monitor

Six airbags

wheel

Standard features include:

Anti-lock braking system

· Eight-way adjustable driver's seat

Three-spoke leather-covered steering Signu Driver information centre incorporating Cruise control Steering column adjustable for Ξ • CD 70 stereo radio/CD player with Eleganc Auxiliary-in socket Ð

-(36)

 Front map reading lights Remote control security alarm Remote control central deadlocking · Electrically operated front and rear windows Electrically adjustable/heated door mirrors Charcoal metallic/aluminium-effect inserts on facia and doors • 17-inch alloy wheels with 215/50 R 17 ultra-low profile tyres • Dark-tinted Solar Protect® glass Visible dual branch tailpipes on 2 Oi 16v Turbo

MP3 format/satellite navigation with





Engine availability and insurance groups (ABI)	
1.8i 16v VVT	9E
2.2i 16v Direct	10E
2.0i 16v Turbo	12E
1.9CDTi (120PS)	10E
1.9CDTi 16v (150PS)	10E



EXCLUSIV Executive Hatch

Standard features include:

 Air conditioning Six airbags Anti-lock braking system Eight-way adjustable driver's seat Driver information centre incorporating trip computer Steering column adjustable for reach and rake Remote control security alarm Electrically operated front and rear windows Charcoal metallic/aluminium-effect inserts on facia and doors CD 70 stereo radio/CD player with MP3 format/satellite navigation with colour monitor Auxiliary-in socket

Additional features over and above Elegance models

 Leather-covered gear knob (manual) Lowered and uprated sports suspension Front fog lights • 18-inch alloy wheels with 225/45 R 18 ultra-low profile tyres Silver-effect roof rails Two-coat metallic or pearlescent paint





Engine availability and insurance groups (ABI) 1.8i 16v VVT 2.2i 16v Direct

9E 10E 10E 1.9CDTi (120PS) 1.9CDTi 16v (150PS) 10F



(37)-

Two-coat pearlescent paint, optional at extra cost.

DESIGN Executive Hatch

Standard features include:

· Eight-way adjustable driver's seat

17-inch alloy wheels with 215/50 R 17

CD 70 stereo radio/CD player with

MP3 format/satellite navigation

Remote control security alarm

Electrically operated front and

Air conditioning

Six airbags

Trip computer

rear windows

ultra-low profile tyres

with colour monitor

Auxiliary-in socket

Signum Design

-(38)

Additional features over and above Elegance models: Electronic Stability Programme (V6 models only) Lowered and uprated sports suspension Sports front seats Rain-sensitive windscreen wipers Automatic lighting control Electro-chromatic anti-dazzle rear-view mirror • Eight-way adjustable front passenger's seat Dark-style headlights and tail lights Front fog lights Indirect night lighting Visible stainless steel exhaust tailpipe on 19CDTi models Visible dual branch tailpipes on 2.2i 16v Direct. 2.0i 16v Turbo and V6 models



		- 10		6	
I	57				7
3	o HO	5		27	
			2		

1	Engine availability and insurance groups (ABI)	
	2.2i 16v Direct	10E
100	2.0i 16v Turbo	12E
- 62	2.8i V6 24v Turbo	15E
	1.9CDTi (120PS)	10E
	1.9CDTi 16v (150PS)	10E
	3.0CDTi V6 24v	12E



ELITE Executive Hatch

Standard features include:

- Six airbags
- Anti-lock braking system
- Light-way adjustable driver's seat
- Leather-covered steering wheel
- Trip computer
- Steering column adjustable for
reach and rake
- Remote control security alarm
- Remote control security alarm
- Remote control central deadlocking
- Electrically operated front and
rear windows
- CD 70 stereo radio/CD player with
MP3 format/satellite navigation
with colour monitor
- Auxiliary-in socket

Additional features over and above Elegance models Electronic Stability Programme (V6 models only) Leather seat and door trim Eight-way adjustable front passenger's seat • 17-inch alloy wheels with 215/50 R 17 ultra-low profile tyres Electronic climate control Rain-sensitive windscreen wipers Automatic lighting control Electro-chromatic anti-dazzle rear-view mirror Front fog lights Chrome-effect door handles Indirect night lighting Visible dual branch tailpipes on 2.0i 16v Turbo and V6 models Silver-effect roof rails

Two-coat pearlescent paint, optional at extra cost.





Engine availability and insurance groups (ABI)

 22i 16v Direct
 11E

 20i 16v Turbo
 13E

 28i V6 24v Turbo automatic
 15E

 19CDTi 16v (150PS)
 11E

 30CDTi V6 24v
 13E



Signum

(39)-

Options and accessories

Vauxhall options and accessories are all about choice - selecting your new car, then personalising it to suit yourself. There's a choice of factory-fitted options and a huge range of retailer-fit accessories. You can also choose styling products from the VXR range as well as auto design specialist Irmscher International. You'll find further information on the following pages or just ask your Vauxhall retailer for more details.





Inspired by our hugely successful racing team, VXR styling products reflect their experience, knowledge and passion for style and performance. Available on Vectra as factory-fit option packs or accessories fitted by your Vauxhall retailer. the VXR range adds flair, personality and excitement to your car.

✓ ▼ Vectra VXR Styling Pack One* Front lower spoiler Rear lower skirt (Hatchback/Estate) Rear lin spoiler (Hatchback) Rear roof spoiler (Estate) Side sills

*Factory-fit option pack not available on saloon models. However, individual VXR styling parts are available as retailer-fit accessories. Model illustrated also features ontional 19-inch allow wheels





Developed in conjunction with auto design specialists Irmscher International, Vectra and Signum styling accessories perfectly complement the vehicle's lines, as well as being manufactured to the same exacting standards as the cars themselves. For availability details of these features, please refer to the Vauxhall Car and Accessory Price Guide.

Model illustrated features Irmscher front lower spoiler, cross hatch grille with aluminium upper and laser-etched Irmscher' logo, side sills, chrome-effect door mirror covers. reac maf spailer and 19-inch GT Star allow wheels





Irmscher alloy wheels. They're the perfect way to personalise your Vectra and Signum. With a huge range to choose from (style illustrated is Stila), and sizes from 16 to 20 inches, you're sure to find one to suit your style and budget. And don't forget to ask about our accessory wheel locking kits too.

(41)



Mobile phone system with Bluetooth®*. With the optional mobile phone system, your phone interfaces with the audio unit, for full operation via the steering wheel controls and facia display. Bluetooth® wireless connectivity with voice activation is included. See page 65 for more detailed information.

*Please refer to the Vauxhall Car and Accessory Price Guide for a list of phone-specific cradles.



FlexOrganiser® Pack (Estate only).
 3D storage net
 Side net pocket
 Four side rail hooks



option packs



Individual options include: • Electrically operated slide/tilt glass sunroof • Interactive Driving System-plus with Continuous Damping Control • Parking distance sensors



Towing Pack (Estate only). • Retractable tow bar • Setf-levelling rear suspension (not with sports suspension) • Trailer stability programme • Electronic Stability Programme (ESP) incorporating traction control ▲ Adaptive Forward Lighting (AFL). The optional lighting system swivels the headlight beams up to 15 degrees for improved vision as you turn a corner. Above 65mph. It raises the dipped headlight beam slightly, also to increase safety – returning to normal beam automatically as speed is reduced. See page 75 for more detailed information. Available individually or in special packs at great prices. Vectra and Signum options can make life better in so many ways. Parking distance sensors. Adaptive Forward Lighting. an electric sunroof – there's a huge range to choose from. Simply make your choice when you order your new car and it'll be fitted at the factory for you. You'll find further information on availability in the Equipment section. Or you can ask your Yauxhall retailer.



Options

and



our website at www.vauxhall-accessories.com

Side loading bicycle carrier. The perfect solution for easy loading and unloading, this innovative carrier has a swinging support bar which ensures the bike clears the side and roof of the car. A gas-assisted strut helps take the weight of the bike. Two carriers can be fitted to one base carrier



Child seats. Vauxhall offers a range

of child seats, ergonomically styled for

(for babies from birth to 13kg) and Kid

(15-36kgs) seats are fixed with a standard

Duo ISOFIX (9-18kg) can also be attached

dangers of incorrect child seat installation.

comfort and safety. The Baby-Safe

lan and diagonal seatbelt, while the

using the ISOFIX child seat restraint fittings, which are standard on the outer rear seats of all Vectra and Signum models The rigid ISOFIX anchoring mechanism virtually eliminates the

Vauxball accessories are the right choice for your Vectra and Signum. Whatever you're into, there's certain to be a Vauxball

accessory with your name on it: all fitted by trained Vauxhall professionals. We've only featured a small selection of what's

available here. The Vauxhall Car Accessory Brochure and Car and Accessory Price Guide give further details. Or check out

Base carrier and roof box. The Vauxhall roof rack system begins with a base carrier, comprising two T-track roof bars which support a wide range of attachments. These include a choice of high capacity roof boxes, each one lockable and easy to fit.



Tow har and 12N electrics Tow in confidence with the detachable tow bar available for Vectra and Signum. It won't get in the way when you don't need it But it's easy to mount when you do And naturally, it is tested to comply with top European standards. Accessory towing mirrors are also available.

Vauxhall accessory packs bring together a selection of essential accessories at great prices, helping you to protect your car and equipping you for roadside emergencies.

Protection Pack.

Velour mats Mudflans Cargo liner

Map net. Ideal for securing all those odds and ends that might clutter up your cabin area, and a perfect place to store vour map.



Protection Plus Pack. · Paint and trim protection

 Velour mats Mudflans

Dog guard with space divider grid* (estate only). The heavy-duty steel dog guard helps keep your pet secure and protects passengers in the event of sudden braking. The space divider grid (sold separately) allows luggage to be stored on one side, and the dog to travel on the other.

*The space divider grid can only be used in conjunction with the dog guard. N.B. Dog guard requires fitting kit (retailer-fit only) if vehicle is not equipped with the optional factory-fit vertical load restraining net.



VECTRA VXR

This is extra-sensory stimulation. Cars with soul and power to make you feel alive, electrified and inspired. A range of driver-focused, performance machines for the road, born on the track.



-(48)



VXR takes the experience, knowledge and passion gained from racing and crystallises it into a range of performance road cars.

For more information on the Vectra VXR please ask your Vauxhall retailer for a copy of the latest VXR range brochure.

"THE VXR REALLY DELIVERS. IT'S AN EXPLOITABLE, COMPOSED AND EXCITING CAR TO HANDLE."

EVO - APRIL 2006

> Hatchback and estate bodystyles > Lowered and uprated VKR sports suspension > Twin chrome trapezoidal exhaust talipipes > Recaro sports front seats > 18-inch alloy wheels > 19-inch alloy wheels with anthracite inner, optional at extra cost (right)









Vectra VXR.

Unique VXR body styling__powerful 280P5, 2.8 V6 24v turbo engine__0-60 in 6.1 seconds (hatchback)_dual-processor Continuous Damping Control. Few other mid-range five-seat hatchbacks, or estates for that matter, have such stunning performance credentials. But then Vectra VXR has never been about following convention. PLv simply, it's the bet Vectra yet! Vectra and Signum are available in a range of stylish exterior paint finishes and interior trims, all chosen to complement each other and reflect the individual status of each model. Speak to your Vauxhall retailer about the choices on offer.

Due to the limitations of the printing process the colours reproduced may vary slightly from the actual paint colour or trim material. As a result they should be used as a guide only Your Vauxhall retailer has a comprehensive display of all our paint samples and trim swatches.

-(50)





(51)-

Tharcoal Champion	♥ Charcoal Scala	♥ Charcoal Alpha/Morrocana	 Charcoal Duke
		C anar coarr apina, monocana	
The	17	1	
♥ Charcoal Draht/Leather	Tharcoal Leather	♥ Beige Leather	
H	T	A	

and the second s

Exterior colours			Model, trim name and trim colour											
			Vectra				Sig	num						
	Life Champion cloth	Exclusiv Scala cloth	Design Alpha cloth/ Morrocana	Elite Leather	SRi Duke cloth	Elegance Scala cloth	Exclusiv Scala cloth	Design Draht cloth/ Leather	Elite Leather					
Solid														
Glacier White [†]	Charcoal	Charcoal	Charcoal	Charcoal or Beige	Charcoal	Charcoal	Charcoal	Charcoal	Charcoal or Beige					
Flame Red	Charcoal	Charcoal	Charcoal	Charcoal or Beige	Charcoal	Charcoal	Charcoal	Charcoal	Charcoal or Beige					
Two-coat metallic*														
Star Silver	Charcoal	Charcoal	Charcoal	Charcoal or Beige	Charcoal	Charcoal	Charcoal	Charcoal	Charcoal or Beige					
Silver Lightning	Charcoal	Charcoal	Charcoal	Charcoal or Beige	Charcoal	Charcoal	Charcoal	Charcoal	Charcoal or Beige					
Metro Blue	Charcoal	Charcoal	Charcoal	Charcoal or Beige	Charcoal	Charcoal	Charcoal	Charcoal	Charcoal or Beige					
Two-coat pearlescent*														
Peacock [†]	Charcoal	Charcoal	Charcoal	Charcoal or Beige	Charcoal	Charcoal	Charcoal	Charcoal	Charcoal or Beige					
Black Sapphire	Charcoal	Charcoal	Charcoal	Charcoal or Beige	Charcoal	Charcoal	Charcoal	Charcoal	Charcoal or Beige					
Panacotta [†]	Charcoal	Charcoal	Charcoal	Charcoal or Beige	Charcoal	Charcoal	Charcoal	Charcoal	Charcoal or Beige					
Pomegranate Red [†]	Charcoal	Charcoal	Charcoal	Charcoal or Beige	Charcoal	Charcoal	Charcoal	Charcoal	Charcoal or Beige					
Ultra Blue	Charcoal	Charcoal	Charcoal	Charcoal or Beige	Charcoal	Charcoal	Charcoal	Charcoal	Charcoal or Beige					

* = Optional at extra cost (standard on Signum Exclusiv models). † = Not available on Exterior Pack models.

(53)-

Interior trims

ntents		Model availability													
		Vectra Signum													
pment			Life	Excl.	Design	Elite	SRi	SRi XP	Eleg.	Excl.	Design	Elite			
el availability	54	4-door saloon													
ty		5-door hatchback													
irity ior lighting	55	5-door estate													
a, instruments and controls		5-door executive hatch										•			
ior features	56	= This model is available with this body style.													
ing and ventilation															
ing and upholstery	57	Safety													
seating and FlexSpace®		Standard features • Driver's airbag • Fro	ont passe	nger's air	bag • Fro	nt seat si	de-impa	ct airbags	• Full-si	ze curtai	n airbags				
rior and convenience features	58	 Energy-absorbing steering column 										2			
hanical	59	frontal impact • Laminated windscreen • S									einforced				
rior lighting		passenger safety cell • Deformation zone	s front an	d rear •	Burst-pro	of door la	cks and	anti-jam d	oor desi	ŋn					
rior styling and protection	60	ISOFIX child seat system for outer rear s	eats (doe	s not incl	ude child	seat) – Se	cures IS	OFIX child s	afety sea	ts to the v	ehicle itsel	£			
els and tyres	61	virtually eliminating the dangers that can resu													
on packs	62	Anti-lock Braking System (ABS) Electr				(CDD) -	C	- Deales C		DC)		7/			
o, communication and navigation	64	Emergency Brake Assist (EBA) – Increase													
inical data		Lights (ABL) – If the driver brakes hard enou													
ol engines el engines	66	second, thus warning following vehicles that h	heavy brai	ing is in p	rogress		5								
ol engine performance, fuel omy and emissions	67	Active-safety front seat head restraints reel seatbelts (height-adjustable front and	d outer re	ar) • Pyr	otechnic fi	ront and o	outer rea	r body-loc	k seatbe	lt pretens	sioner sys	tem			
el engine performance, fuel omy and emissions	68	 Tightens the seatbelt during the early stage during a frontal impact Outer rear seatbel 	t force lin	niters (ex	cludes Veo										
hall Assistance and warranties, missions, suspension, brakes and steering	69	prevent occupants sliding underneath the lap	belt durin	g a collisi		tra				C :-	inum				
ra exterior dimensions	70	Additional realares	Life	Excl.	Design	Elite	SRi	SRi XP	Elea.		Desian	Elite			
um exterior dimensions	71	Trailer stability programme (estate)	0												
Ispace dimensions		Electronic Stability Programme (ESP-plus)													
Jage capacities		incorporating traction control – see D3 on	0	0	0	O ¹	01	01	0	0	01	01			
hts and towing data	72	page 74													
ures explained	74	Isolation facility for electrically operated rear windows			•	٠			•	•	•	•			
		Electronic park/brake pedal safety interlock								-					
		on models with automatic transmission	-		•	•	•	•	•	•	•	٠			

Con

Equip

Model

Safety

Secur Interio

Facia.

Interio Heatin

Seatin Rear s

Exteri

Mecha Exteri

Exteri

Wheel

Option

Audio.

Techn

Petrol

Diesel Petrol

econo

Diesel

econo

Vauxh

transr Vectra

Loads

Lugga Weigh

Featur

(54)

Security

Features

courtesv light

Two rear reading lights

Indirect night lighting

by front and rear door switches

Illuminated luggage area and glovebox

Facia, instruments and controls

Handbrake-on/low brake fluid level and low fuel level warning lights

Map reading lights integral with front

Standard features • Remote control ultrasonic security alarm system • Remote control central deadlocking (doors, boot lid/tailgate, fuel flap) • Visible Vehicle Identification Number (VIN) plate • Key left in junition audible warning • Freewheeling driver's door lock • Electronic engine deadlock immobiliser • Door-to-door illumination - Keeps the headlights and rear lights on for 30 seconds after the car doors are locked • Foldable key • Electronic theft protection for audio equipment • Driver's internal central locking switch

Additional feature			Vec		Signum					
	Life	Excl.	Design	Elite	SRi	SRi XP	Eleg.	Excl.	Design	Elite
Locking wheel bolts for alloy wheels (where fitted)	0		•	•	٠	•	•	٠	•	•
Interior lighting										

Vectra

.

.

.

Life Excl. Design Elite

.

. .

.

.

.

Standard features • Cruise control • Rev counter • Digital clock with automatic RDS time adjustment • Multi-function display

showing time, date, audio information and outside air temperature (with ice warning function) • Steering column adjustable

for reach and rake • Electronic odometer and trip odometer • Instrument panel light dimmer • Coolant temperature gauge

.

. . .





Six airbaas.

Additional features			Vectra				Signum				
	Life	Excl.	Design	Elite	SRi	SRi XP	Eleg.	Excl.	Design	Elite	Standard equipment.
Driver information centre incorporating check control warning display and multi-function trip computer ²			•	•	٠	•	٠	٠	•	•	 ○ = Optional at extra cost □ = Only available as part of an option pack. See page 62 for details. ExcL. = Exclusiv.
Three-spoke steering wheel	٠	٠									Eleg. = Elegance. SRi XP = SRi Nav with Exterior Pack.
Three-spoke leather-covered steering wheel			•	٠			٠	٠		٠	
Three-spoke leather-covered sports steering wheel					٠			•			 1 = ESP-plus is standard on V6 models and available as an extra-cost option on all other models. 2 = Check control warning display features engine oil level.
VXR-style three-spoke leather-covered sports steering wheel						•					engine coolant level, automatic transmission control (where fitted), front brake pad wear, windscreen washer fluid level, bulb test for head/tail and brake lights, and
Sports instrument graphics					٠	٠			•		brake lights fuse. Trip computer features instantaneous
											and average fuel consumption, fuel consumed, average

Sianum

. .

. .

.

SRi SRi XP Eleg. Excl. Design Elite

speed, distance travelled and range based on fuel

(55) brake lights, and ures instantaneous

Equipment



Electro-chromatic anti-dazzle rear-vie

Equipment

-(56)

Interior features

Standard features • Front and rear tilting assist handles with damped retraction and coat hooks • Chrome internal door handles • Colour-keyed fleece velour carpet • Lidded glovebox • Front door pockets • Hinged luggage compartment cover (hatchback) • Retractable luggage compartment cover (estate/Signum) • Fully carpeted luggage area • Carpeted rear seat back • Drinks holders in centre console

Additional features			Vec	tra			Signum			
	Life	Excl.	Design	Elite	SRi	SRi XP	Eleg.	Excl.	Design	Elite
Twin sunvisors incorporating front passenger's vanity mirror with cover	٠									
Twin sunvisors incorporating illuminated driver's and front passenger's vanity mirrors with covers		•	•	•	•	•	•	•	•	•
Charcoal metallic-effect inserts on facia and doors	٠									
Charcoal metallic/aluminium-effect inserts on facia and doors		٠			٠	•	٠	٠	•	
Charcoal metallic/fineline dark inserts on facia and doors (with Charcoal interior trim)			٠	٠					•	
Wood-effect inserts on facia and doors (with Beige interior trim)				•					•	
Leather-covered gear knob (manual gearboxes only)			•	٠	٠			٠	•	٠
VXR-style leather-covered gear knob (manual gearboxes only) (exc. 1.8i 16v)						•				
Electro-chromatic anti-dazzle rear-view mirror			•	٠				٠	•	
Storage pocket between sunvisors ³		٠	٠	٠	٠					

Heating and ventilation



b	Standard features • Air blend heater with • Air recirculation system with activation li				ow demi	st vents a	ind adjust	able face	-level air	vents	
	Additional features			Vec		Sig	num				
5		Life	Excl.	Design	Elite	SRi	SRi XP	Eleg.	Excl.	Design	Elite
	Air conditioning	٠	٠			٠	•	٠	٠	٠	
	Automatic air conditioning			•							
ļ	Electronic Climate Control (ECC) incorporating air conditioning with variable side-to-side temperature settings and dual zone sun sensor				•						•
	Rear passenger compartment heating ducts			•	•						•

Vertical load-restraining net.

Cruise control.

Seating and upholstery (see pages 52-53 for details)

Standard features • Driver's seat with reach, rake, height, tilt and lumbar adjustment • Front passenger's seat with reach and rake adjustment • Rear seat fold-down centre armrest and load-through facility • Adjustable front centre armrest with storage facility • Storage pockets on front seat backs

Additional features	Vectra							Signum			
	Life	Excl.	Design	Elite	SRi	SRi XP	Eleg.	Excl.	Design	Elite	
Champion cloth seat trim	٠										
Scala cloth seat trim		٠					٠	٠			
Duke cloth seat trim					٠	•					
Alpha cloth/Morrocana seat trim			•								
Draht cloth/leather seat trim									•		
Leather seat trim ⁴				•						٠	
Electrically heated front seats with variable temperature settings				•						٠	
Sports front seats					٠	•			٠		
Front passenger's seat with height, tilt and lumbar adjustment			•	٠					•	٠	



Features	Vectra					Signum					
	Life	Excl.	Design	Elite	SRi	SRi XP	Eleg.	Excl.	Design	Elite	ATT ATT
12-volt auxiliary power socket behind front seats	٠	٠	٠	•	٠	٠	٠	٠	٠	٠	NO ANT NY
Boot/luggage area sill protection	٠	٠	•	٠	٠	٠	٠	٠	•	٠	
Load restraint lashing eyes	٠	٠	٠	٠	٠	٠	٠	٠	•	٠	Electronic Climate Control (ECC).
Fold-out rear seat centre armrest	٠	٠	•	٠	٠	•	٠	٠	•	٠	Electronic carrie control (Ecc).
Rear seat drinks holders		٠	•	•	٠	•	٠	٠	•	٠	
12-volt auxiliary power socket in luggage compartment (estate)		•	٠	•	•	•					
Individual outer rear seats with fore and aft and recline adjustment – see D4 on page 74							٠	٠	•	٠	
Centre rear seat concealing storage console							٠	٠	•	٠	
60/40 split-folding rear seat back	٠	٠	•	٠	٠	•					= Standard equipment.
40/20/40 split-folding rear seat back							٠	٠	•	٠	O = Optional at extra cost.
Rear seats with individual fold-flat facility – see D4 on page 74							•	٠	•	•	Excl. = Exclusiv. Eleg. = Elegance. SRiXP = SRi Nav with Exterior Pack.
Vertical load-restraining net (estate) ⁵	0	0	0	0	0	0					
											3 = Sunroof deletes storage pocket between a storage pocket between


(57)-



Foldable door mirrors

Equipment

-(58)



washer nozzles • Twin gas-assisted tailgate struts (hatchback/estate/Signum) • Foldable door mirrors Additional features Sianum Vectra Life Excl. Design Elite SRi SRi XP Eleg. Excl. Design Elite Rain-sensitive windscreen wipers with sensitivity adjustment and flick-wipe Electro-chromatic anti-dazzle driver's door mirror Two-tone horn Electrically operated rear windows with safety . . • . • • autoreverse and child isolation facility with multi-nosition pre-set facility and interior blind³ Front and rear parking distance sensors Two-coat metallic or pearlescent paint . Black roof rails (estate) Silver-effect roof rails (estate/Signum) 0 0 0 Dark-tinted Solar Protect[®] glass (excludes windscreen and front door windows) (estate/Signum) Retractable tow bar (estate) 6

. .

Standard features • Electrically operated front windows with safety autoreverse and ope-touch facility • Twin electrically

adjustable/heated door mirrors (wide-angle on driver's side) with automatic timed cut-off • Green-tinted class • Heated rear

window with automatic timed cut-off • Intermittent rear window wash/wipe (hatchback/estate/Signum) • Twin-iet windscreen

Exterior and convenience features

Electrically operated slide/tilt alass sunroof.



Rain-se	ensitive	winds	creen w	ibers.

Mechanical

Standard features • Electro-hydraulic power-assisted steering • Lightweight MacPherson strut front suspension and multi-link rear suspension with gas-pressure dampers • Catalytic converter

Additional features		Vectra					Signum					
	Life	Excl.	Design	Elite	SRi	SRi XP	Eleg.	Excl.	Design	Elite		
Five-speed manual gearbox (1.8i 1 6v VVT only)	•	٠	•		٠	•	٠	٠				
Six-speed manual gearbox (exc. 1.8i 16v VVT)	•	٠	٠		٠	٠	٠	٠	٠	٠		
Five-speed automatic transmission with Active Select function (2.2i 1 6v Direct models)			0	0	0	0	0	0	0	0		
Six-speed automatic transmission with Active Select function (2.8i V6 24v Turbo/1.9CDTi 16v (150PS)/ 3.0CDTi V6 24v models)	0	0	0	0	0	0	0	0	0	0		
Lowered and uprated sports suspension					٠	٠		٠	٠			
Interactive Driving System-plus (IDS-plus) with Continuous Damping Control (CDC) and Sport switch ^{7,8} – see DS on page 75		0	0	0	0	0	0	0	0	0		
Automatic self-levelling rear suspension 7												

Exterior lighting

Standard features • Lights-on audible warning • LED centre brake light • Twin reversing lights, rear fog light, hazard warning lights, side repeat indicators • Dual Ellipsoidal (DE) headlights • Electric headlight beam levelling

Additional features		Vectra							num	1	
	Life	Excl.	Design	Elite	SRi	SRi XP	Eleg.	Excl.	Design	Elite	Adaptive Forward Lighting (A
Adaptive Forward Lighting (AFL) incorporating bi-xenon headlights with dynamic beam levelling and high-pressure headlight washers – see 06 and 07 on page 75		o	0	0	0	0	0	o	0	0	 = Standard equipment. = Optional at extra cost. = Only available as part of an optic See page 62 for details.
Ellipsoidal halogen front fog lights			•	•	٠	•		٠	•	٠	Excl. = Exclusiv. Eleg. = Elegance.
Automatic Lighting Control (ALC)			٠	٠					٠	٠	SRi XP = SRi Nav with Exterior Pac

AFL).

123

tion pack.

3 = Sunroof deletes storage pocket between sunvisors.

- 6 = Please note, a separate electrical adaptor (13 pin to 7 pin) is required - available as an accessory at extra cost. This adaptor does not allow for supplementary trailer power requirements.
- 7 = Automatic self-levelling rear suspension is not available in conjunction with 18/19-inch alloy wheels IDS-plus or sports suspension.
- 8 = Available on 2.0i 16v Turbo, 2.2i 16v Direct and 1.9CDTi 16v (150PS) models fitted with either optional ESP-plus or Towing Pack and V6 models.

Equipment



Exterior styling and protection

(excludes estate)

W1 17-inch seven-snoke allov wheel



	Additional features			Vec	tra				· · · · · · · · · · · · · · · · · · ·					
X.		Life	Excl.	Design	Elite	SRi	SRi XP	Eleg.	Excl.	Design	Elite			
	Chrome-effect lower grille surround							٠	٠	٠	٠			
	Chrome-effect front fog light surrounds								٠	٠	٠			
	Chrome-effect window trim		٠	٠	•	٠	٠	•	٠	•	٠			
	Body-colour door handles		٠	٠		٠	•	•	٠	•				
	Chrome-effect door handles				•						٠			
	Body-colour rear lip spoiler (hatchback only)					•	•							
_	Body-colour sports front air dam		٠	٠	٠	٠		٠	٠	•	٠			
	VXR-style sports front air dam in body colour						•							
	Body-colour front lower spoiler													
	Body-colour sports side sills and rear lower skirt						•							
١	Dark-style headlights, tail lights and LED centre brake light with grey indicators and side repeaters					•	•			•				
	White indicators and side repeaters	•9	٠	٠		٠	٠	٠		٠				
l	Visible stainless steel exhaust tailpipe (hatchback/Signum)					•	•			•				
	Visible dual branch stainless steel exhaust tailpipes (hatchback/Signum) (2.0: 16v Turbo/2.8i V6 24v Turbo/ 3.0CDTi V6 24v)					● ¹⁰	● ¹⁰	•		● ¹⁰	•			

Standard features • Chrome-effect upper grille surround • Body-colour front and rear humpers • Body-colour door mirrors

Body-colour side-protection mouldings
 Tailgate/boot lid push-lock
 Body-colour sill mouldings and rear lower skirt

Features Vectra Signum Life Excl. Design Elite SRi SRi XP Eleg. Excl. Design Elite . and 205/55 R 16 ultra-low profile tyres 16-inch Structure wheels with 215/55 R 16 . ultra-low profile types 16-inch seven-spoke allov wheels with locking bolts and 215/55 R 16 . ultra-low profile tyres 17-inch seven-spoke allov wheels with o11 o locking bolts and 215/50 R 17 . W4 18-inch multi-spoke alloy wheel. ultra-low profile tyres 17-ic twin-spoke alloy wheels with nd 215/50 R 17 bolts and lock . ____ ttra-low profile tyres W2 215 17-inch 10-spoke alloy wheels with locking . . holts and 215/50 R 17 ultra-low profile tyres 18-inch 11-spoke allov wheels with 012 locking bolts and 225/45 R 18 ultra-low 012 profile tyres 7 W3 18-inch multi-snoke allov wheels with 011.12 locking bolts and 225/45 R 18 012 . ultra-low profile tyres 7 W4 19-inch five-spoke allow wheels with locking bolts and 235/35 R 19 011 0 ultra-low profile tyres 7.13 W5 W5 19-inch five-spoke allov wheel. Space-saver steel spare wheel/tyre = Standard equipment. Tyre valve cap tool located behind fuel flap • •

Wheels and tyres





- O = Ontional at extra cost
- = Only available as part of an option pack
- See page 62 for details.
- Excl. = Exclusiv.
- Eleg. = Elegance.
- SRiXP = SRi Nay with Exterior Pack
- 7 = Automatic self-levelling rear suspension is not available in conjunction with 18/19-inch alloy wheels. IDS-plus or sports suspension.
- 9 = Fitted to estate models only. Hatch and saloon models are fitted with orange indicators and side repeaters. 10 = Also fitted to 2.2i 16v Direct models.
- 11 = Also available as part of an option pack. See page 62. 12 = Includes sports suspension 13 = Not available on 3.0CDTi V6 24v models. The optional
- 19-inch alloy wheels will affect the fuel consumption
- and CO₂ emissions (see pages 67/68). This may have an effect on the VED band and/or benefit in kind taxation. (See Vauxhall Car and Accessory Price Guide for details).

W2 17-inch seven twin-spoke allov wheel



W3 18-inch 11-spoke alloy wheel.



Equipment

-(60)

Standard equipment. Optional at extra cost.	Option packs ¹⁶										
Excl. = Exclusiv.		Vectra									
SRiXP = SRi Nav with Exterior Pack.		Life	Excl.	Design	Elite	SRi	SRi XP				
 3 = Sunroof deletes storage pocket between survisors. 6 = Please note: a separate electrical adaptor (13-pin to 7-pin) is required – available as an accessory at extra cost. This adaptor does not allow for supplementary trailer power requirements. 	Plus Pack (Exclusiv) • 17-Inch alloy wheels (steel space-saver spare) with 215/50 R 17 tyres • Locking wheel bolts • CDC 40 stereo radio with Digital Audio Broadcast (DAB)/integrat six-disc CD autochanger with MP3 format/graphic display • Front fog lights		0								
 Automatic self-levelling rear suspension is not available in conjunction with 18/19-inch alloy wheels, IDS-plus or sports suspension. Includes soorts suspension. 	Plus Pack (Eite) • 18-inch alloy wheels (steel space-saver spare) with 225/45 R 18 tyres • Electrically operated slide/tilt glass sunroof with multi-position pre-select facility ³				012						
13 = Not available on 3.0CDTi V6 24v models. The optional 19-inch alloy wheels will affect the fuel consumption and CO ₂ emissions (see pages 67/68). This may have an effect on the VED band and/or benefit in kind taxaton.	Plus Pack (SR)13 • 19-inch alloy wheels (steel space saver spare) with 235/35 R 19 tyres • CDC 40 stereo radio with Digital Audio Broadcast (DAB)/integral six-disc CD autochanger with MP3 format/graphic display					014					
(See Vauxhail Car and Accessory Price Guide for details). 14 = Not available on SRI Nav. 15 = SSP-plus is standard on 2.8iV6 24v Turbo/ 3.0CDTiV6 24v models. 16 = Please note: extra-cost option packs are only available	VXR Styting Pack One (hatch/state) • Body-colour front spoiler, side sills, rear spoiler (standard on SRi hatch) and rear lower skirt • Visible stainless steel exhaust tailpipe (hatch)		0	0	0	0					
16 = mease note: extra-cost option packs are only available on Vectra models.	Towing Pack (estate) • Electronic Stability Programme-plus (ESP-plus) • Trailer stability programme • Automatic self-levelling rear suspension • Retractable tow bar ⁶	0	0	0	0 ¹⁵	0 ¹⁵	0 ¹⁵				
	FlexOrganiser® Pack (estate) • 3D storage net • Side net pocket • Four side rail hooks	0	0	0	0	0	0				

Plus Pack (SRi)

 19-inch alloy wheels with 235/35 R 19 tyres CDC 40 stereo radio with DAB/integral six-disc CD autochanger with MP3 format/ graphic display

VXR Styling Pack One (hatch/estate)

 Front lower spoiler Rear spoiler Side sills

Rear lower skirt

Visible stainless steel exhaust tailpipe (hatch)

Towing Pack (estate) Electronic Stability Programme-plus incorporating traction control

 Trailer stability programme Automatic self-levelling rear suspension Retractable tow bar

FlexOrganiser[®] Pack (estate) 3D storage net Side net pocket Four side rail hooks







Equipment

24.5° 16:12

Plus Pack (Exclusiv)

Equipment

-(62)

- 17-inch alloy wheels with 215/50 R 17 tyres
- CDC 40 stereo radio with DAB/integral six-disc CD autochanger with MP3 format/ graphic display
- Front fog lights
- Locking wheel bolts

Plus Pack (Elite)

 18-inch alloy wheels with 225/45 R 18 tyres Electrically operated slide/tilt glass sunroof





🞵 DAB

BBC National DAB

①BBC Radio 1



Equipment

-(64)

Available as additional models to the range Vectra Life Nav Exclusiv Nav Design Nav and SRi Nav feature the CD 70 stereo radio/CD player/satellite pavigation system as standard Life and Exclusiv Nav models are fitted with a graphic display while Design and SRi Nay feature a colour monitor

Colour Sat Nav

Standard on all Signum models

Vectra Nav models

and Vectra Design Nav/Elite/SRi Nav



Audio, communication and navigatio	udio, c	ommunio	ation ar	nd navi	gatior
------------------------------------	---------	---------	----------	---------	--------

Features			Ve	Signum						
	Life	Excl.	Design	Elite	SRi	SRi XP	Eleg.	Excl.	Design	Elite
CD 30 stereo radio/CD player • AM/FM stereo radio with 24 station presets • RDS with Traffic Programme CD player • Remote display • 17 watts per channel output • 6 speakers (7 on SRi models)	•	•			•					
CDC 40 DAB stere or adio(CD autochanger with MP3 format (deletes auxiliary-in socket where fitted) <	0	011	•	N/C ¹⁷	0 ^{11, 14}		N/C ¹⁷	N/C ¹⁷	N/C ¹⁷	N/C ¹
CD 70 stereo radio/CD player with MP3 formal/satellite navigation = AM/FM stere radio with 40 station presets = RDS with Traffic Programme = CD player with MP3 format = Auxiliary-in socket = Satellite navigation system = Remote colour monitor = 20 watts per channel output = 7 speakers			● ¹⁸	•	●18	•	٠	•	•	•
CD 70 stereo radio/CD player with MP3 formal/satellite navigation = AM/FM stereo radio with 40 station presets = RDS with Traffic Programme = CD player with MP3 format = Auxiliary-in socket = Satellite navigation system = Remote graphic display = 20 watts per channel output = 7 speakers	●18	●18								
Colour monitor for CD 70	O19	019	•18	٠	 18 	٠	٠	٠	٠	•
Steering wheel mounted audio controls	•	٠	٠	٠	٠	٠	٠	٠	٠	٠
Roof-mounted flexible aerial	٠	٠	٠	٠	٠	٠	٠	٠	٠	٠
Mobile phone system with Bluetooth® (does not include phone or cradle) ²⁰	0	0	0	0	0	0	0	0	0	0

Satellite navigation

The CD 70 satellite navigation system uses the international network of GPS (Global Positioning System) satellites linked to a comprehensive CD-ROM mapping system. to determine your precise location and quide you to your chosen destination virtually. anywhere in mainland Britain.

Vauxhall's CD-ROM-driven satellite navination systems have been widely. acclaimed for their ease of use and high level of information. The colour monitor has a solit-screen facility to display half the screen as a map and half as easy-to-follow directional arrows. The audible direction guidance prompt gives details of road numbers and motorway junction numbers. while you can also plan your route to avoid toll roads, if required.

The CD 70 also features Traffic Message Channel (TMC) a specific application of RDS used for broadcasting real-time traffic information. delivered to the driver either visually or verbally. TMC can also offer dynamic route guidance – alerting the driver to a problem on the planned route and calculating an alternative route to avoid the incident.

Standard features

Automatic re-routing on request • CD-ROMs available for all major European countries • Exact location of vehicle using the GPS (Global Positioning four different route types • Store up to 100 nersonal destinations • Last 10 destinations stored automatically

Digital Audio Broadcast (DAB) facility

Now widely available in the UK. digital audio broadcasts offer the user a variety of advantages over traditional FM starting with the digital guality sound which is immune to any hiss or crackle

You'll often find a broader range of stations on offer too, many of which are not available on FM, and listening to them couldn't be easier - you simply select the station by name from the displayed list, thus removing easily navigated by either the steering wheel the need to retune or look for stations when travelling around. Some stations will even display the artists' names and song titles on the car's graphic display, while they're plaved.

To further help you appreciate the digital sound our CDC 40 DAB-compatible audio unit offers 35 watts per channel and plays through our highest guality seven-speaker system

Auxiliary-in socket

The auxiliary-in socket allows you to connect file which, due to its small size, takes up less vour portable MP3 music player directly into the car's audio system. All you need is your music player and a suitable connecting lead and you can listen to all your favourite tunes through your car's speaker system.

When using an MP3 player in the car the majority of the controls, such as track selection, remain solely on the player, while only the volume is controlled via the car's regular audio controls

Mobile phone system with Bluetooth®

Vauxhall's factory-fit dual-band mobile nhone system has been considerably enhanced. Now fully integrated into the audio and communication system, it also features 1 voice control and will connect wirelessly to nhones with Bluetooth® technology

All the required information is displayed on the graphic information display when a mobile phone is in use, while the menus are audio controls or the multi-function button on the radio. Certain functions can also be controlled by voice activation

Mounted on the centre console, the phone system base unit can be fitted with a cradle (available as an accessory) for many different mobile phones. A list of compatible cradles is featured in the Car and Accessory Price Guide

MP3 CD player

An MP3 is a compressed sound or music space on a compact disc, which means that more tracks can be recorded onto a CD.

It's possible to fit almost 10 hours of music onto one CD. and, in a way, turns a single-disc CD/MP3 player into a multi-disc autochanger.

= Standard equipment. Q = Ontional at extra cost N/C = No-cost option. Excl. = Exclusiv. Eleq. = Elegance.

11 = Also available as part of an extra-cost option pack. See page 62 for details. 14 = Not available on SRi Nav 17 = Fitted in lieu of CD 70 audio system. Deletes the satellite navigation function 18 = Standard on Nav models. 19 = Available on Nav models only 20 = Deletes drinks holders in centre console

CD 70 satellite naviaation solit-screen facility

•(((



Mobile phone system with Bluetooth®.

SRi XP = SRi Nay with Exterior Pack

(65)

Equipment

CD 70 satellite navigation with colour monitor.

Petrol engines

Technical data

-66

		1.8i 16v VVT ECOTEC-4		i 16v Direct C-4 aluminium	2.0i 16v Tur ECOTEC-4 alur		2.8i V6 24v Turbo ECOTEC-4 Turbo						
350Nm	Capacity	1796cc		2198cc	1998cc		2792cc						
2.8i V6 24v Turbo - maximum torque	Maximum power	140PS (103kW) @ 6300rpm		PS (114kW) 5600rpm	175PS (129 @ 5500rpr		250PS (184kW) @ 5500rpm						
it only 1800rpm	Maximum torque	175Nm (129 lb.ft.) @ 3800rpm		Nm (162 lb.ft.) 9 3800rpm	265Nm (195 @ 2500rpr		350Nm (258 lb.ft.) @ 1800rpm						
	Layout	4 cylinders 4 valves per cylinder Double overhead camshafts	4 cylinders 4 valves per cylinder Double overhead camshafts		4 cylinder: 4 valves per cy Double overh camshafts	linder Iead	6 cylinders 4 valves per cylinder Double overhead camshafts						
	Fuel/induction system	Naturally aspirated Variable Valve Timing (VVT) Multi-point sequential fuel injection		rally aspirated t fuel injection	Water-cooled turb with intercoo Multi-point sequ fuel injectio	oler Jential	Water-cooled twin-scroll turbocharger with intercooler Multi-point sequential fuel injection						
	Service interval 20,000 miles or 1 year (whichever occurs sooner)												
84PS		r car taxation – 2007/08 tax y	/ear										
	Hatchback/Saloon/Esta												
1.0CDTi V6 24v – Iow more powerful	Manual*	21/21/23/23		3/23/24/25	28/-/29/2		-/-/35						
nd more efficient	Automatic*	-/-/-	25	6/25/26/26	-/-/-/-		35/-/35/35						
	Diesel engines												
		1.9CDTi (120PS) ECOTEC-4 turbo diesel		ECOT	6v (150PS) TEC-4 diesel		3.0CDTi V6 24v ECOTEC-V6 turbo diesel						
	Capacity	1910cc			l Occ		2958cc						
	Maximum power	120PS (88kW) @ 3500r	pm		V) @ 4000rpm	184	PS (135kW) @ 4000rpm						
	Maximum torque	280Nm (206 lb.ft.) @ 2000-2750rpm			(235 lb.ft.) 2750rpm		400Nm (295 lb.ft.) @ 1900-2700rpm						
	Layout	4 cylinders 2 valves per cylinder Single overhead camsh	aft	4 valves p	nders er cylinder ead camshafts		6 cylinders 4 valves per cylinder ble overhead camshafts						
	Fuel/induction system	Variable	geometry	turbocharger with	intercooler. Commo	in rail fuel i	injection						
	Service interval)0 miles or 1 year (v	whichever occurs so	ioner)							
		r car taxation – 2007/08 tax y	/ear										
	Hatchback/Saloon/Esta												
	Manual*	20/20/21/21		20/20	/21/21		27/-/27/27						
	Automatic*	-/-/-/-		27/26	/27/27		28/-/28/28						

Petrol engine performance, fuel economy and emissions

				Fuel econo			
				Urban		Combined	CO ₂ emissions
(mph)	o oompii	(4th gear)	(inches)	driving	driving	figure	g/km
121	10.2	0.4	16/17/18	28.0 (10.1)	51.4 (5.5)	39.2 (7.2)	173
131	10.2	0.0	19	27.7 (10.2)	50.4 (5.6)	38.7 (7.3)	175
124	10.7	0.2					180
							182
125	10.8	9.6					180
135	8.6	75	16/17/18			37.7 (7.5)	180
130	0.0	7.0				37.2 (7.6)	182
130	8.9	72	16/17/18	26.6 (10.6)	45.6 (6.2)	36.2 (7.8)	187
130	0.7	1.2	19	26.4 (10.7)	44.8 (6.3)	35.8 (7.9)	190
120	0.1	75	17/18	25.9 (10.9)	43.5 (6.5)	34.9 (8.1)	194
130	9.1	7.5	19	25.7 (11.0)	42.8 (6.6)	34.4 (8.2)	197
1/0			17/18	22.6 (12.5)	44.8 (6.3)	32.8 (8.6)	206
143	8.1	5.5	19	22.4 (12.6)	44.1 (6.4)	32.5 (8.7)	209
130	8.4	5.0	17/18	22.2 (12.7)	43.5 (6.5)	32.1 (8.8)	211
139		5.9	19	22.1 (12.8)	42.8 (6.6)	31.7 (8.9)	214
127	0.7	5.0	17/18	22.1 (12.8)	42.8 (6.6)	31.7 (8.9)	214
137	0.4	5.9	19	21.9 (12.9)	42.2 (6.7)	31.4 (9.0)	216
455	4.7	10	17/18	18.0 (15.7)	37.2 (7.6)	26.6 (10.6)	254
155	6./	4.9	19	17.9 (15.8)	36.7 (7.7)	26.4 (10.7)	257
120	0.5		16/17/18	25.0 (11.3)	46.3 (6.1)	35.3 (8.0)	192
130	9.5		19	24.8 (11.4)	45.6 (6.2)	34.9 (8.1)	194
120	0.0		16/17/18	24.6 (11.5)	44.8 (6.3)	34.4 (8.2)	197
129	9.9	-	19	24.4 (11.6)	44.1 (6.4)	34.0 (8.3)	199
120	10.0		17/18	24.4 (11.6)	44.1 (6.4)	34.0 (8.3)	199
128	10.0	-	19	24.1 (11.7)	43.5 (6.5)	33.6 (8.4)	202
155	6.8	-	17/18	16.5 (17.1)	38.7 (7.3)	25.9 (10.9)	262
155	7.0	-	17/18	16.2 (17.4)	37.2 (7.6)	25.2 (11.2)	269
153	7.1	-	17/18	16.2 (17.4)	37.2 (7.6)	25.2 (11.2)	269
	Masspeed (mph) 131 126 137 138 139 130 133 130 133 139 130 130 131 130 131 130 131 132 133 133 130 131 132 133 133 134 135 135 132	Magnegic Ascelleral biolitication 101 102 102 103 125 103 125 103 130 8.9 130 8.9 130 8.1 131 8.1 132 8.4 133 8.4 134 8.1 135 8.4 136 8.4 137 8.4 138 9.5 139 9.5 130 9.5 131 9.5 132 9.5 133 9.5 134 9.5 135 9.7	speed 0-60mph 30-50mph 100 (4th gear) 131 102 86 126 10.7 92 125 10.8 96 125 10.8 96 135 8.6 7.5 130 9.1 7.5 133 8.1 5.5 139 8.4 5.9 137 8.4 5.9 138 6.7 4.9 139 8.4 5.9 137 8.4 5.9 138 9.5 - 139 9.5 - 130 9.5 - 130 9.5 - 130 9.5 - 130 9.5 - 130 9.5 - 130 9.5 - 130 9.5 - 130 9.5 - 128 10.0 - <t< td=""><td>Masses (mpm) Accelerity (second biology) Messel (second biology) Messel (second biology) 1 0-60m 30-50m 16/17/18 10 8-6 16/17/18 102 10.7 16/17/18 102 10.8 9.6 16/17/18 125 10.8 9.6 17/18 135 8.6 2.7 16/17/18 135 8.9 2.7 16/17/18 130 8.9 2.7 16/17/18 130 8.9 2.6 17/18 131 8.1 5.7 17/18 131 8.4 5.9 17/18 131 8.4 5.9 17/18 131 8.4 19.9 19.9 131 8.4 19.9 19.9 131 9.5 17.1 19.9 131 9.5 19.1 19.1 132 9.9 16/17.18 19.1 132 9.9 16/17.18 19.1<!--</td--><td>Magnetic Acceleration (sec) (sec) Wine (sec) <thwine (sec) <thwine (sec) <</thwine </thwine </td><td>Maximum Acceleration (sol) (sol</td><td>Maximum (mph) Acceleration (sec) 0-60mp k0 sec) (where) Where with size (where) Uh with with with dwind with with with with with with with with</td></td></t<>	Masses (mpm) Accelerity (second biology) Messel (second biology) Messel (second biology) 1 0-60m 30-50m 16/17/18 10 8-6 16/17/18 102 10.7 16/17/18 102 10.8 9.6 16/17/18 125 10.8 9.6 17/18 135 8.6 2.7 16/17/18 135 8.9 2.7 16/17/18 130 8.9 2.7 16/17/18 130 8.9 2.6 17/18 131 8.1 5.7 17/18 131 8.4 5.9 17/18 131 8.4 5.9 17/18 131 8.4 19.9 19.9 131 8.4 19.9 19.9 131 9.5 17.1 19.9 131 9.5 19.1 19.1 132 9.9 16/17.18 19.1 132 9.9 16/17.18 19.1 </td <td>Magnetic Acceleration (sec) (sec) Wine (sec) <thwine (sec) <thwine (sec) <</thwine </thwine </td> <td>Maximum Acceleration (sol) (sol</td> <td>Maximum (mph) Acceleration (sec) 0-60mp k0 sec) (where) Where with size (where) Uh with with with dwind with with with with with with with with</td>	Magnetic Acceleration (sec) (sec) Wine (sec) Wine (sec) <thwine (sec) <thwine (sec) <</thwine </thwine 	Maximum Acceleration (sol) (sol	Maximum (mph) Acceleration (sec) 0-60mp k0 sec) (where) Where with size (where) Uh with with with dwind with with with with with with with with



67____

- - This engine/body style/transmission combination is not available.
* - For details of benefit in kind percentage rates relating to models fitted with optional 19-inch alloy wheels please refer to the Vauxhall Car and Accessory Price Guide.



5.3secs

Vectra 3.00

V6 24v hato

30-50mph

areat torg

flexibility

Diesel engine performance, fuel economy and emissions

g CDTi		Performance Maximum speed (mph)		rer's figures) tion (sec) 30-50mph (4th gear)	Wheel size (inches)	Fuel econo Urban driving	omy mpg (litn Extra- urban driving	es/100km) Combined figure	CO ₂ emissions q/km
e both	Manual gearbox								
ind il	1.9CDTi (120PS) Vectra hatch/saloon	124	10.5	7.5	16/17/18 19	38.2 (7.4) 37.7 (7.5)	60.1 (4.7) 58.9 (4.8)	49.6 (5.7) 48.7 (5.8)	154
	1.9CDTi (120PS) Vectra estate	121	11.2	8.0	16/17/18	37.7 (7.5)	58.9 (4.8) 57.6 (4.9)	48.7 (5.8)	157
	1.9CDTi (120PS) Signum	120	11.2	8.1	17/18	37.2 (7.6) 36.7 (7.7)	57.6 (4.9)	47.9 (5.9)	159
	1.9CDTi 16v (150PS) Vectra	135	8.9	6.2	16/17/18	38.2 (7.4)	56.5 (5.0) 60.1 (4.7)	47.1 (6.0) 49.6 (5.7)	154
	hatch/saloon 1.9CDTi 16v (150PS)				19	37.7 (7.5) 37.7 (7.5)	58.9 (4.8) 58.9 (4.8)	48.7 (5.8) 48.7 (5.8)	157
	Vectra estate	130	9.5	6.5	19	37.2 (7.6)	57.6 (4.9)	47.9 (5.9)	159
CDTi	1.9CDTi 16v (150PS) Signum	129	9.5	6.7	17/18 19	37.2 (7.6) 36.7 (7.7)	57.6 (4.9) 56.5 (5.0)	47.9 (5.9) 47.1 (6.0)	159 162
tch h.	3.0CDTi V6 24v Vectra hatch	143	8.2	5.3	17/18	28.8 (9.8)	54.3 (5.2)	40.9 (6.9)	186
ue and	3.0CDTi V6 24v Vectra estate	140	8.6	5.6	17/18	28.8 (9.8)	54.3 (5.2)	40.9 (6.9)	186
	3.0CDTi V6 24v Signum	139	8.7	5.7	17/18	28.5 (9.9)	53.3 (5.3)	40.4 (7.0)	189
	Automatic transmission								
	1.9CDTi 16v (150PS) Vectra hatch	130	9.4		16/17/18 19	29.7 (9.5) 29.4 (9.6)	52.3 (5.4) 51.4 (5.5)	40.9 (6.9) 40.4 (7.0)	186 189
	1.9CDTi 16v (150PS) Vectra saloon	130	9.4		16/17/18 19	30.1 (9.4) 29.7 (9.5)	53.3 (5.3) 52.3 (5.4)	41.5 (6.8) 40.9 (6.9)	184 186
	1.9CDTi 16v (150PS)	129	9.7		16/17/18	29.4 (9.6)	51.4 (5.5)	40.4 (7.0)	189
	Vectra estate 1.9CDTi 16v (150PS)				19 17/18	29.1 (9.7) 29.4 (9.6)	50.4 (5.6) 51.4 (5.5)	39.8 (7.1) 40.4 (7.0)	192 189
	Signum	127	9.7		19	29.1 (9.7)	50.4 (5.6)	39.8 (7.1)	192
	3.0CDTi V6 24v Vectra hatch	140	8.6	-	17/18	27.7 (10.2)	53.3 (5.3)	39.8 (7.1)	192
	3.0CDTi V6 24v Vectra estate	137	8.9	-	17/18	27.4 (10.3)	52.3 (5.4)	39.2 (7.2)	194
	3.0CDTi V6 24v Signum	136	8.9	-	17/18	27.4 (10.3)	52.3 (5.4)	39.2 (7.2)	194

The fuel consumption figures shown comply with EC directive 1999/100 to provide a realistic indication of fuel consumption by taking into account everyday driving conditions, such as cold starts. acceleration and braking. These figures take account of the vehicles kerbweight, ascertained in accordance with the above regulation. Important: the results given relate to the particular car tested. Driving style, road and traffic conditions, vehicle mileage and standard of maintenance may also affect fuel consumption; therefore the results do not express or imply any guarantee of fuel consumption attainable.

Vauxhall Assistance and warranties*

 A one-vear unlimited mileage manufacturer's warranty Second and third year no-fee customer option warranty up to 60.000 miles (from first registration)

 Vauxhall Assistance for 12 months from first registration Six years' body nanel anti-nerforation.

warranty * = Warranty is only available on vehicles sourced from Vauxball Motors Ltd Terms and conditions apply - please see your Vauxball retailer for details

Optional transmissions Five-speed automatic transmission with

Active Select function: available at extra cost on 2.2i 16v Direct models. Electronically controlled with adaptive driving function and winter mode. Fluid drive with torque converter, lock-up clutch, neutral control fuel-saving feature and Active Select. Six-speed automatic transmission with Active Select function: standard on 28iV6 24v Turbo Elite models and available at extra cost on 1.9CDTi 16v (150PS)/3.0CDTi V6 24v models. Electronically controlled with adaptive driving function and winter mode. Fluid drive with torque converter, lock-up clutch, neutral control fuel-saving feature and Active Select.

Suspension

Front: Independent. Lightweight MacPherson struts with gas-pressure dampers and coil springs Anti-roll bar Vectra SRi/Signum Exclusiv and Design - uprated springs and dampers with lower Front ventilated discs: 285mm diameter ride height Rear: Lightweight multi-link with rising-rate 2.0i 16v Turbo mini-block coil springs and gas-pressure damners Compact packaging ensures minimal intrusion into luggage area. Vectra SRi/Signum Exclusiv and Design - uprated springs and dampers with lower ride height

 Vectra Life. Exclusiv. Design and Elite estate
 Steering - automatic self-levelling rear suspension Electro-bydraulic nower-assisted steering optional as part of Towing Pack

Fuel tank capacity

 Vectra hatchback/saloon – 61 litres (13.4 gallons) Vectra estate/Signum – 60 litres (13.2 gallons)

Elite - 11 25m (36 9ft) SRi - 11.35m (37.2ft.)

Vectra estate Life/Design/Elite – 11.70m (38.4ft.) SRi - 11.80m (38.7ft.) Signum

All models - 11 70m (38 4ft)

Body

Brakes

(120/150PS)

Anti-lock Braking System (ABS)

1.8i 16v VVT/2.2i 16v/1.9CDTi

Rear discs: 278mm diameter

Dual circuit, diagonally split braking system

Front ventilated discs: 302mm diameter

Rear ventilated discs: 292mm diameter

Front ventilated discs: 314mm diameter

Rear ventilated discs: 292mm diameter

- all engines (exc. 2.8i V6 24v)

Turning circle (kerb-to-kerb);

Vectra hatch/saloon

Life/Exclusiv/Design/

- 2 8i V6 24v

Hvdraulic power-assisted steering

2.8i V6 24v Turbo/3.0CDTi V6 24v

 Aerodynamic drag co-efficients: Hatchback/Saloon - Cd 0.29 Estate – Cd 0.32 Signum – Cd 0.33



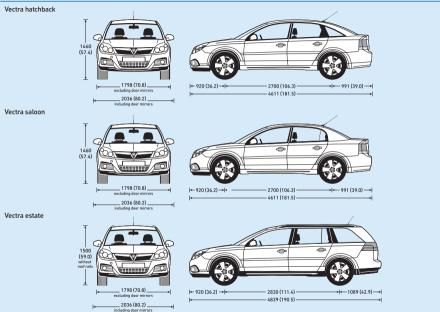
Technical

data

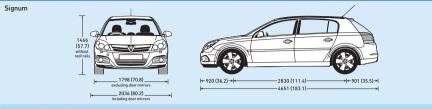
(69)-----

(68)

Exterior dimensions millimetres (inches)



Exterior dimensions millimetres (inches)



Loadspace dimensions millimetres (inches)

Interior dimensions millimetres (inches)

	Vectra Estate	Signum
Maximum load floor length – rear seats folded (A)	2046 (80.6)	1833 (72.2)
Maximum load floor length – rear seats up and fully back	1175 (46.3)	931 (36.7)
Maximum load floor length - rear seats up and fully forward	-	1061 (41.8)
Maximum rear floor width (B)	1079 (42.5)	1054 (41.5)
Maximum rear floor width (C)	1060 (41.7)	978 (38.5)
Maximum load area height (D)	850 (33.5)	761 (30.0)

16

Maximum tailgate aperture height Maximum load area height beneath luggage compartment cover - - This dimension desind apply to this bodystyle.

Maximum tailgate aperture width

Loading height from ground level (unladen) (E)

Luggage capacities* litres (cu.ft.)

	Load volume (minimum)**	Load volume (maximum)†			
Vectra hatch	500 (17.7)	1050 (37.1)			
Vectra saloon	500 (17.7)	1050 (37.1)			
Vectra estate	530 (18.7)	1850 (65.3)			
Signum	365 (12.9)	1410 (49.8)			

Vectra Estate Signum

472 (18.6) 505 (19.9)

608 (23.9)

1089 (42.9)

* = Measured using the ECIE method ** = Under luggage cover - rear seats up t = To roof - rear seats folded.



(71)-----

-70

Dimensions

Weights and towing data (petrol engines) kg

	Kerbweight (Gross vehicle weight)			Max. towing weights Trailer with brakes (without brakes)			
	Hatchback	Saloon	Estate	Signum	Hatchback/Sal.	Estate	Signum
1.8i 16v VVT Life/Elegance/Exclusiv	1335 (1885)	1336 (1870)	1400 (2030)	1438 (2020)	1400 (685)	1300 (735)	1400 (740)
1.8i 16v VVT Design	1350 (1885)	1352 (1870)	1431 (2030)	-	1400 (685)	1300 (735)	-
1.8i 16v VVT SRi	1346 (1885)	-	1428 (2030)	-	1300 (685)	1300 (735)	-
2.2i 16v Direct Elegance/Exclusiv				1493 (2075)			1500 (750)
	-	-	-			-	
2.2i 16v Direct Elegance/Exclusiv (auto)	-	-	-	1523 (2105)		-	1600 (750)
2.2i 16v Direct Design	1431 (1950)	1416 (1935)	1459 (2085)	1494 (2075)	1500 (715)	1600 (750)	1500 (750)
2.2i 16v Direct Design (auto)	1461 (1980)	1446 (1965)	1509 (2115)	1524 (2105)	1600 (715)	1600 (750)	1600 (750)
2.2i 16v Direct Elite	1431 (1950)	1416 (1935)	1459 (2085)	1499 (2075)	1500 (715)	1600 (750)	1500 (750)
2.2i 16v Direct Elite (auto)	1461 (1980)	1446 (1965)	1509 (2115)	1529 (2105)	1600 (715)	1600 (750)	1600 (750)
2.2i 16v Direct SRi	1428 (1950)	-	1456 (2085)	-	1500 (715)	1600 (750)	-
2.2i 16v Direct SRi (auto)	1455 (1980)	-	1506 (2115)	-	1600 (715)	1600 (750)	-
2.0i 16v Turbo Elegance	-	-	-	1518 (2100)		-	1700 (750)
2.0i 16v Turbo Design	-	-	-	1519 (2100)	-	-	1700 (750)
2.0i 16v Turbo Elite	-	-	-	1524 (2100)	-	-	1700 (750)
2.0i 16v Turbo SRi	1456 (1995)	-	1523 (2125)	-	1600 (730)	1700 (750)	
2.8i V6 24v Turbo Design		-		1594 (2175)			1700 (750)
2.8i V6 24v Turbo Elite (auto)	1561 (2080)	-	1594 (2215)	1619 (2200)	1600 (750)	1800 (750)	1700 (750)

Gross whick weight is to tail permissible weight of the which including passengers and their Lagges. The determine tablic any possengers passengers and their Lagges. The determine tablic any possengers passengers are tables and the determine tablic any possengers and their Lagges. The any possengers are possenses and their Lagges. The any possengers are possenses and their Lagges. The any possengers are possenses are possenses and their Lagges. The any possengers are possenses are possenses are possenses and the any possense are possenses are possenses and the any possense are possenses are possenses and the any possense are possenses and the any possense are possenses and the any possense are possenses are

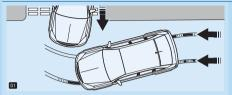
Weights and towing data (diesel engines) kg

	Kerbweight (Gross vehicle weight)			Max. towing weights Trailer with brakes (without brakes)			
	Hatchback	Saloon	Estate	Signum	Hatchback/Sal.	Estate	Signum
1.9CDTi (120PS) Life/Elegance/Exclusiv	1428 (1995)	1430 (1980)	1510 (2140)	1548 (2130)	1500 (750)	1500 (750)	1500 (750)
1.9CDTi (120PS) Design	1459 (1995)	1461 (1980)	1541 (2140)	1549 (2130)	1500 (750)	1500 (750)	1500 (750)
1.9CDTi (120PS) SRi	1456 (1995)	-	1538 (2140)	-	1500 (750)	1500 (750)	-
1.9CDTi 16v (150PS) Life/Exclusiv	1428 (2005)	1430 (1990)	1525 (2155)	1556 (2145)	1600 (750)	1500 (750)	1500 (750)
1.9CDTi 16v (150PS) Life/Elegance/	1428 (2005)	1430 (1770)	1525 (2155)	1000 (2140)	1000 (750)	1500(750)	1500 (750)
Exclusiv (auto)	1473 (2030)	1430 (2015)	1538 (2180)	1581 (1270)	1600 (750)	1500 (750)	1500 (750)
1.9CDTi 16v (150PS) Design	1459 (2005)	1461 (1990)	1556 (2155)	1557 (2145)	1600 (750)	1500 (750)	1600 (750)
1.9CDTi 16v (150PS) Design (auto)	1504 (2030)	1461 (2015)	1569 (2180)	1582 (2170)	1600 (750)	1500 (750)	1600 (750)
1.9CDTi 16v (150PS) Elite	1459 (2005)	1461 (1990)	1556 (2155)	1562 (2145)	1600 (750)	1500 (750)	1600 (750)
1.9CDTi 16v (150PS) Elite (auto)	1504 (2030)	1461 (2015)	1569 (2180)	1587 (2170)	1600 (750)	1500 (750)	1600 (750)
1.9CDTi 16v (150PS) SRi	1456 (2005)	-	1553 (2155)	-	1600 (750)	1500 (750)	-
1.9CDTi 16v (150PS) SRi (auto)	1501 (2030)	-	1566 (2180)	-	1600 (750)	1500 (750)	-
3.0CDTi V6 24v Design				1659 (2240)	-		1700 (750)
	-	-	-		-	-	
3.0CDTi V6 24v Design (auto)	-	-	-	1677 (2265)	-	-	1300 (750)
3.0CDTi V6 24v Elite	1596 (2125)	-	1631 (2240)	1664 (2240)	1600 (750)	1800 (750)	1700 (750)
3.0CDTi V6 24v Elite (auto)	1621 (2150)	-	1656 (2265)	1682 (2265)	1400 (750)	1200 (750)	1300 (750)
3.0CDTi V6 24v SRi	1593 (2125)	-	1636 (2240)	-	1600 (750)	1800 (750)	-
3.0CDTi V6 24v SRi (auto)	1618 (2150)	-	1661 (2265)	-	1400 (750)	1200 (750)	-

Gross vehicle weight is to tait permosible weight of the which including passengers and the Lagage. To determine tait a carrying spacet, deduct setweeght of the weight of the set had the had the lagae chained will include the weight of the other passengers and any spotiant approximate passengers of the car with two comparison of the set had the lagae chained weight. The weight of the setwee tait and the car weight of the setwee tait and the set of the car weight of the set of the set of the car weight of the set of the set of the set of the car weight of the set of

Tellh nical data

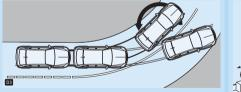
Features explained



-(74)

Anti-lock Braking System (ABS) with Cornering Brake Control (CBC)

D1 Corpering brake control makes the car easier to control in extreme situations particularly when braking sharply on a bend. It is particularly effective when carrying out emergency procedures, such as avoiding a child's ball that's rolled out from the kerb. The system works by sensing the different rotational speeds of the individual road wheels and co-ordinating the level of braking pressure applied to each wheel, CBC is an integral part of Vectra and Signum's comprehensive ABS.



D3. ESP-plus provides enhanced vaw compensation during understeer or oversteer. The system works by monitoring the front and rear of the car, comparing their respective directions of travel going in to the bend with the input received through the steering wheel. If the vehicle starts to slide, it applies corrective braking to the appropriate wheel, or wheels, compensating for the slide and helping you regain control more rapidly.

ESP-plus offers additional safety in the form of two-way traction control, which helps prevent the driving wheels from spinning, under acceleration, on slippery surfaces.

Stopping distance at 60mph Actuating time: 150 milliseconds. Reduced stopping distance with EBA. Stopping distance without EBA

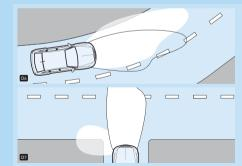
Emergency Brake Assist (EBA)

D4

D2 Emergency brake assist detects the ungency with which the brake pedal is pressed and rapidly increases the pressure to the maximum the system can provide, shortening stopping distances. It also enhances pedal feel.







Interactive Driving System-plus (IDS-plus) with Continuous Damping Control (CDC)

D5. The Interactive Driving System (IDS-plus) chassis offers the driver an even more sporting driving experience, thanks mainly to the electronic control of the suspension Pressing the Sport switch activates the CDC function - CDC monitors the roll, pitch and vaw of the car, and changes the rate of damping on each wheel to optimise the handling. effectively stiffening the suspension – but selectively. This means the vehicle will exhibit a reduced rate of roll and pitch, making it more responsive during direction changes and more settled during the braking/turn-in/acceleration transition when cornering. CDC is a major breakthrough in the segment

Sport switch

D5. The functions of the Sport switch aren't limited to suspension control. When activated. it also affects the steering and accelerator pedal. The drive-by-wire throttle is altered electronically, leading to a sharper engine response and crisper acceleration, while the map of the power assisted steering is also adjusted, giving the driver a more positive initial turn-in on corner entry

Adaptive Forward Lighting (AFL)

Adaptive Forward Lighting is a sophisticated new lighting system that allows drivers to see around corners and see further ahead at motorway speeds. This optional bi-xenon system employs two main functions:

Curving Light

D6. Controlled by a combination of steering wheel movement and sensors for the vehicle's speed and yaw angle, the Curving Light function allows the headlight beam to move up to 15 degrees left or right of the straight ahead position. This ensures the light is always following the trajectory plotted by the front wheels, rather than simply pointing straight ahead.

Cornering Light

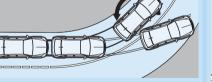
D7. In order that junctions may be viewed more clearly before the turn has been made, Vauxhall has incorporated the Cornering Light function into the AFL system. An additional reflector, within the headlight unit, will broadly illuminate the roadside in the chosen direction of travel, depending on the vehicle's speed, steering angle and directional indicators.

Motorway Light

At speeds above 65mph. AFL raises the dipped headlight beam to extend the range of vision for increased safety at higher speed. The beam automatically returns to its normal position when the car falls below that speed

Technical

data



Electronic Stability Programme-plus (ESP-plus)

Signum FlexSpace[®] rear seating

D4. Signum's rear centre seat is ideal for that occasional fifth passenger. Alternatively you can swivel the nadded section to reveal a useful storage console. There's even a pair of built-in drinks holders. Naturally, the seat comes with its own lap and diagonal inertia-reel seatbelt, cleverly concealed in the headlining.

The two individual rear seats are fully contoured, front seat-style, for optimum comfort and can be slid back and forth by up to 130mm to achieve the desired mix of legroom/luggage space. In addition, a recline facility for the two individual rear seats lets your passengers achieve their most comfortable travelling position.

The rear seat itself is split 40/20/40 to provide ample space for passengers and/or luggage. The seat cushions of the two individual outer rear seats slide forward as the backs fold in a simple, one-handed movement, creating a large flat load floor