# CROSS AND

Price and Specification Guide | 2 September 2020 | Model Year 2020.5











# CONTENTS To find the information you want use the links below to navigate around the guide:

## RANGE HIGHLIGHTS >

Explore the Crossland X range and find your perfect model.

### MODELS >

Find all the information you need about your chosen model.

PRICES > Find on-the-road recommended retail prices.

## FEATURES/OPTIONS >

Tailor your chosen model to suit your needs with everything from satellite navigation to rear-view camera and parking sensors.

## EXTERIOR COLOURS >

Add some sparkle to your car with a metallic paint.

## WHEELS AND TYRES >

Why not upgrade to a set of distinctive alloy wheels to give your car more presence.

## PERFORMANCE, FUEL ECONOMY AND EMISSIONS >

Know how many miles you will get around town, the  $CO_2$  figures and the 0–60 time.

## DIMENSIONS >

Ensure your car will fit in the garage and know how much luggage you can take for a long weekend away.

## SPECIFICATIONS >

Towing weights, engine details and other useful details you may need to know.

## ACCESSORIES >

Add some practical touches to your car with our range of quality accessories.

## COMPANY CAR INFORMATION >

Benefit in Kind company car tax, 3 day test drives and P11D.

## FURTHER INFORMATION >

Price protection, vehicle excise duty, our range of additional products and much more.

# **CROSSLAND X RANGE HIGHLIGHTS**



#### VX\_CRO\_30756

#### GRIFFIN

#### OTR from £19,330

#### Standard features include:

#### Infotainment:

#### • R4.0 IntelliLink system

- Smartphone projection
- 7-inch colour touchscreen
- AM/FM/digital radio
- Bluetooth<sup>®</sup> audio streaming/ mobile phone portal
- USB connection with iPod control

#### **Interior convenience/styling:**

- Air conditioning
- Cruise control with speed limiter
- Leather-covered steering wheel with audio controls
- Steering column adjustable for reach and rake

#### **Exterior convenience/styling:**

- Black roof and door mirrors
- Alloy-effect protective front and rear skid plates
- Dark-tinted rear windows
- Chrome-effect side window trim
- 17-inch diamond-cut Titan gloss alloy wheels

#### Safety/security:

- Switchable electronic stability programme
- Anti-lock braking system
- Front camera system
- Hill start assist
- LED headlights

#### Unique to Griffin:

- Front and rear floor mats (front Griffin-branded)
- Griffin badge



#### VX\_CRO\_30753

#### **SRi NAV**

#### OTR from £20,480

#### Features over Griffin:

- Navi 5.0 IntelliLink system
- Fully integrated European sat nav system
- 8-inch colour touchscreen
- Voice control
- Second USB charging connection
- Vauxhall Connect



#### VX\_CRO\_30752

#### **BUSINESS EDITION NAV**

#### **OTR** from £19,640

#### Difference vs SRi Nav:

#### Interior convenience/styling:

- Dual-zone electronic climate control
- Ambient LED lighting

#### **Exterior convenience/styling:**

- 16-inch alloy wheels
- Auto lighting/windscreen wipers

#### Safety/security:

- Remote control security alarm system
- Rear parking distance sensors

Please note: Business Edition Nav models do not feature the Black roof and door mirrors as standard, they are optional.



#### VX\_CRO\_30114

#### ELITE

#### OTR from £20,390

#### Features over Griffin:

#### Interior convenience/styling:

- Dual-zone electronic climate control
- Ambient LED lighting

#### **Exterior convenience/styling:**

- 17-inch diamond-cut Technical Grey alloy wheels
- Front fog lights
- Auto lighting/windscreen wipers

#### Safety/security:

- Remote control security alarm system
- Rear parking distance sensors

#### OTR from £21,440 **ELITE NAV**

#### Elite Nav models additionally feature:

• Navi 5.0 IntelliLink system

- Fully integrated European sat nav system
- 8-inch colour touchscreen
- Voice control
- Second USB charging connection
- Vauxhall Connect

Please note: Elite and Elite Nav models do not feature the Black roof and door mirrors as standard, they are optional.



# <section-header><section-header>

#### **GRIFFIN** ON-THE-ROAD PRICES

|                          | 5-doc     | Insurance |     |
|--------------------------|-----------|-----------|-----|
|                          | OTR RRP   | Group     |     |
| Petrol                   |           |           |     |
| 1.2 (83PS)               | £19,330   | 142       | 8E  |
| 1.2 (110PS) Turbo        | £20,420   | 140       | 13E |
| 1.2 (130PS) Turbo auto   | £22,210   | 146       | 16E |
| Diesel                   |           |           |     |
| 1.5 (110PS) Turbo D      | £21,180*  | tba       | tba |
| 1.5 (120PS) Turbo D auto | £23,120** | 137**     | 16E |

**Please note:** On-the-road recommended retail prices (RRP) include VAT at 20%, number plates and delivery to Retailer of £700.00 (inc. £116.67 VAT), 12 months' Vehicle Excise Duty and new vehicle first registration fee of £55.00. Excludes fuel and insurance.

All diesel models feature BlueInjection, see www.vauxhall.co.uk/adblue

\*OTR pricing is based on an estimated VED of £215. \*\*Provisional data.



#### FEATURES

#### Infotainment:

- R4.0 IntelliLink system
- Smartphone projection, Apple CarPlay<sup>™</sup> and Android Auto<sup>™</sup>
- 7-inch colour touchscreen
- AM/FM/digital radio
- Bluetooth<sup>®</sup> audio streaming
- Bluetooth<sup>®</sup> mobile phone portal
- USB connection with iPod control

#### Interior convenience/styling:

- Air conditioning
- Cruise control with speed limiter
- Multi-function trip computer
- Leather-covered steering wheel
- Front and rear floor mats (front Griffin-branded)
- Steering column adjustable for reach and rake
- Steering wheel mounted audio controls
- 60/40 split-folding rear seat

#### **Exterior convenience/styling:**

- 17-inch diamond-cut Titan Gloss alloy wheels
- Black roof and door mirrors
- Side-protection mouldings
- Electrically adjustable/heated door mirrors
- Electrically operated front and rear windows
- Remote control central locking
- Alloy-effect protective front and rear skid plates
- Dark-tinted rear windows
- Chrome-effect side window trim

#### Safety/security:

- Switchable electronic stability programme
- Anti-lock braking system
- Front camera system
- Traction control
- Hill start assist
- Tyre pressure monitoring system
- Six airbags
- Emergency tyre inflation kit in lieu of spare wheel
- LED headlights

# <section-header>

#### SRINAV ON-THE-ROAD PRICES

|                          | 5-doc     | Insurance |     |
|--------------------------|-----------|-----------|-----|
|                          | OTR RRP   | Group     |     |
| Petrol                   |           |           |     |
| 1.2 (83PS)               | £20,480   | 142       | 8E  |
| 1.2 (110PS) Turbo        | £21,570   | 140       | 13E |
| 1.2 (130PS) Turbo auto   | £23,360   | 146       | 18E |
| Diesel                   |           |           |     |
| 1.5 (110PS) Turbo D      | £22,330*  | tba       | tba |
| 1.5 (120PS) Turbo D auto | £24,270** | 137**     | 18E |

**Please note:** On-the-road recommended retail prices (RRP) include VAT at 20%, number plates and delivery to Retailer of £700.00 (inc. £116.67 VAT), 12 months' Vehicle Excise Duty and new vehicle first registration fee of £55.00. Excludes fuel and insurance.

All diesel models feature BlueInjection, see www.vauxhall.co.uk/adblue

\*OTR pricing is based on an estimated VED of £215. \*\*Provisional data.



#### **FEATURES**

#### Infotainment:

- Navi 5.0 IntelliLink system
- Fully integrated European sat nav system
- Smartphone projection, Apple CarPlay<sup>™</sup> and Android Auto<sup>™</sup>
- 8-inch colour touchscreen
- AM/FM/digital radio
- Bluetooth<sup>®</sup> audio streaming
- Bluetooth<sup>®</sup> mobile phone portal
- Voice control
- USB connection with iPod control
- Vauxhall Connect

#### Interior convenience/styling:

- Air conditioning
- Cruise control with speed limiter
- Multi-function trip computer
- Leather-covered steering wheel
- Steering column adjustable for reach and rake
- Steering wheel mounted audio controls
- 60/40 split-folding rear seat

#### **Exterior convenience/styling:**

- 17-inch diamond-cut Titan Gloss alloy wheels
- Black roof and door mirrors
- Side-protection mouldings
- Electrically adjustable/heated door mirrors
- Electrically operated front and rear windows
- Remote control central locking
- Alloy-effect protective front and rear skid plates
- Dark-tinted rear windows
- Chrome-effect side window trim

#### Safety/security:

- Switchable electronic stability programme
- Anti-lock braking system
- Front camera system
- Traction control
- Hill start assist
- Tyre pressure monitoring system
- Six airbags
- Emergency tyre inflation kit in lieu of spare wheel
- LED headlights

# **BUSINESS EDITION NAV**



VX\_CRO\_30752


#### **BUSINESS EDITION NAV ON-THE-ROAD PRICES**

|                          | 5-doc     | Insurance |     |
|--------------------------|-----------|-----------|-----|
|                          | OTR RRP   | Group     |     |
| Petrol                   |           |           |     |
| 1.2 (83PS)               | £19,640   | 141       | 8E  |
| 1.2 (110PS) Turbo        | £20,730   | 139       | 13E |
| 1.2 (130PS) Turbo        | £21,480   | 136       | 17E |
| 1.2 (130PS) Turbo auto   | £22,770   | 146       | 17E |
| Diesel                   |           |           |     |
| 1.5 (110PS) Turbo D      | £21,490*  | tba       | tba |
| 1.5 (120PS) Turbo D auto | £23,430** | 136**     | 17E |

**Please note:** On-the-road recommended retail prices (RRP) include VAT at 20%, number plates and delivery to Retailer of £700.00 (inc. £116.67 VAT), 12 months' Vehicle Excise Duty and new vehicle first registration fee of £55.00. Excludes fuel and insurance.

All diesel models feature BlueInjection, see www.vauxhall.co.uk/adblue

\*OTR pricing is based on an estimated VED of £215. \*\*Provisional data.



#### **FEATURES**

#### Infotainment:

- Navi 5.0 IntelliLink system
- Fully integrated European sat nav system
- Smartphone projection, Apple CarPlay<sup>™</sup> and Android Auto<sup>™</sup>
- 8-inch colour touchscreen
- AM/FM/digital radio
- Bluetooth<sup>®</sup> audio streaming
- Bluetooth<sup>®</sup> mobile phone portal
- Voice control
- USB connection with iPod control
- Vauxhall Connect

#### Interior convenience/styling:

- Dual-zone electronic climate control
- Cruise control with speed limiter
- Multi-function trip computer
- Leather-covered steering wheel
- Steering column adjustable for reach and rake
- Steering wheel mounted audio controls
- Auto anti-dazzle rear-view mirror
- 60/40 split-folding rear seat
- Ambient LED lighting

#### Exterior convenience/styling:

- 16-inch alloy wheels
- Alloy-effect protective front and rear skid plates
- Side-protection mouldings
- Auto lighting/windscreen wipers
- Electrically adjustable/heated door mirrors
- Electrically operated front and rear windows
- Remote control central locking
- Dark tinted rear windows
- Chrome-effect side window trim

#### Safety/security:

- Switchable electronic stability programme
- Anti-lock braking system
- Front camera system
- Lane departure warning
- Speed sign recognition
- Traction control
- Hill start assist
- Tyre pressure monitoring system
- Six airbags
- Remote control security alarm system
- Rear parking distance sensors
- Emergency tyre inflation kit in lieu of spare wheel
- LED headlights




#### **ELITE ON-THE-ROAD PRICES**

|                              | 5-doc     | Insurance |       |
|------------------------------|-----------|-----------|-------|
|                              | OTR RRP   | CO₂(g/km) | Group |
| Petrol                       |           |           |       |
| 1.2 (83PS)                   | £20,390   | 142       | 8E    |
| 1.2 (110PS) Turbo            | £21,480   | 140       | 14E   |
| 1.2 (130PS) Turbo            | £22,230   | 137       | 18E   |
| 1.2 (130PS) Turbo auto       | £23,270   | 146       | 18E   |
| Diesel                       |           |           |       |
| 1.5 (110PS) Turbo D          | £22,240*  | tba       | tba   |
| 1.5 (120PS) Turbo D auto     | £24,185** | 137**     | 17E   |
| ELITE NAV ON-THE-ROAD PRICES |           |           |       |
| Petrol                       |           |           |       |
| 1.2 (83PS)                   | £21,440   | 142       | 8E    |
| 1.2 (110PS) Turbo            | £22,530   | 140       | 14E   |
| 1.2 (130PS) Turbo            | £23,280   | 137       | 18E   |
| 1.2 (130PS) Turbo auto       | £24,320   | 146       | 18E   |
| Diesel                       |           |           |       |
| 1.5 (110PS) Turbo D          | £23,290*  | tba       | tba   |
| 1.5 (120PS) Turbo D auto     | £25,235** | 137**     | 17E   |

**Please note:** On-the-road recommended retail prices (RRP) include VAT at 20%, number plates and delivery to Retailer of £700.00 (inc. £116.67 VAT), 12 months' Vehicle Excise Duty and new vehicle first registration fee of £55.00. Excludes fuel and insurance.

All diesel models feature BlueInjection, see www.vauxhall.co.uk/adblue

\*OTR pricing is based on an estimated VED of £215. \*\*Provisional data.



## FEATURES

#### Infotainment:

- R4.0 IntelliLink system
- Smartphone projection, Apple CarPlay™ and Android Auto™
- 7-inch colour touchscreen
- AM/FM/digital radio
- Bluetooth<sup>®</sup> audio streaming
- Bluetooth<sup>®</sup> mobile phone portal
- USB connection with iPod control

#### Interior convenience/styling:

- Dual-zone electronic climate control
- Cruise control with speed limiter
- Multi-function trip computer
- Leather-covered steering wheel
- Steering column adjustable for reach and rake
- Steering wheel mounted audio controls
- Auto anti-dazzle rear-view mirror
- 60/40 split-folding rear seat
- Ambient LED lighting

#### **Exterior convenience/styling:**

- 17-inch diamond-cut Technical Grey alloy wheels
- Alloy-effect protective front and rear skid plates
- Side-protection mouldings
- Front fog lights
- Auto lighting/windscreen wipers

- Electrically adjustable/heated door mirrors
- Electrically operated front and rear windows
- Dark-tinted rear windows
- Chrome-effect side window trim

#### Safety/security:

- Switchable electronic stability programme
- Anti-lock braking system Six airbags
- Front camera system
- Lane departure warning
- Speed sign recognition
- Traction control/hill start assist
- Tyre pressure monitoring system
- Remote control central locking/alarm system
- Rear parking distance sensors
- Emergency tyre inflation kit in lieu of spare wheel
- LED headlights

#### ELITE NAV MODELS ADDITIONALLY FEATURE

#### Infotainment:

- Navi 5.0 IntelliLink system
- Fully integrated European sat nav system
- 8-inch colour touchscreen
- Voice control
- Second USB charging connection
- Vauxhall Connect



# **CROSSLAND X PRICES**

|                             | Pack<br>Code | Fuel<br>Type | Price<br>(£) | VAT<br>(£) | Total<br>(£) | On-the-road<br>RRP (£) | Financial Year<br>2020/21<br>BiK 20% (£) | WLTP Combined<br>CO <sub>2</sub> (g/km) <sup>#</sup><br>– pack code | Insurance<br>Groups |
|-----------------------------|--------------|--------------|--------------|------------|--------------|------------------------|------------------------------------------|---------------------------------------------------------------------|---------------------|
| GRIFFIN                     |              |              |              |            |              |                        |                                          |                                                                     |                     |
| 1.2 (83PS)                  | GZ75 E1GG    | Petrol       | 15,300.00    | 3,060.00   | 18,360.00    | 19,330.00              | 98.47                                    | 142                                                                 | 8E                  |
| 1.2 (110PS) Turbo           | GZ75 EL6G    | Petrol       | 16,208.33    | 3,241.67   | 19,450.00    | 20,420.00              | 104.10                                   | 140                                                                 | 13E                 |
| 1.2 (130PS) Turbo auto      | GZ75 EGFG    | Petrol       | 17,700.00    | 3,540.00   | 21,240.00    | 22,210.00              | 117.00                                   | 146                                                                 | 16E                 |
| 1.5 (110PS) Turbo D         | GZ75 HS6G    | Diesel       | 16,841.67    | 3,368.33   | 20,210.00    | 21,180.00*             | tba                                      | tba                                                                 | tba                 |
| 1.5 (120PS) Turbo D auto    | GZ75 HCFG    | Diesel       | 18,458.33    | 3,691.67   | 22,150.00    | 23,120.00**            | 114.23**                                 | 137**                                                               | 16E                 |
| SRi NAV                     |              |              |              |            |              |                        |                                          |                                                                     |                     |
| 1.2 (83PS)                  | GZ75 E1GF    | Petrol       | 16,258.33    | 3,251.67   | 19,510.00    | 20,480.00              | 104.42                                   | 142                                                                 | 8E                  |
| 1.2 (110PS) Turbo           | GZ75 EL6F    | Petrol       | 17,166.67    | 3,433.33   | 20,600.00    | 21,570.00              | 110.03                                   | 140                                                                 | 13E                 |
| 1.2 (130PS) Turbo auto      | GZ75 EGFF    | Petrol       | 18,658.33    | 3,731.67   | 22,390.00    | 23,360.00              | 123.13                                   | 146                                                                 | 18E                 |
| 1.5 (110PS) Turbo D         | GZ75 HS6F    | Diesel       | 17,800.00    | 3,560.00   | 21,360.00    | 22,330.00*             | tba                                      | tba                                                                 | tba                 |
| 1.5 (120PS) Turbo D auto    | GZ75 HCFF    | Diesel       | 19,416.67    | 3,883.33   | 23,300.00    | 24,270.00**            | 119.98**                                 | 137**                                                               | 18E                 |
| <b>BUSINESS EDITION NAV</b> |              |              |              |            |              |                        |                                          |                                                                     |                     |
| 1.2 (83PS)                  | GH75 E1GR    | Petrol       | 15,558.33    | 3,111.67   | 18,670.00    | 19,640.00              | 100.07                                   | 141                                                                 | 8E                  |
| 1.2 (110PS) Turbo           | GH75 EL6R    | Petrol       | 16,466.67    | 3,293.33   | 19,760.00    | 20,730.00              | 102.28                                   | 139                                                                 | 13E                 |
| 1.2 (130PS) Turbo           | GH75 EK6R    | Petrol       | 17,091.67    | 3,418.33   | 20,510.00    | 21,480.00              | 106.03                                   | 136                                                                 | 17E                 |
| 1.2 (130PS) Turbo auto      | GH75 EGFR    | Petrol       | 18,166.67    | 3,633.33   | 21,800.00    | 22,770.00              | 119.98                                   | 146                                                                 | 17E                 |
| 1.5 (110PS) Turbo D         | GH75 HS6R    | Diesel       | 17,100.00    | 3,420.00   | 20,520.00    | 21,490.00*             | tba                                      | tba                                                                 | tba                 |
| 1.5 (120PS) Turbo D auto    | GH75 HCFR    | Diesel       | 18,716.67    | 3,743.33   | 22,460.00    | 23,430.00**            | 115.78**                                 | 136**                                                               | 17E                 |

#### Crossland X's petrol and diesel engines meet the Real Driving Emissions Step 2 (RDE2) standards.

#### WLTP Combined $CO_2$ (g/km) figures, valid 3 March 2020, are based on a configured vehicle as per pack code for UK with no options fitted.

<sup>#</sup>Fuel consumption and CO<sub>2</sub> figures are determined according to the WLTP test cycle. CO<sub>2</sub> figures, BiK values and RRP pricing shown above are for a standard vehicle without any additional optional equipment. CO<sub>2</sub> figures are used to calculate Vehicle Excise Duty (VED) for the first registration of the vehicle and BiK. The addition of optional extras could increase the certified CO<sub>2</sub> emission output. This in turn may affect the amount of VED payable upon registration, and, for company car drivers, the P11D value and the amount of Benefit in Kind (BiK) tax payable. Figures shown are for comparison purposes and should only be compared to the fuel consumption and CO<sub>2</sub> values of other cars tested to the same technical standard. The fuel consumption achieved, and CO<sub>2</sub> produced, in real world conditions will depend upon a number of factors including, but not limited to: the accessories fitted (pre and post registration); variations in weather; driving styles and vehicle load. The WLTP (Worldwide Harmonised Light Vehicles Test Procedure) is used to measure fuel consumption and CO<sub>2</sub> figures. Full data relating to WLTP test cycles can be found at: www.vauxhall.co.uk/wltp

Please note: On-the-road recommended retail prices (RRP) include number plates and delivery to Retailer of £700.00 (inc. £116.67 VAT), 12 months' Vehicle Excise Duty and new vehicle first registration fee of £55.00. Excludes fuel and insurance. Company Car Benefit in Kind (BiK) rates are monthly based on the standard paint price. Vauxhall Motors Limited reserves the right to change, amend or withdraw sales allowances and/or amend pricing at any point in time in anticipation of any tariffs, duties taxes or other costs that Vauxhall Motors believes may increase its cost of importation and/or supply of vehicles after the 31st December 2020.

\*1.5 Diesel 110PS manual engine OTR pricing is based on an estimated VED of £215. \*\*Provisional data.

# **CROSSLAND X PRICES**

|                          | Pack<br>Code | Fuel<br>Type | Price<br>(£) | VAT<br>(£) | Total<br>(£) | On-the-road<br>RRP (£) | Financial Year<br>2020/21<br>BiK 20% (£) | WLTP Combined<br>CO <sub>2</sub> (g/km) <sup>#</sup><br>– pack code | Insurance<br>Groups |
|--------------------------|--------------|--------------|--------------|------------|--------------|------------------------|------------------------------------------|---------------------------------------------------------------------|---------------------|
| ELITE                    |              |              |              |            |              |                        |                                          |                                                                     |                     |
| 1.2 (83PS)               | GH75 E1GJ    | Petrol       | 16,183.33    | 3,236.67   | 19,420.00    | 20,390.00              | 103.95                                   | 142                                                                 | 8E                  |
| 1.2 (110PS) Turbo        | GH75 EL6J    | Petrol       | 17,091.67    | 3,418.33   | 20,510.00    | 21,480.00              | 109.58                                   | 140                                                                 | 14E                 |
| 1.2 (130PS) Turbo        | GH75 EK6J    | Petrol       | 17,716.67    | 3,543.33   | 21,260.00    | 22,230.00              | 109.78                                   | 137                                                                 | 18E                 |
| 1.2 (130PS) Turbo auto   | GH75 EGFJ    | Petrol       | 18,583.33    | 3,716.67   | 22,300.00    | 23,270.00              | 122.65                                   | 146                                                                 | 18E                 |
| 1.5 (110PS) Turbo D      | GH75 HS6J    | Diesel       | 17,725.00    | 3,545.00   | 21,270.00    | 22,240.00*             | tba                                      | tba                                                                 | tba                 |
| 1.5 (120PS) Turbo D auto | GH75 HCFJ    | Diesel       | 19,345.83    | 3,869.17   | 23,215.00    | 24,185.00**            | 119.57**                                 | 137**                                                               | 17E                 |
| ELITE NAV                |              |              |              |            |              |                        |                                          |                                                                     |                     |
| 1.2 (83PS)               | GH75 E1GN    | Petrol       | 17,058.33    | 3,411.67   | 20,470.00    | 21,440.00              | 109.37                                   | 142                                                                 | 8E                  |
| 1.2 (110PS) Turbo        | GH75 EL6N    | Petrol       | 17,966.67    | 3,593.33   | 21,560.00    | 22,530.00              | 115.00                                   | 140                                                                 | 14E                 |
| 1.2 (130PS) Turbo        | GH75 EK6N    | Petrol       | 18,591.67    | 3,718.33   | 22,310.00    | 23,280.00              | 115.03                                   | 137                                                                 | 18E                 |
| 1.2 (130PS) Turbo auto   | GH75 EGFN    | Petrol       | 19,458.33    | 3,891.67   | 23,350.00    | 24,320.00              | 128.25                                   | 146                                                                 | 18E                 |
| 1.5 (110PS) Turbo D      | GH75 HS6N    | Diesel       | 18,600.00    | 3,720.00   | 22,320.00    | 23.290.00*             | tba                                      | tba                                                                 | tba                 |
| 1.5 (120PS) Turbo D auto | GH75 HCFN    | Diesel       | 20,220.83    | 4,044.17   | 24,265.00    | 25,235.00**            | 124.82**                                 | 137**                                                               | 17E                 |

#### Crossland X's petrol and diesel engines meet the Real Driving Emissions Step 2 (RDE2) standards.

#### WLTP Combined $CO_2$ (g/km) figures, valid 3 March 2020, are based on a configured vehicle as per pack code for UK with no options fitted.

<sup>#</sup>Fuel consumption and CO<sub>2</sub> figures are determined according to the WLTP test cycle. CO<sub>2</sub> figures, BiK values and RRP pricing shown above are for a standard vehicle without any additional optional equipment. CO<sub>2</sub> figures are used to calculate Vehicle Excise Duty (VED) for the first registration of the vehicle and BiK. The addition of optional extras could increase the certified CO<sub>2</sub> emission output. This in turn may affect the amount of VED payable upon registration, and, for company car drivers, the P11D value and the amount of Benefit in Kind (BiK) tax payable. Figures shown are for comparison purposes and should only be compared to the fuel consumption and CO<sub>2</sub> values of other cars tested to the same technical standard. The fuel consumption achieved, and CO<sub>2</sub> produced, in real world conditions will depend upon a number of factors including, but not limited to: the accessories fitted (pre and post registration); variations in weather; driving styles and vehicle load. The WLTP (Worldwide Harmonised Light Vehicles Test Procedure) is used to measure fuel consumption and CO<sub>2</sub> figures. Full data relating to WLTP test cycles can be found at: www.vauxhall.co.uk/wltp

Please note: On-the-road recommended retail prices (RRP) include number plates and delivery to Retailer of £700.00 (inc. £116.67 VAT), 12 months' Vehicle Excise Duty and new vehicle first registration fee of £55.00. Excludes fuel and insurance. Company Car Benefit in Kind (BiK) rates are monthly based on the standard paint price. Vauxhall Motors Limited reserves the right to change, amend or withdraw sales allowances and/or amend pricing at any point in time in anticipation of any tariffs, duties taxes or other costs that Vauxhall Motors believes may increase its cost of importation and/or supply of vehicles after the 31st December 2020.

\*1.5 Diesel 110PS manual engine OTR pricing is based on an estimated VED of £215. \*\*Provisional data.

# **STANDARD FEATURES**

## ALL MODELS

#### Driver/passenger airbags

- Driver's and front passenger's airbags with active-vent technology Adapts the airbag pressure based on the position of the seat, reducing it the closer the seat is to the facia.
- Front seat side-impact airbags
- Full-size curtain airbags for driver, front seat passenger and outer rear seat passengers

#### Seating

- Height-adjustable front seat head restraints Height-adjustable outer rear seat head restraints
- Anti-submarining ramps in front seats

#### Seatbelts

- Inertia-reel lap and diagonal seatbelts for all seats
- Dual seatbelt pretensioners on front seats These keep the pelvis better coupled to the vehicle in an impact; the pelvis and therefore the legs are allowed less forward movement, reducing the risk of hard knee contact with the facia.
- Pretensioners on outer rear seatbelt retractors Load limiters on front and outer rear seatbelt retractor
- Smart seatbelt reminder for front and rear seats Warning lights and audible warning.

#### Child safety

- Deactivation switch for front passenger's front and side-impact airbags Permits the safe use of a chi seat in the front passenger seat.
- ISOFIX child seat mountings incorporating top tether anchor points located on outer rear seats (does not include child seat) – Allows ISOFIX child safety seats to be securely fixed into the car. The ISOFIX mounting system reduces forward movement in an accident and makes the child seat easier to install.
- Child-proof locks on rear doors

| Driver/passenger safety                                                                                                                                                                                                                                                                                                                                                                                                                                  |
|----------------------------------------------------------------------------------------------------------------------------------------------------------------------------------------------------------------------------------------------------------------------------------------------------------------------------------------------------------------------------------------------------------------------------------------------------------|
| <ul> <li>Energy-absorbing steering column</li> <li>Side-impact protection beams</li> <li>Reinforced passenger safety cell</li> <li>Deformation zones front and rear</li> </ul>                                                                                                                                                                                                                                                                           |
| Pedestrian safety                                                                                                                                                                                                                                                                                                                                                                                                                                        |
| <ul> <li>Collapsible windscreen wiper system – Designed to reduce pedestrian head injuries.</li> <li>Upper and lower bumper design – Reduces upper and lower leg injuries.</li> </ul>                                                                                                                                                                                                                                                                    |
| Braking and stability                                                                                                                                                                                                                                                                                                                                                                                                                                    |
| <ul> <li>Switchable Electronic Stability Programme (ESP) • Anti-lock Braking System (ABS)</li> <li>Corner stability control • Traction control • Hill start assist</li> <li>Engine drag torque control – Improves directional stability by preventing the driven wheels from locking on slippery surfaces under the influence of engine braking.</li> <li>Hydraulic brake assist • Hydraulic brake boost • Electronic brakeforce distribution</li> </ul> |
| Tyre pressure                                                                                                                                                                                                                                                                                                                                                                                                                                            |
| Deflation detection system                                                                                                                                                                                                                                                                                                                                                                                                                               |

g

# **STANDARD FEATURES**

## ALL MODELS

#### Steering

• Speed-sensitive power-assisted steering • Reach and rake adjustable steering

#### Cruise control with speed limiter and intelligent speed adaptation

Cruise control feature – enables you to maintain a constant speed – making it ideal for economical motorway driving. The speed limiter function – can be set to ensure that you do not exceed the speed limit and can be easily overridden if required. Working in conjunction with speed sign recognition, when a new speed limit is detected a message appears in the driver information display. You can then set the cruise control to the new speed limit with a simple press on a steering wheel button. • Steering wheel mounted controls

#### Front camera system

A range of driver assistance and safety features are controlled by the front camera system.

Lane departure warning: If the driver has not actively steered or signalled, the lane departure warning system warns when the car moves outside of lane markings at speeds above 37mph.

• Warning light in instrument cluster • Audible warning • Facia on/off switch

**Speed sign recognition:** Detects and then displays speed limits, reducing uncertainty and the risk of speeding.

- Recognises different road signs, including temporary speed restrictions
- Displays reminder in the instrument cluster
- On Nav models, where the front camera system is unable to detect any speed signs the speed limit stored in the navigation database will be displayed

#### Security features

- Electronically protected audio equipment Engine deadlock immobiliser
- Visible Vehicle Identification Number (VIN) Locking wheel bolts for alloy wheels Luggage area cover

#### **Remote control central locking**

- Operates on doors, tailgate and fuel filler flap Deadlocking
- Driver's internal central locking activation switch

#### Instrumentation

- $\bullet \ Speedometer \ \bullet \ Rev \ counter \ \bullet \ Fuel \ gauge \ with \ low \ fuel \ level \ warning \ light$
- Water temperature gauge with warning light
- Shift-up indication light Indicates when to change gear for optimum fuel economy

|                                      | nputer data • Total mileage • Service-due indicator • Tyre pressure monitoring syster<br>splay (non-Nav models) • 3.5-inch colour information display |
|--------------------------------------|-------------------------------------------------------------------------------------------------------------------------------------------------------|
| Multi-function tri                   | p computer (displayed on driver information display)                                                                                                  |
|                                      | ehicle range based on remaining fuel • Average speed<br>onomy • Instantaneous fuel economy                                                            |
| Central facia disp                   | lay (format dependent on infotainment unit)                                                                                                           |
| Audio informatio                     | on • Digital clock with automatic RDS time adjustment                                                                                                 |
| <ul> <li>Outside air temp</li> </ul> | perature with ice warning function                                                                                                                    |
| <ul> <li>Additional featu</li> </ul> | res dependent on infotainment unit (see infotainment for details)                                                                                     |
| Audio features                       |                                                                                                                                                       |
| • Six speakers (fou                  | ur front, two rear) • Steering wheel mounted audio controls                                                                                           |
| Rear seating                         |                                                                                                                                                       |
| • Three-person lav                   | yout • 60/40 split-folding rear seat                                                                                                                  |
|                                      | ole and removable outer seat head restraints                                                                                                          |
| Additional heatin                    | g and ventilation features                                                                                                                            |
| • Four adjustable                    | facia vents • Windscreen demist vents • Side window demist vents                                                                                      |
|                                      | en with timed cut-off                                                                                                                                 |

# **STANDARD FEATURES**

## **ALL MODELS**

#### **Interior lighting**

• Courtesy lighting operated by door switches • Rear courtesy light

#### Interior storage

- Glovebox with lid Front door pockets with 1.5-litre bottle holder Two drinks holders in centre conso
- Rear door pockets with 0.5-litre bottle holder Open storage compartment in centre console

#### Luggage area

• Luggage compartment foldable cover • Illuminated luggage area • Fully carpeted luggage area

#### Exterior lighting features

- LED daytime running lights LED headlights Automatic lighting control Lights-on audible warning
- Manual headlight beam levelling High-level LED centre rear brake light Rear fog light
- Reversing light Hazard warning lights Door-to-door illumination Welcome lighting

#### Windscreen wipers

• Two-speed windscreen wipers with variable intermittent wipe • Intermittent rear window wash/wipe

| Door mirrors                                                                                                                                                         |
|----------------------------------------------------------------------------------------------------------------------------------------------------------------------|
| Twin electrically adjustable/heated door mirrors (wide-angle on driver's side) with automatic timed cut-o<br>Manually foldable door mirrors                          |
| Windows                                                                                                                                                              |
| Electrically operated front and rear windows with safety autoreverse and one-touch facility<br>Heated rear window • Solar heat-absorbing windscreen • Tinted windows |
| Body styling                                                                                                                                                         |
| Side-protection mouldings • Chrome-effect front grille bar • Body-colour door handles • Rear spoiler                                                                 |



## **DRIVER ASSISTANCE**

### Safety Pack

#### Driver drowsiness system

The system monitors driving time and driving behaviour to help prevent accidents caused by tirednes

#### Forward collision alert

The system operates automatically from 3mph and gives an audible warning as well as a visual warnin

#### Automatic emergency braking with pedestrian detection

The system works automatically in conjunction with forward collision alert, at speeds between 3mph a If no avoiding action is taken by the driver, at speeds below 19mph the system automatically slows the At speeds from 19mph to 53mph it brakes automatically to reduce speed by a maximum of 14mph – to him/herself. The operational speed range of the system depends on the detected obstacle (mobile ta pedestrian: from 3 to 37mph). Vauxhall driver assistance systems are intended to support the driver w responsible for the driving task at all times.

#### Rear-view Camera Pack (available on non-Nav models only)

#### **Rear-view camera**


The rear-view camera gives a clear view of the area behind your car and helps place the car perfectly,

• Activated when reverse gear selected • Camera view appears in infotainment screen • Rear bumper

#### Front and rear parking distance sensors

An audible warning alerts you to obstacles in front of and behind you. A series of beeps are sounded increasing in frequency as the distance closes.

|                                                                                                                                                                                                                                                                                                                                                                  | Griffin | SRi Nav | Business<br>Edition Nav | Elite/<br>Elite Nav | Price (£)<br>exc. VAT | Price (£<br>inc. VA |
|------------------------------------------------------------------------------------------------------------------------------------------------------------------------------------------------------------------------------------------------------------------------------------------------------------------------------------------------------------------|---------|---------|-------------------------|---------------------|-----------------------|---------------------|
| ess.<br>ing when approaching another vehicle too quickly.<br>n and 53mph, and detects both vehicles and pedestrians.<br>he vehicle to a full stop with emergency braking of 0.9g.<br>to reduce speed even further the driver must brake<br>target: from 3 to 53mph; fixed target: from 3 to 50mph;<br>within the system-imminent limitations. The driver remains |         |         | Ο                       | Ο                   | 416.67                | 500.00              |
| y, without needing to strain your neck.<br>er and grid lines shown as reference points<br>d as you approach the obstacle,                                                                                                                                                                                                                                        |         |         |                         | Ο                   | 279.17                | 335.00              |



## DRIVER ASSISTANCE CONTINUED

#### Rear-view Camera Pack Plus (available on Nav models)

#### Panoramic rear-view camera

The rear-view camera gives a clear view of the area behind your car and helps place the car perfectly,

- The 180° panoramic view detects traffic coming from the side, helping you reverse out of perpendic
- Overhead view allows you to see clearly how close you are to obstacles behind you
- Activated when reverse gear selected
- Camera view appears in infotainment screen
- Rear bumper and grid lines shown as reference points

#### Front and rear parking distance sensors

An audible warning alerts you to obstacles in front of and behind you. A series of beeps are sounded increasing in frequency as the distance closes.

#### **Parking sensors**

• Rear parking distance sensors – audible warning.

• Front and rear parking distance sensors • Audible warning

|                                                                                                                 | Griffin | SRi Nav | Business<br>Edition Nav | Elite/<br>Elite Nav | Price (£)<br>exc. VAT | Price (£<br>inc. VA1 |
|-----------------------------------------------------------------------------------------------------------------|---------|---------|-------------------------|---------------------|-----------------------|----------------------|
| y, without needing to strain your neck.<br>icular parking spaces more safely<br>d as you approach the obstacle, |         |         | Ο                       | Ο                   | 379.17                | 455.00               |
|                                                                                                                 |         |         | •                       | •                   |                       |                      |
|                                                                                                                 |         |         | 0                       | 0                   | 200.00                | 240.00               |
|                                                                                                                 |         |         |                         |                     |                       |                      |





## SECURITY

#### Remote control central locking

• One folding key/one static key, each with integral remote control function

#### Remote control central locking

• Two folding keys, each with integral remote control function

#### Remote control security alarm system

• Remote control (operates in conjunction with central locking)

## **INTERIOR STYLING**

#### Griffin/SRi Nav interior décor

Steering wheel:

Three-spoke design • Leather-covered • Satin chrome-effect bezel

Facia and door trim:

• White facia and door panel inserts • Black door panels with black Atlantis cloth inserts • Chrome-effe

#### Infotainment surround:

Black

#### Business Edition Nav/Elite/Elite Nav interior décor

Steering wheel:

• Three-spoke design • Leather-covered • Satin chrome-effect bezel

Facia and door trim:

• Tioga grey facia and door panel inserts • Black door panels with medium grey premium leather-effec

#### Infotainment surround:

• Piano black

• = Standard equipment.

| Griffin | SRi Nav | Business<br>Edition Nav | Elite/<br>Elite Nav | Price (£)<br>exc. VAT | Price (£)<br>inc. VAT |
|---------|---------|-------------------------|---------------------|-----------------------|-----------------------|
| •       | •       |                         |                     |                       |                       |
|         |         | •                       | •                   |                       |                       |
|         |         | •                       | •                   |                       |                       |
|         |         |                         |                     |                       |                       |
|         |         |                         |                     |                       |                       |

| ffect interior door handles                       | • | • |   |   |  |
|---------------------------------------------------|---|---|---|---|--|
| ect inserts • Chrome-effect interior door handles |   |   | • | • |  |



## INFOTAINMENT

#### R4.0 IntelliLink touchscreen infotainment system – For use with media players, USB memory sticks, m

#### **Onboard features:**

•7-inch colour touchscreen • AM/FM stereo radio with 36 station presets • RDS with Traffic Programm

#### Media connections:

USB connection with iPod control
 Bluetooth<sup>®</sup> A2DP audio streaming (Advanced Audio Distribution)

#### Mobile phone portal:

- Bluetooth<sup>®</sup> connectivity Handsfree calls via steering wheel controls Vehicle microphone
- Phone book access The majority of the phone's functions contacts/last calls/missed calls etc. are navigated using the touchscreen (features dependent on mobile phone).

#### Smartphone interface:

Apple CarPlay<sup>™</sup>
 Android Auto<sup>™</sup>

#### Navi 5.0 IntelliLink touchscreen navigation and infotainment system – For use with media players, USB m

#### **Onboard features:**

• 8-inch colour touchscreen • Digital radio/AM/FM stereo radio • RDS with Traffic Programme

#### Navigation features:

• Satellite navigation system • 3D street level mapping • European coverage

#### Media connections:

• 2 USB connections, upper with iPod control and smartphone projection functions • Bluetooth® A2DP at

#### Mobile phone portal:

- Bluetooth<sup>®</sup> connectivity Handsfree calls via steering wheel controls Vehicle microphone
- Phone book access The majority of the phone's functions contacts/last calls/missed calls etc. are navigated using the touchscreen (features dependent on mobile phone).

#### Smartphone interface:

Apple CarPlay<sup>™</sup>
 Android Auto<sup>™</sup>

#### Vauxhall Connect

#### e-Call and b-Call:

Help when you need it, 24/7, 365 days a year, that's what you get with new Vauxhall Connect. In an eme you'll be put in touch with a trained advisor, with just the touch of a button.

- Additional Vauxhall Connect services will be introduced later in the model year. Sign up to MyVauxha introduction of new Vauxhall Connect services.

|                                                                                       | Griffin | SRi Nav | Business<br>Edition Nav | Elite | Elite Nav | Price (£)<br>exc. VAT | Price (£)<br>inc. VAT |
|---------------------------------------------------------------------------------------|---------|---------|-------------------------|-------|-----------|-----------------------|-----------------------|
| mobile phones and smartphone apps.                                                    |         |         |                         |       |           |                       |                       |
| ıme                                                                                   |         |         |                         |       |           |                       |                       |
| on Profile)                                                                           | •       |         |                         | •     |           |                       |                       |
| e mirrored on IntelliLink's display and are easily                                    |         |         |                         |       |           |                       |                       |
|                                                                                       |         |         |                         |       |           |                       |                       |
| memory sticks, mobile phones and smartphone apps.                                     |         |         |                         |       |           |                       |                       |
| audio streaming (Advanced Audio Distribution Profile)                                 |         | •       | •                       |       | •         |                       |                       |
| e mirrored on IntelliLink's display and are easily                                    |         |         |                         |       |           |                       |                       |
| porgoncy or broakdown                                                                 |         |         |                         |       |           |                       |                       |
| nergency or breakdown,<br><b>hall at Vauxhall.co.uk</b> to be kept notified about the |         | •       | •                       | 0     |           | 237.50                | 285.00                |
|                                                                                       |         |         |                         |       |           |                       |                       |



## SEATING AND COMFORT

#### **Comfort front seats**

Driver's seat (eight-way adjustable):

• Height (up/down) • Reach (fore/aft) • Backrest (upright/recline) • Head restraint (up/down)

#### Front passenger's seat (six-way adjustable):

• Reach (fore/aft) • Backrest (upright/recline) • Head restraint (up/down)

#### Seat trim:

• Soul black fabric seat trim inserts • Medium grey fabric inner side bolsters • Black fabric outer side be

• Florey black fabric seat trim inserts • Medium grey fabric inner side bolsters • Black leather-effect ou

#### Ergonomic active front seats (AGR-approved)\*

Driver's and front passenger's seat (16-way adjustable):

• Height • Reach • Tilt (electrical) • Backrest • Seat cushion extension • Lumbar adjustment (four-way **Convenience features:** 

• 12-volt power outlet behind front seats • Covered storage compartment in centre console

#### Seat trim:

• Florey black fabric seat trim inserts • Medium grey fabric inner side bolsters • Black leather-effect ou

#### Siena leather seat trim with ergonomic active front seats (AGR-approved)\*

#### Seat trim:

Siena leather seat trim inserts and inner side bolsters
 Black premium leather-effect outer side bolst

- Winter Pack and Versatility Pack added with Siena leather seat trim.

#### **Centre rear seat head restraint**

Fitted in conjunction with Versatility Pack. Not available separately.

\*AGR (The Campaign for Healthier Backs) is an independent centre of excellence for ergonomics, based in Germany.

|                                                       | Griffin | SRi Nav | Business<br>Edition Nav | Elite/<br>Elite Nav | Price (£)<br>exc. VAT | Price (£)<br>inc. VAT |
|-------------------------------------------------------|---------|---------|-------------------------|---------------------|-----------------------|-----------------------|
|                                                       | •       | •       | •                       | •                   |                       |                       |
| bolsters                                              | •       | •       |                         |                     |                       |                       |
| outer side bolsters                                   |         |         |                         |                     |                       |                       |
| y electrical) • Head restraint<br>outer side bolsters |         |         | Ο                       | Ο                   | 354.17                | 425.00                |
| sters • Jet black stitching                           |         |         | 0                       | 0                   | 1,404.17              | 1,685.00              |
|                                                       |         |         |                         |                     |                       |                       |



## **HEATING AND VENTILATION**

#### Air conditioning

• Air recirculation facility • Cabin particular filter – removes dust, airborne particles and pollen. • Multi-

#### Electronic climate control with air conditioning

- Dual-zone control allows different temperature settings for driver and front passenger Advanced
- Charcoal filter removes dust, airborne particles, pollen and unpleasant odours
   Automatic air direc
- Illuminated controls

#### Winter Pack

• Heated front seats • Electrically heated leather-covered steering wheel

## **INTERIOR CONVENIENCE**

12-volt power outlet behind front seats – Fitted in conjunction with ergonomic active front seats. Not

Front and rear floor mats (front Griffin-branded)

#### Versatility Pack

• Sliding 60/40 rear seat base • Centre rear seat armrest allowing access to luggage compartment

• Adjustable rear seat backrest • 60/40 split-folding rear seat back • Centre rear seat head restraint


## **INTERIOR STORAGE**

• Storage pocket on front seat backs

• Flex Floor with under-floor divider

|                                                                                                   | Griffin | SRi Nav | Business<br>Edition Nav | Elite/<br>Elite Nav | Price (£)<br>exc. VAT | Price (£<br>inc. VA |
|---------------------------------------------------------------------------------------------------|---------|---------|-------------------------|---------------------|-----------------------|---------------------|
| i-speed fan • Illuminated controls                                                                | •       | •       |                         |                     |                       |                     |
| d predictive logic control system using a sun sensor<br>ection and fan speed with manual override |         |         | •                       | •                   |                       |                     |
|                                                                                                   |         |         | 0                       | 0                   | 295.83                | 355.00              |
|                                                                                                   |         |         |                         |                     |                       |                     |
| t available separately.                                                                           |         |         |                         |                     |                       |                     |
|                                                                                                   |         |         |                         |                     |                       |                     |
|                                                                                                   |         |         | 0                       | 0                   | 312.50                | 375.00              |

|  | 0 | 0 | 62.50 | 75.00 |
|--|---|---|-------|-------|



## INTERIOR LIGHTING

#### **Premium lighting**

• Ambient facia/centre console downlighter • Ambient LED lighting in front doors, facia and gear shift

## **EXTERIOR LIGHTING**

#### LED headlights

Front fog lights

## **EXTERIOR CONVENIENCE**

#### Sight and Light Pack

• Automatically dimming anti-dazzle rear-view mirror • Rain-sensitive windscreen wipers • Tunnel de

• Driver's and front passenger's illuminated vanity mirrors with flip-up cover • Rear reading lights

Heated windscreen (operated by heated rear window button)

Roof rails, silver-effect

## **EXTERIOR STYLING**


#### Body styling

- Alloy-effect protective front and rear skid plates
- Chrome-effect side window trim

#### Windows

• Dark-tinted rear windows

|                                         | Griffin | SRi Nav  | Business<br>Edition Nav | Elite/<br>Elite Nav | Price (£)<br>exc. VAT | Price (£<br>inc. VA |
|-----------------------------------------|---------|----------|-------------------------|---------------------|-----------------------|---------------------|
| ft surround • Front map reading lights  |         |          | •                       | •                   |                       |                     |
|                                         |         | <u> </u> | 1                       | <u> </u>            | <u> </u>              |                     |
|                                         |         |          |                         |                     |                       |                     |
|                                         |         |          |                         | •                   |                       |                     |
|                                         |         |          |                         |                     |                       |                     |
| etection for automatic lighting control |         |          | •                       | •                   |                       |                     |
|                                         |         |          | 0                       | 0                   | 133.33                | 160.00              |
|                                         |         |          | 0                       | 0                   | 125.00                | 150.00              |
|                                         |         |          |                         |                     |                       |                     |
|                                         | •       | •        | •                       | •                   |                       |                     |
|                                         |         |          |                         |                     |                       |                     |
|                                         |         |          |                         |                     |                       |                     |
|                                         |         |          |                         |                     |                       |                     |



# **EXTERIOR COLOURS**



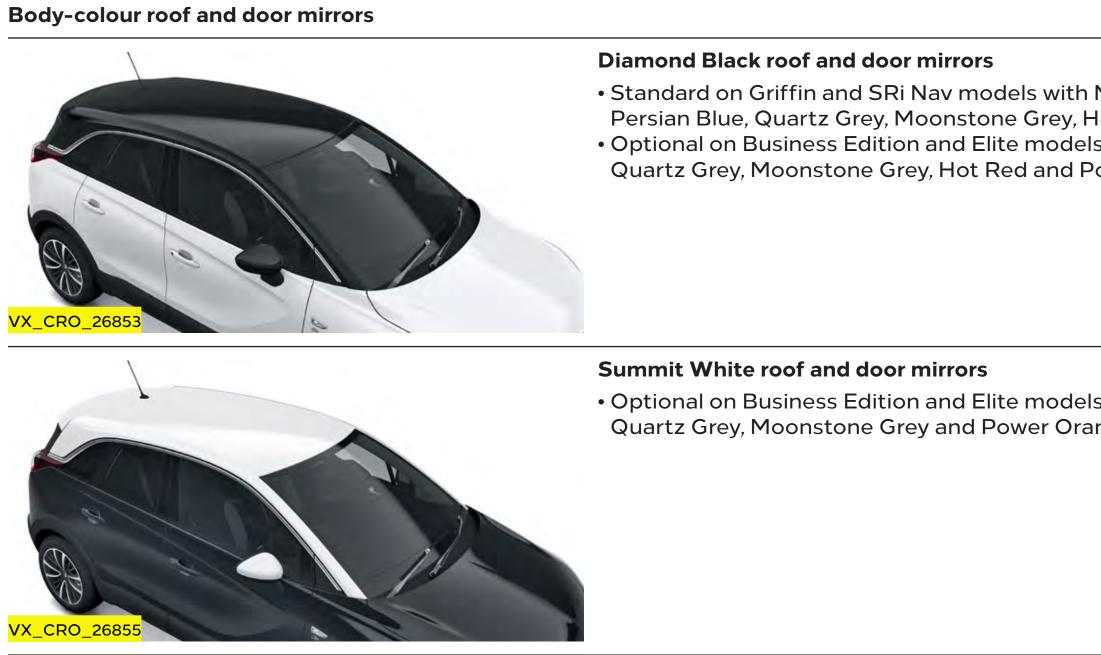
The colours reproduced may vary slightly from the actual paint colour. As a result they should be used as a guide only. Your Vauxhall Retailer has a comprehensive display of our paint samples.

• = Standard equipment. O = Optional at extra cost.

|                        |                         | Griffin | SRi Nav | Business<br>Edition Nav | Elite/<br>Elite Nav | Price (£)<br>exc. VAT | Price (£<br>inc. VA |
|------------------------|-------------------------|---------|---------|-------------------------|---------------------|-----------------------|---------------------|
|                        |                         | •       | •       | •                       | •                   |                       |                     |
|                        |                         | Ο       | 0       | 0                       | 0                   | 266.67                | 320.00              |
| _GDS                   | Persian Blue metallic   | 0       | 0       | 0                       | 0                   | 458.33                | 550.00              |
| i <mark>rey_G4o</mark> | Moonstone Grey metallic |         |         |                         |                     |                       |                     |
|                        | Hot Red Premium         | 0       | 0       | 0                       | 0                   | 541.67                | 650.00              |



# **ROOF AND DOOR MIRROR COLOURS**



The colours reproduced may vary slightly from the actual paint colour. As a result they should be used as a guide only. Your Vauxhall Retailer has a comprehensive display of our paint samples.

• = Standard equipment.  $\bigcirc$  = Optional at extra cost. N/C = No-cost option.

|                                                                                                                                                                 | Griffin | SRi Nav | Business<br>Edition Nav | Elite/<br>Elite Nav | Price (£)<br>exc. VAT | Price (£)<br>inc. VAT |
|-----------------------------------------------------------------------------------------------------------------------------------------------------------------|---------|---------|-------------------------|---------------------|-----------------------|-----------------------|
|                                                                                                                                                                 | N/C     | N/C     |                         |                     |                       |                       |
| h Navy Blue, Diamond Black, Summit White,<br>Hot Red and Power Orange exterior colours<br>els with Summit White, Persian Blue,<br>Power Orange exterior colours |         |         | Ο                       | Ο                   | 333.33                | 400.00                |
| els with Navy Blue, Diamond Black, Persian Blue,<br>range exterior colours                                                                                      |         |         | Ο                       | Ο                   | 333.33                | 400.00                |



# WHEELS AND TYRES

16-inch steel emergency spare wheel (in lieu of emergency tyre inflation kit).



- 17-inch diamond-cut Titan Gloss multi-spoke alloy wheels
- 215/50 R 17 tyres
- Emergency tyre inflation kit (in lieu of spare wheel)



- 16-inch silver four twin-spoke alloy wheels
- 195/60 R 16 ultra low rolling resistance tyres
- Emergency tyre inflation kit (in lieu of spare wheel)



- 17-inch diamond-cut Technical Grey multi-spoke alloy wheels
- 215/50 R 17 tyres
- Emergency tyre inflation kit (in lieu of spare wheel)



- 17-inch silver-effect twin-spoke alloy wheels
- 215/50 R 17 tyres
- Emergency tyre inflation kit (in lieu of spare wheel)

| Griffin | SRi Nav | Business<br>Edition Nav | Elite/<br>Elite Nav | Price (£)<br>exc. VAT | Price (£)<br>inc. VAT |
|---------|---------|-------------------------|---------------------|-----------------------|-----------------------|
| 0       | 0       | 0                       | 0                   | 100.00                | 120.00                |
| •       |         |                         |                     |                       |                       |
|         |         |                         |                     |                       |                       |
|         |         |                         | •                   |                       |                       |
|         |         | Ο                       |                     | 333.33                | 400.00                |



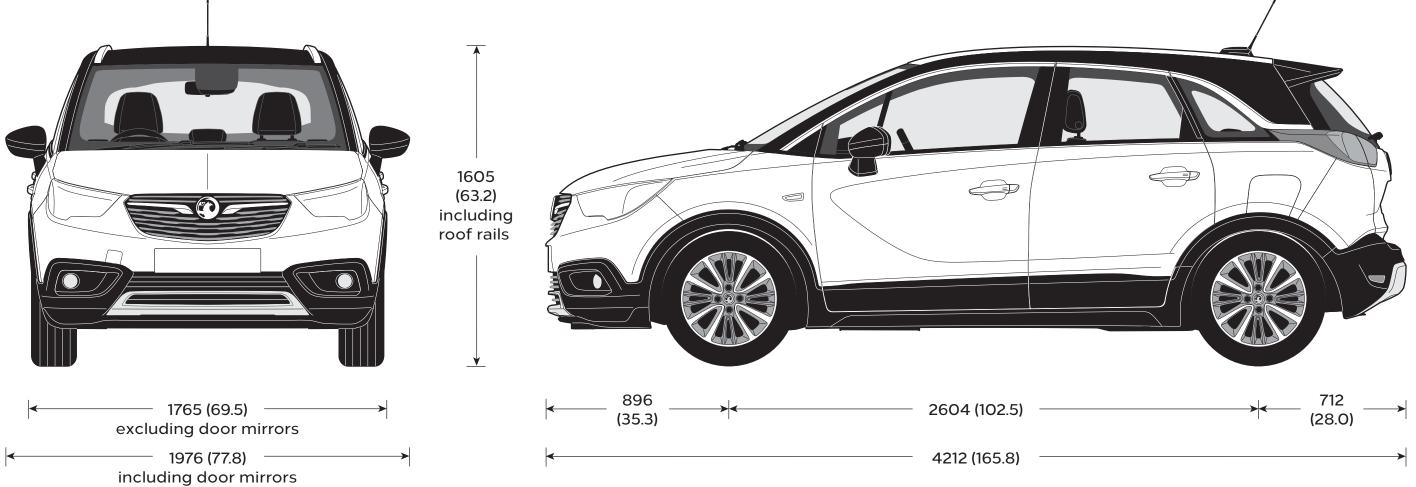
# PERFORMANCE, FUEL ECONOMY AND EMISSIONS

|                          |                        | rmance<br>urer's figures)     | Fuel economy<br>mpg (litres/100km) <sup>#</sup> |                        | CO₂ emissions<br>g/km <sup>#</sup> |                  | Vehicle<br>Excise Duty* |                  | BiK rates from        |
|--------------------------|------------------------|-------------------------------|-------------------------------------------------|------------------------|------------------------------------|------------------|-------------------------|------------------|-----------------------|
|                          | Maximum<br>speed (mph) | Acceleration<br>0-60mph (sec) | Combined<br>Low                                 | Combined<br>High       | Combined<br>Low                    | Combined<br>High | First year<br>rate      | Standard<br>rate | – 2020/21<br>tax year |
| 1.2 (83PS)               | 106                    | 13.6                          | 42.8 (6.6)                                      | 47.1 (6.0)             | 141                                | 148              | £215                    | £145             | 31%                   |
| 1.2 (110PS) Turbo        | 116                    | 10.2                          | 44.8 (6.3)                                      | 47.1 (6.0)             | 139                                | 147              | £215                    | £145             | 30%                   |
| 1.2 (130PS) Turbo        | 125                    | 9.3                           | 44.8 (6.3)                                      | 47.9 (5.9)             | 136                                | 143              | £215                    | £145             | 30%                   |
| 1.2 (130PS) Turbo auto   | 123                    | 9.5                           | 42.2 (6.7)                                      | 44.1 (6.4)             | 146                                | 152              | £215                    | £145             | 32%                   |
| 1.5 (110PS) Turbo D      | 111                    | 11                            | tba                                             | tba                    | tba                                | tba              | £215**                  | £145             | tba                   |
| 1.5 (120PS) Turbo D auto | 114                    | 10.8                          | 52.2 (5.4) <sup>†</sup>                         | 55.4(5.1) <sup>†</sup> | 136†                               | 141 <sup>†</sup> | £215                    | £145             | 30%                   |
|                          | ·                      |                               |                                                 |                        |                                    |                  |                         |                  |                       |

<sup>#</sup>Figures shown are for comparison purposes and should only be compared to the fuel consumption and CO<sub>2</sub> values of other cars tested to the same technical standard. The fuel consumption achieved, and CO<sub>2</sub> produced, in real world conditions will depend upon a number of factors including, but not limited to: the accessories fitted (pre and post registration); variations in weather; driving styles and vehicle load. The WLTP (Worldwide Harmonised Light Vehicles Test Procedure) is used to measure fuel consumption and CO<sub>2</sub> figures. The CO<sub>2</sub> figures display a range to reflect the highest value for the highest emitting version with all available options added, through to a minimum value to represent the lowest emitting version in standard specification.

# DIMENSIONS

| Loadspace Dimensions                                                    |             |
|-------------------------------------------------------------------------|-------------|
| Maximum length (behind rear seats)                                      | 793 (31.2)  |
| Maximum length (rear seats folded)                                      | 1483 (58.4) |
| Maximum width                                                           | 1000 (39.4) |
| Width between wheel arches                                              | 947 (37.3)  |
| Maximum height                                                          | 894 (35.2)  |
| Luggage Capacities* litres (cu.ft.)                                     |             |
| Rear seats up (under luggage compartment cover)                         | 410 (14.5)  |
| Rear seats up with optional sliding rear seats in forward-most position | 520 (18.4)  |
| Rear seats folded (to upper edge of front seat back)                    | 810 (28.6)  |
| Rear seats folded (to roof)                                             | 1255 (44.3) |





# SPECIFICATIONS

#### Transmission

Five-speed manual gearbox: Petrol engines: 1.2 (83PS)

Six-speed manual gearbox: Petrol engines: 1.2 (110/130PS) Turbo models Diesel engines: 1.5 (102PS) Turbo D models

Six-speed automatic transmission:

Petrol engines: 1.2 (130PS) Turbo models Diesel engines: 1.5 (120PS) Turbo D models

#### Steering

- Speed-sensitive electric power-assisted steering
- Turning circle (wall-to-wall): 11.21m (36.7ft)

#### **Suspension**

Front: Independent. Decoupled MacPherson struts with gas-pressure dampers and coil springs. Anti-roll bar.

Rear: Compound crank with coil springs and gas-pressure dampers.

#### **Braking and stability**

- Switchable Electronic Stability Programme (ESP)
- Anti-lock Braking System (ABS)
- Corner stability control
- Traction control
- Hill start assist
- Engine drag torque control
- Hydraulic brake assist
- Hydraulic brake boost
- Electronic brakeforce distribution

1.2 (81PS)/1.5 (102PS) Turbo D models

Front ventilated discs: 266mm diameter Rear discs: 249mm diameter

1.2 (110PS) Turbo/1.2 (130PS) Turbo

Front ventilated discs: 283mm diameter Rear discs: 249mm diameter

#### **Fuel tank capacity**

• 45 litres (9.9 gallons)

#### Adblue tank capacity

• 14.8 litres (3.2 gallons)

#### Body

• Aerodynamic drag co-efficient: Cd 0.31

#### Start/Stop technology

Crossland X's Start/Stop system, fitted as standard to all models, offers real benefits by improving fuel economy and reducing CO<sub>2</sub> emissions, particularly in town. It does this by automatically stopping the engine when you come to a standstill, and then restarting as yo prepare to move off.

Before automatically stopping the engine a number of system checks are carried out to ensure that it is both safe and practical to do To ensure safety, the driver must depress the clutch pedal, shift in to neutral, and then relea the clutch pedal. System checks carried out before Auto Stop activates include:

- Start/Stop system is not manually deactivat via the facia button
- Sufficient brake vacuum is available to prevent the car rolling down an incline
- Battery is in good condition and charged
- Outside air temperature and engine temperature are above specified minima
- Electronic climate control (where fitted) is not in maximum heating or maximum cooling mode
- Self-cleaning function of the diesel particulate filter is not active

If all of these conditions are satisfied then the vehicle will Auto Stop.

When you are ready to pull away from standstill, Auto Restart is activated by depressing the clutch pedal.

Whilst at a standstill the vehicle is continually monitored. If necessary, the engine will automatically be restarted. Conditions that would initiate an Auto Restart include:

- Low battery level
- Brake vacuum below specified minimum
- Start/Stop system is manually deactivated
- Stationary for 5.5 minutes

#### Weights and Towing Data kg

|                          | Gross vehicle weight | Maximum towing<br>weights<br>Trailer with brakes<br>(without brakes) |
|--------------------------|----------------------|----------------------------------------------------------------------|
| 1.2 (83PS)               | 1690                 | 650 (560)                                                            |
| 1.2 (110PS) Turbo        | 1770                 | 840 (600)                                                            |
| 1.2 (110PS) Turbo auto   | 1805                 | 840 (600)                                                            |
| 1.2 (130PS) Turbo        | 1790                 | 840 (620)                                                            |
| 1.2 (130PS) Turbo auto   | 1835                 | 840 (600)                                                            |
| 1.5 (110PS) Turbo D      | 1820                 | 840 (620)                                                            |
| 1.5 (120PS) Turbo D auto | 1855                 | 870 (650)                                                            |

Gross vehicle weight is the total permissible weight of the vehicle including passengers and their luggage. The maximum roof rack loading should not exceed 75kg on all models. The maximum towing weights are based on the ability of the car, with two occupants of 75kg each, to restart on a 12% gradient, which is approximately 1 in 8.3, at sea level. The permitted trailer load applies up to the specified incline and up to an altitude of 1000 metres above sea level. The permissible gross train weight decreases by 10% for every 1000 metres of additional altitude. Any extra weight, such as luggage or additional passengers, should be deducted from the maximum towing weight. With a trailer fully loaded, maximum noseweight should not exceed 75kg. Always fit Vauxhall towing attachments and accessories available from your Vauxhall Retailer. They are designed specifically for Vauxhall models and carry a 12-month guarantee. During trailer towing do not exceed a maximum speed of 60mph. This speed limit is also applicable in countries with higher permitted speeds for trailer-vehicle combinations. Pay attention to the local speed limits. For trailers with low driving stability and caravans the use of an oscillation damper is strongly recommended.



# **PETROL ENGINES**

| Engine                | 1.2 (83PS) with Start/Stop                                                                          | 1.2 (110PS) Turbo with Start/Stop                                | 1.2 (130PS) Turbo with Start/Stop                                |  |
|-----------------------|-----------------------------------------------------------------------------------------------------|------------------------------------------------------------------|------------------------------------------------------------------|--|
| Capacity              | 1199сс                                                                                              | 1199cc                                                           | 1199сс                                                           |  |
| Maximum power         | 83PS (61kW) @ 5750rpm                                                                               | 110PS (81kW) @ 5500rpm                                           | 130PS (96kW) @ 5500rpm                                           |  |
| Maximum torque        | 118Nm (87 lb.ft.) @ 2750rpm                                                                         | 205Nm (151 lb.ft.) @ 1500rpm                                     | 230Nm (169 lb.ft.) @ 1750rpm                                     |  |
| Configuration         | 3 cylinders, 4 valves per cylinder,<br>double overhead camshafts                                    | 3 cylinders, 4 valves per cylinder,<br>double overhead camshafts | 3 cylinders, 4 valves per cylinder,<br>double overhead camshafts |  |
| Fuel/induction system | Naturally aspirated with Variable Valve Timing.<br>Multi-point sequential electronic fuel injection | Turbocharger. Variable Valve Timing.<br>Direct fuel injection    | Turbocharger. Variable Valve Timing.<br>Direct fuel injection    |  |
| Emission compliance   | Euro 6d                                                                                             | Euro 6d<br>Gasoline Particulate Filter                           | Euro 6d<br>Gasoline Particulate Filter                           |  |
| Service interval      | 16,000 miles or 1 year (whichever occurs sooner)                                                    | 16,000 miles or 1 year (whichever occurs sooner)                 | 16,000 miles or 1 year (whichever occurs sooner)                 |  |

# **DIESEL ENGINES**

| Engine                | 1.5 (110PS) Turbo D with Start/Stop*                              | 1.5 (120PS) Turbo D with Start/Stop                              |
|-----------------------|-------------------------------------------------------------------|------------------------------------------------------------------|
| Capacity              | 1499сс                                                            | 1499cc                                                           |
| Maximum power         | 110PS (81kW) @ 3750rpm*                                           | 120PS (88kW) @ 3750rpm                                           |
| Maximum torque        | 250Nm (184 lb.ft.) @ 1750rpm*                                     | 300Nm (221 lb.ft.) @ 1750rpm                                     |
| Configuration         | 4 cylinders, 4 valves per cylinder,<br>double overhead camshafts* | 4 cylinders, 4 valves per cylinder,<br>double overhead camshafts |
| Fuel/induction system | Turbocharger.<br>Direct fuel injection                            | Turbocharger.<br>Direct fuel injection                           |
| Emission compliance   | Euro 6d<br>Diesel Particulate Filter                              | Euro 6d<br>Diesel Particulate Filter                             |
| Service interval      | 20,000 miles or 1 year (whichever occurs sooner)                  | 20,000 miles or 1 year (whichever occurs sooner)                 |

# ACCESSORIES

#### CHILD SEATS<sup>1</sup>

Total (inc. VAT)

| BABY-SAFE <sup>2</sup> – 0-13kg/birth to 15 months   | £152 |
|------------------------------------------------------|------|
| – ISOFIX base                                        | £263 |
| DUO ISOFIX <sup>2</sup> – 9-18kg/9 months to 4 years |      |
| with top tether kit                                  | £402 |
| KID <sup>2</sup> – 15-36kg or 4 to 12 years          | £182 |

#### SAFETY

| £353 |
|------|
| £317 |
|      |
| £30  |
| £12  |
| £20  |
| £15  |
| £9   |
| £39  |
|      |
| £22  |
| £32  |
| £34  |
| £77  |
|      |

FlexConnect iPad Mini cradle

FlexConnect iPad (1-4) cradle

FlexConnect iPad Air cradle

FlexConnect Samsung Galaxy cradle

| PRACTICAL                           | Total (inc. VAT) | TRANSPORT SYSTEMS                                | Total (inc. VAT) | STYLING                      | Total (inc. VA  |
|-------------------------------------|------------------|--------------------------------------------------|------------------|------------------------------|-----------------|
| Spare bulb kit⁴                     | £39              | For roof rails                                   | £197             | Door sill plates             | £4              |
| Stretch tow rope – 3 tonne          | £36              | Without roof rails                               | £208             | Illuminated door sill plates | £1              |
| Smoker pack                         | £46              | Roof carriers (requires base carrier)            |                  | Stainless steel pedal covers |                 |
| Privacy shades - rear and rear side | windows £104     | Bike roof carrier – Thule Freeride 532           | £78              | – manual                     | £1              |
| Side steps                          | £521             | Surf board roof carrier – Thule 833              | £82              | – automatic                  | £1 <sup>°</sup> |
| PROTECTION                          |                  | Kayak roof carrier – Thule 837                   | £172             |                              |                 |
| Rubber floor mats – set of four     | £60              | Ski roof carrier (up to 4 pairs)<br>– Thule 7324 | <b>C1C1</b>      |                              |                 |
| Velour floor mats – set of four     | £58              | Ski roof carrier (up to 6 pairs)                 | £161             |                              |                 |
| Economy floor mats – set of four    | £46              | – Thule 7326                                     | £190             |                              |                 |
| Cargo liner⁵                        | £78              | Hard shell roof boxes (requires base of          |                  |                              |                 |
| Cargo net – vertical                | £276             | Thule Ocean 80                                   |                  |                              |                 |
| Dog guard                           | £184             | (320 litre/1330 x 860 x 370mm)                   | £154             |                              |                 |
| Splash guards – front and rear      | £118             | Thule Ocean 200                                  | 2101             |                              |                 |
| Load compartment mat                | £54              | (450 litre/1750 x 820 x 450mm)                   | £323             |                              |                 |
|                                     |                  | Thule Motion 800                                 |                  |                              |                 |
|                                     |                  | (460 litre/2050 x 840 x 450mm)                   | from £463        |                              |                 |
|                                     |                  | Thule Touring 200                                |                  |                              |                 |
|                                     |                  | (400 litre/1750 x 820 x 450mm)                   | £338             |                              |                 |
|                                     |                  | Thule Touring 700                                |                  |                              |                 |
|                                     |                  | (430 litre/2320 x 700 x 420mm)                   | £384             |                              |                 |
|                                     |                  | Tow bar carrier system                           |                  |                              |                 |
|                                     |                  | Fixed tow bar <sup>6</sup>                       | from £508        |                              |                 |
|                                     |                  | Detachable tow bar <sup>6</sup>                  | from £673        |                              |                 |

Please note: Prices shown are fully fitted and painted, where applicable and include VAT. Please check with your local Vauxhall Retailer for details. It is advisable to ensure your insurance policy is adequate to cover additional fitted accessories. Prices correct at time of publication.

<sup>5</sup>For vehicles without spare wheel. <sup>6</sup>Available with 7 pin, 13 pin and 12S electrics. Please consult your Vauxhall Retailer for details.

£109

£118

£117

£107



# COMPANY CAR DRIVER AND FLEET INFORMATION

#### High spec, low P11D

As a business and company car driver, you'll find all of our models are seriously fit for fleet; we're talking very low P11D values, generous standard specification and high-tech engines designed for great fuel economy and low emissions - and that's just to get you started.

To get access to even more spec as standard, simply take a step up in the range – low P11D values will continue to apply.

Drivers and businesses all have unique requirements and by taking advantage of low whole-life costs and low company car driver taxation you can get in the driving seat with the spec to suit.

#### **Company Car Driver Free 3 Day Test Drive**

Our free\* 3 Day Test Drive programme is open to all Company Car Drivers which allows you to choose any model in the current Vauxhall lineup (exclusions apply). With full insurance cover provided, it gives you a meaningful length of time to make an informed decision about your next company car.

Search Vauxhall 3DTD to book your FREE\* test drive or click the link the below:

#### Vauxhall 3 Day Test Drive

\*The free 3 Day Test Drive programme is open to Company Car Drivers and Fleet Decision Makers. Available for UK Mainland only. Terms and conditions apply. Full terms and conditions can be found at vauxhallfleet.co.uk/testdrive/index/terms.

| <b>Benefit in kind company car taxation</b> **<br>The car benefit charge will be the car's list<br>price (including VAT, options and accessories<br>fitted, delivery to Retailer and number plates,<br>but excluding Vehicle Excise Duty and new<br>vehicle first registration fee) multiplied by the<br>percentage charge for the $CO_2$ emissions band in<br>which the car falls (see table opposite). Multiply<br>this figure by your personal income tax rate<br>(20% <sup>†</sup> for Basic Rate, 40% <sup>†</sup> for Higher Rate) to<br>calculate your annual benefit in kind tax liability. |                        | CO₂                                    | Percentage of cars<br>price to be taxed         |                                |
|-----------------------------------------------------------------------------------------------------------------------------------------------------------------------------------------------------------------------------------------------------------------------------------------------------------------------------------------------------------------------------------------------------------------------------------------------------------------------------------------------------------------------------------------------------------------------------------------------------|------------------------|----------------------------------------|-------------------------------------------------|--------------------------------|
|                                                                                                                                                                                                                                                                                                                                                                                                                                                                                                                                                                                                     |                        | emissions<br>in grams<br>per kilometre | Non-Diesel <sup>††</sup><br>2020-21<br>tax year | Diesel‡<br>2020-21<br>tax year |
|                                                                                                                                                                                                                                                                                                                                                                                                                                                                                                                                                                                                     |                        | Up to 50                               | 12%                                             | -                              |
|                                                                                                                                                                                                                                                                                                                                                                                                                                                                                                                                                                                                     |                        | 51-54                                  | 13%                                             | _                              |
|                                                                                                                                                                                                                                                                                                                                                                                                                                                                                                                                                                                                     |                        | 55-59                                  | 14%                                             | _                              |
|                                                                                                                                                                                                                                                                                                                                                                                                                                                                                                                                                                                                     |                        | 60-64                                  | 15%                                             | _                              |
| Example:                                                                                                                                                                                                                                                                                                                                                                                                                                                                                                                                                                                            |                        |                                        |                                                 |                                |
| Crossland X Business Edition Nav 1.5 (110)                                                                                                                                                                                                                                                                                                                                                                                                                                                                                                                                                          | PS)                    | 65-69                                  | 16%                                             | _                              |
| <b>Turbo D (CO₂ emissions tba)</b><br>On-the-road RRP                                                                                                                                                                                                                                                                                                                                                                                                                                                                                                                                               | £21,490.00             | 70-74                                  | 17%                                             | -                              |
| Deduct: Vehicle Excise Duty                                                                                                                                                                                                                                                                                                                                                                                                                                                                                                                                                                         | (£215.00) <sup>#</sup> | 75-79                                  | 18%                                             | 22%                            |
| New vehicle first registration fee                                                                                                                                                                                                                                                                                                                                                                                                                                                                                                                                                                  | (£55.00)               | 80-84                                  | 19%                                             | 23%                            |
| Effective list price                                                                                                                                                                                                                                                                                                                                                                                                                                                                                                                                                                                | £21,220.00             | 85-89                                  | 20%                                             | 24%                            |
| Add: Optional two-coat metallic paint                                                                                                                                                                                                                                                                                                                                                                                                                                                                                                                                                               | £550.00                | 90-94                                  | 21%                                             | 25%                            |
| List price for tax purposes (P11D value)                                                                                                                                                                                                                                                                                                                                                                                                                                                                                                                                                            | £21,770.00             | 95-99                                  | 22%                                             | 26%                            |
| Car benefit charge 2020–21 tax year (33%) <sup>*</sup>                                                                                                                                                                                                                                                                                                                                                                                                                                                                                                                                              |                        | 100-104                                | 23%                                             | 27%                            |
| Benefit in kind tax liability (2020–21 tax ye<br>Basic Rate (20%) tax payer                                                                                                                                                                                                                                                                                                                                                                                                                                                                                                                         | £1,437.00              |                                        |                                                 |                                |
| Higher Rate (40%) tax payer                                                                                                                                                                                                                                                                                                                                                                                                                                                                                                                                                                         | £2,874.00              | 105-109                                | 24%                                             | 28%                            |
| **Please note this Price Guide provides taxation information as a                                                                                                                                                                                                                                                                                                                                                                                                                                                                                                                                   |                        | 110–114                                | 25%                                             | 29%                            |
| guide only. Vauxhall does not provide taxation guid                                                                                                                                                                                                                                                                                                                                                                                                                                                                                                                                                 |                        | 115–119                                | 26%                                             | 30%                            |
| should always take professional advice on their own tax position.<br><sup>†</sup> Excludes residents of Scotland.                                                                                                                                                                                                                                                                                                                                                                                                                                                                                   |                        | 120-124                                | 27%                                             | 31%                            |
| <sup>#</sup> Provisional data.<br>BIK FOR SCOTTISH RESIDENTS                                                                                                                                                                                                                                                                                                                                                                                                                                                                                                                                        |                        | 125-129                                | 28%                                             | 32%                            |
| Effective 6 April 2018 the Scottish Government have<br>their own BiK taxation structure. This only applies to                                                                                                                                                                                                                                                                                                                                                                                                                                                                                       |                        | 130–134                                | 29%                                             | 33%                            |
| Car Drivers that are Scottish taxpayers. HMRC will d                                                                                                                                                                                                                                                                                                                                                                                                                                                                                                                                                | etermine               | 135–139                                | 30%                                             | 34%                            |
| whether or not an individual is a Scottish taxpayer based on where their main place of residence is.                                                                                                                                                                                                                                                                                                                                                                                                                                                                                                |                        | 140–144                                | 31%                                             | 35%                            |
| The BiK rates for Scotland are:                                                                                                                                                                                                                                                                                                                                                                                                                                                                                                                                                                     |                        | 145–149                                | 32%                                             | 36%                            |
| Over £12,500-£14,549 Starter Rate 19%<br>Over £14,549-£24,994 Basic Rate 20%                                                                                                                                                                                                                                                                                                                                                                                                                                                                                                                        |                        | 150-154                                | 33%                                             | 37%                            |
| <ul> <li>Over £24,994-£43,430 Intermediate Rate 21%</li> <li>Over £43,430-£150,000 Higher Rate 41%</li> <li>Above £150,000 Top Rate 46%</li> </ul>                                                                                                                                                                                                                                                                                                                                                                                                                                                  |                        | 155–159                                | 34%                                             | 37%                            |
|                                                                                                                                                                                                                                                                                                                                                                                                                                                                                                                                                                                                     |                        | 160–164                                | 35%                                             | 37%                            |
| o.uk/fleet                                                                                                                                                                                                                                                                                                                                                                                                                                                                                                                                                                                          |                        | 165–169                                | 36%                                             | 37%                            |
|                                                                                                                                                                                                                                                                                                                                                                                                                                                                                                                                                                                                     |                        | 170+                                   | 37%                                             | 37%                            |

#### **Fleet Toolbox**

Discover the facts in our online Toolbox for both Company Car Drivers and Fleet Decision Makers. The Fleet Toolbox has a host of useful calculators, comparators, interactive listings and information. Search Vauxhall Fleet Tools or click the link below:

**Vauxhall Fleet Tool Box** 

#### **Contact Vauxhall Fleet**

Please contact one of our dedicated sales teams who will be happy to help with your particular enquiry.

#### **Company Car Drivers**

Call: 0345 111 2020 Email: company-car@vauxhallinfo.co.uk

#### Telephone lines are open

- Monday to Friday 8:00am–9:00pm
- Saturday and Sunday 9:00am–6:00pm

#### **Fleet Decision Makers**

Depending on the size of your fleet of vehicles, we have a dedicated team to handle your enquiries. The lines are open Monday to Friday excluding Bank Holidays.

#### 1–24 vehicles

Call: 0845 076 2254 (8:30am-5:00pm)

#### 25+ vehicles

Call: 0330 587 8222 (8:30am-5:00pm) Email: vauxhallfleet@vauxhall.co.uk

#### **Special Vehicles (Police, Fire and Ambulance)** Call: 01582 409999 (8:30am-5:00pm) Email: vauxhallspecialvehicles@vauxhall.co.uk

<sup>††</sup>Also applies to diesel vehicles that meet the Real Driving Emissions Step 2 (RDE2). <sup>‡</sup>Applies to vehicles that do not meet the Real Driving Emissions Step 2 (RDE2).

To calculate your own personal liability, search: Vauxhall BiK, or click the link below: Vauxhall BiK Tool

# FURTHER INFORMATION

#### **On-the-road prices**

To eliminate uncertainty about hidden costs when buying a new car, Vauxhall publishes onthe-road recommended retail prices (RRP) and these are shown in the pricing tables within this price guide. These prices include VAT, number plates and delivery to Retailer of £700.00 (including £116.67 VAT), 12 months' Government Vehicle Excise Duty (see opposite for details) and the DVLA new vehicle first registration fee of £55.00.\*

**Please note:** The on-the-road recommended retail price (RRP) does not include fuel supplied by the Retailer, motor insurance or any other goods or services supplied by agreement between the Retailer and the customer.

#### **Price protection**

Order a new Vauxhall for build in the current model year (as confirmed by your Retailer) for delivery no more than three months in advance and the price you are quoted is the price you pay. This is irrespective of any subsequent price rises between placing your order and delivery of your new car, but you must take delivery as soon as the car is available. Vauxhall Motors Limited is not liable for price adjustments caused by Government changes in the rate of VAT (currently 20%), Vehicle Excise Duty, DVLA new vehicle first registration fee or by any other applicable legislation or regulations.

#### In the event of an accident

Vauxhall Accident Management helps keep you mobile following an accident. Benefits include vehicle recovery, Vauxhall-approved repairs and contacting your insurer. For more details, visit www.vauxhall.co.uk/AccidentManagement

#### Free2Move Lease

Whether you're a big company or a small busine looking for vehicle financing, Free2Move Lease, our business finance specialists, can deliver exactly what you need.

Free2Move Lease is one of the UK's largest lease companies and is also a member of the British Vehicle Rental and Leasing Association (BVRL)

With over 60,000 vehicles in the Free2Move Lease portfolio, Free2Move Lease is able to offer competitive vehicle solutions. In addition Free2Move Lease also offer innovative connected management of servicing and maintenance.

For further information, please contact your local Vauxhall Retailer or visit www.vauxhall.co.uk/offers-finance/ business-leasing.html

#### Vehicle Excise Duty

The amount of Vehicle Excise Duty (road fund licence) payable on new cars varies depending on the level of carbon dioxide (CO<sub>2</sub>) emissions produced by the vehicle. CO<sub>2</sub> emissions are measured in grams per kilometre (g/km) travel and divided into 13 charging bands shown in the table opposite.

A 'first year rate' of Vehicle Excise Duty is payable on all new cars and in subsequent years the amount payable reverts to the 'standard rate'. From 1 April 2017 the breakpoints for each of these bands have been revised. Also, for vehicles with a list price over £40,000, including factoryfitted options, an additional £320 is payable for the first five years of standard rate payments.

|      | CO <sub>2</sub> emissions | Firster             |                     |               |
|------|---------------------------|---------------------|---------------------|---------------|
| Band | in grams<br>per kilometre | Petrol <sup>#</sup> | ear rate<br>Diesel† | Standard rate |
| А    | 0                         | £O                  | £O                  | £O            |
| В    | 1–50                      | £10                 | £25                 | £145          |
| С    | 51-75                     | £25                 | £110                | £145          |
| D    | 76-90                     | £110                | £135                | £145          |
| E    | 91–100                    | £135                | £155                | £145          |
| F    | 101–110                   | £155                | £175                | £145          |
| G    | 111–130                   | £175                | £215                | £145          |
| Н    | 131–150                   | £215                | £540                | £145          |
| I    | 151–170                   | £540                | £870                | £145          |
| J    | 171–190                   | £870                | £1,305              | £145          |
| K    | 191–225                   | £1,305              | £1,850              | £145          |
| L    | 226-255                   | £1,850              | £2,175              | £145          |
| М    | Over 255                  | £2,175              | £2,175              | £145          |

\*Correct at time of issue

<sup>#</sup>Also applies to diesel vehicles that meet the Real Driving Emissions Step 2 (RDE2).

, <sup>†</sup>Applies to vehicles that do not meet the Real Driving Emissions Step 2 (RDE2).

# FURTHER INFORMATION

#### **Customer Care Commitment**

For added peace of mind, Vauxhall has an innovative Customer Care Commitment that offers the following:

- Three-year vehicle warranty consisting of a oneyear/unlimited mileage manufacturer's warranty and a second and third year manufacturer's warranty with a 60,000 miles limitation
- Vauxhall Assistance for 12 months from first registration
- Six years' body panel anti-perforation warranty

Please note: Warranty is only available on vehicles sourced from Vauxhall Motors Limited. Terms and conditions apply – please see your Vauxhall Retailer for details.

#### Vauxhall Assistance

Vauxhall Assistance is provided automatically with every new Vauxhall for 12 months from first registration and covers everything from accident assistance, roadside recovery and 'at home' service to flat tyres. With Vauxhall Assistance help is literally just a free\* phone call away, 24 hours a day, 365 days a year!

#### Protecting the environment

Vauxhall's commitment to the environment is demonstrated by our products' many environmental awards. For even more information on Vauxhall's efforts to achieve an environmentally sustainable future, and how to dispose of your end-of-life vehicle, see www.vauxhall.co.uk/recycling

#### Vauxhall Care

This all-inclusive service package is available on Vauxhalls under 10 months old (from date of first registration).

This package offers complete peace of mind for the first 3 years of your Vauxhall's life with fixed monthly payments for the plan duration.

- 3 years' Vauxhall servicing covers first, second and third annual services. Including a brake-fluid change in the second service
- 2 years' Vauxhall Roadside Assistance – first year from us
- First years' MOT\*\* free of charge by your local Vauxhall Retailer

For full terms and conditions and to sign up, visit: vauxhall.co.uk/vauxhallcare

\*Mobile phone users will be charged at their standard tariff.

\*\*First years' MOT is not available for Northern Ireland.

<sup>†</sup>Participating Retailers only.

<sup>++</sup>Should your car need repairing following an accident we provide a courtesy car (subject to availability) for the duration of the repair. Only genuine Vauxhall parts are used. Terms and conditions apply.

<sup>‡</sup>Calls may be recorded. Vauxhall Insurance Services is a trading name of Europa Group Limited which is authorised and regulated by the Financial Conduct Authority. Europa Group Limited's Financial Services Register number 309794. Registered as a limited company in England and Wales No 03279177. Registered Office: Europa House, Midland Way, Thornbury, Bristol, BS35 2JX.

#### Vauxhall Service Club

Vauxhall Service Club is available for all Vauxhall owners, and it's free to join. Members benefit from the following:

- 15% off Vauxhall Approved Accessories
- Vauxhall's aged 2-3 Years = 15% off parts and labour
- Vauxhall's aged over 3 Years = 25% off parts and labour
- Half price MOT's (NI excluded)
- Free pre-MOT test inspection (NI only)
- Fixed price AdBlue Refills -Car = £14.99- Van = £24.99
- Access to the Vauxhall Accident Management Programme
- Online service booking available 24/7 with servicing appointments available within 3 days -**Book Online**
- Collection and delivery/onward mobility options
- Complimentary 'Wash and Vac' with all routine services<sup>†</sup>
- Vauxhall trained technicians
- Genuine Vauxhall parts
- Minimum 12 months warranty on parts and labour
- Regular newsletters with exclusive offers, discounts and competitions

Terms and conditions apply. To join visit: vauxhall.co.uk/serviceclub

#### Vauxhall Insurance with added reassurance

Comprehensive cover – Summary of benefits

- Competitive premiums
- Repairs by a Vauxhall-trained technician
- Genuine Vauxhall parts, guaranteed for five years when we repair your car within our Approved Repairer Network
- Free courtesy car as standard when using an Approved Repairer<sup>††</sup>
- 24 hour claims helpline
- Personal Accident benefit
- Cover for audio equipment
- Windscreen cover
- Call for a quote on 0330 678 1130<sup>‡</sup>

#### For more product information

For further information on the Vauxhall range or location of your nearest Vauxhall Retailer please call 0345 600 1500. Alternatively, details can be found on our website at vauxhall.co.uk



# Take the next step:



## Join us online:

## Discover the full Vauxhall range at vauxhall.co.uk >

Privacy Policy: For full details please visit vauxhall.co.uk/privacy

The invoice price, including delivery to Retailer, factory-fitted options, accessories fitted by the Retailer and number plates, is subject to VAT. Some feature descriptions in this guide may refer to, and some illustrations may show, optional equipment not included in the standard delivery. The information contained in this guide was accurate at the time of publication. We reserve the right to make changes in design and equipment. Please note that Vauxhall Retailers are not the agents of Vauxhall Motors Limited and are not authorised to bind Vauxhall Motors Limited by any specific or implied undertaking or representation. It is advisable to ensure that your motor insurance policy provides adequate cover for additional fitted options and accessories. The colours in this guide are only approximate actual colours. Illustrated optional equipment is available at extra charge. Availability, technical features and equipment provided on our vehicles can vary by model. For precise information on the equipment provided on our vehicles, please contact your local Vauxhall Retailer.

Published 2 September 2020 (Amended 6 October 2020) © 2020 Vauxhall Motors Limited Vauxhall Motors Limited, Luton LU4 9TT





