Price and Specification Guide 8 May 2024 | Model Year 2024B



# Rew Corsa

Including Electric Range

### Contents

To find the information you want use the links below to navigate around the guide:

Models

**Prices** 

Vauxhall PureSense

Vauxhall PureConnect

Comfort and convenience

Safety and security

Styling

**Exterior colours** 

Vauxhall PureEnergy

**Specifications** 

Company car information

Further information

### At Vauxhall, we believe great cars are for everyone.

We believe technology works best when it's not just smart but is also simple and intuitive. Where everyone can feel the instant excitement of electric; can keep themselves and their loved ones safer on the road; and can stay connected to the things that matter most, simply and easily. We call it Vauxhall Pure Technology. No gimmicks, nothing complicated, just technology that makes driving better, easier and more exciting, for everyone.

Our latest New Corsa Price and Spec guide outlines the Pure Technology features model by model. Together with all the essential information you need to compare Prices, Technical Information and Specification plus details of our commitment to offer the best in Customer Care.

We're delighted you're considering the purchase of a new Corsa and hope this guide will help you make the right choice.



# Design



Design Petrol.




Design Electric.





16-inch alloy wheel.



16-inch alloy wheel.

### **Standard features include:**

### **PureSense**

- LED headlights
- LED daytime running lights
- High beam assist
- Electronic parking brake (auto only)
- Lane departure warning with lane keep assist
- Speed sign recognition
- Hill start assist
- Driver drowsiness alert
- Forward collision alert
- Automatic emergency braking with pedestrian detection
- Cruise control with intelligent speed limiter
- Six airbags
- Rear parking distance sensors

### PureConnect\*

- Multimedia infotainment system
- 10-inch colour touchscreen
- AM/FM/DAB digital radio
- Bluetooth®
- Wireless Apple CarPlay/Android Auto™
- USB connection
- Vauxhall Connect
- 3.5-inch digital colour instrument cluster (Petrol only)
- 7-inch digital colour instrument cluster (Electric only)
- Six speakers

### **Comfort and convenience**

- Air conditioning (Petrol only)
- Electronic climate control (Electric only)
- Flat-bottomed leather-effect steering wheel
- 60/40 split-folding rear seats
- Rain-sensitive windscreen wipers
- Automatic lighting control
- Automatic anti-dazzle rear-view mirror
- Electrically operated front and rear windows
- Paddle shift (auto Petrol models only)
- Remote control central locking
- Emergency tyre inflation kit (in lieu of spare wheel)

### Interior

- Akoya grey fascia with high gloss black insert
- Fresez black fabric seat trim inserts
- Comfort front seats
- Driver's seat (six-way adjustable)
- Height (up/down)
- Reach (fore/aft)
- Backrest (upright/recline)
- Front passenger's seat (four-way adjustable)
- Reach (fore/aft)
- Backrest (upright/recline)

- Chrome Griffin logo
- Black vizor frame
- 16-inch grey alloy wheels with 195/55 R 16 tyres (Petrol only)
- 16-inch diamond-cut hi-gloss black alloy wheels with 195/55 R 16 tyres (Electric only)
- Black lower side window trim

### Corsa Electric YES/Corsa YES







16-inch alloy wheel.



16-inch alloy wheel (Electric only). Optional at not extra cost

### **Standard features include:**

### **PureSense**

- LED headlights
- LED daytime running lights
- High beam assist
- Electronic parking brake (auto only)
- Lane departure warning with lane keep assist
- Speed sign recognition
- Hill start assist
- Driver drowsiness alert
- Forward collision alert
- Automatic emergency braking with pedestrian detection
- Cruise control with intelligent speed limiter
- Six airbags
- Rear parking distance sensors

### PureConnect\*

- Multimedia infotainment system
- 10-inch colour touchscreen
- AM/FM/DAB digital radio
- Bluetooth®
- Wireless Apple CarPlay/Android Auto™
- USB connection
- Vauxhall Connect
- 3.5-inch digital colour instrument cluster (Petrol only)
- 7-inch digital colour instrument cluster
- Six speakers

### **Comfort and convenience**

- Air conditioning (Petrol only)
- Electronic climate control (Electric only)
- Flat-bottomed leather-effect steering wheel
- 60/40 split-folding rear seats
- Rain-sensitive windscreen wipers
- Automatic lighting control
- Automatic anti-dazzle rear-view mirror
- Electrically operated front and rear windows
- Paddle shift (auto Petrol models only)
- Remote control central locking
- Emergency tyre inflation kit (in lieu of spare wheel)

### Interior

- Akoya grey fascia with high gloss black insert
- Red banda fabric seat trim inserts
- Sports-style front seats
- Driver's seat (six-way adjustable)
- Height (up/down)
- Reach (fore/aft)
- Backrest (upright/recline)
- Front passenger's seat (four-way adjustable)
- Reach (fore/aft)
- Backrest (upright/recline)

- Black Griffin logo
- Black vizor frame
- 16-inch black alloy wheels with 195/55 R 16 tyres
- 16-inch silver bi-colour alloy wheels with 195/55 R 16 tyres (Electric only - optional, at no extra cost)
- Black lower side window trim
- Black roof
- Available paints: Record Red, Carbon Black, Graphic Grey and Artic White, at no extra cost

### GS




GS Petrol.




GS Electric.





17-inch alloy wheel (Petrol only).



17-inch alloy wheel (Electric only).

### Features over and above Design:

### **PureSense**

- LED front fog lights
- LED tail lights
- Front and rear parking distance sensors
- Sport switch (not 75PS Petrol engine)
- Rear-view camera (Petrol only)
- Panoramic rear-view camera (Electric only)
- Side blind spot alert

### PureConnect\*

- Wireless Apple CarPlay/Android Auto<sup>™</sup>
- Wireless charger for mobile devices (Electric only)
- Multimedia Navi infotainment system (Electric only)
- 10-inch colour touchscreen
- Satellite Navigation with European coverage
- 2D/3D street level mapping
- Rear USB connection
- Points-of-interest search

### **Comfort and convenience**

- Electronic climate control
- Front centre armrest with storage
- Keyless entry and start (Electric only)
- Remote control security alarm system
- Electrically adjustable/heated door mirrors
- Electrically folding door mirrors

#### Interior

- Silent black fascia with liquid palladium insert
- Banda white/marvel black fabric seat trim inserts
- Sports-style front seats

- Black Griffin logo and vizor frame
- Sports front and rear body styling
- Chrome-effect exhaust tailpipe extension (130PS Petrol models only)
- Dark-tinted rear windows
- Black roof and A-pillars
- High gloss black B-pillars
- Black headliner
- Alloy-effect sports pedals (auto only)
- 17-inch diamond-cut hi-gloss black alloy wheels with 205/45 R 17 tyres (Petrol only)
- 17-inch black alloy wheels with grey inserts and 205/45 R 17 tyres (Electric only)

### **Ultimate**




Ultimate Petrol.




Ultimate Electric.





17-inch alloy wheel.



17-inch alloy wheel.

### Features over and above GS:

### **PureSense**

- IntelliLux adaptive LED® Matrix headlights
- Enhanced automatic emergency braking
- Lane positioning assistant (auto only)
- Adaptive cruise control (auto only)
- Extended traffic sign recognition

### PureConnect\*

- Multimedia Navi infotainment system
- Satellite Navigation with European coverage
- Wireless Apple CarPlay/Android Auto™
- 2D/3D street level mapping
- Rear USB connection
- Points-of-interest search

### **Comfort and convenience**

- Heated steering wheel
- Driver's seat with massage function and lumbar support

### **Interior**

- Alcantara seat trim inserts
- Heated comfort front seats
- Front passenger's seat (six-way manual adjustable)

- Ultimate badging and sill plates
- 17-inch diamond-cut hi-gloss black alloy wheels with 205/45 R 17 tyres (Petrol only)
- 17-inch black alloy wheels with grey inserts and 205/45 R 17 tyres (Electric only)

# **Prices**

Electric	LCDV code	Price (£)	VAT (£)	Total (£)	On-the-road RRP (£)	Financial year 2023/24 BiK 20% (£)	WLTP combined CO₂ (g/km) - LCDV code	Insurance groups
Design				-			-	
Electric Propulsion (136PS) auto	1GJOA5HESFTOA0G6	26,241.67	5,248.33	31,490.00	32,445.00	10.80	0	28D
Corsa Electric YES								
Electric Propulsion (136PS) auto	1GJOA5HESFT02CG4	21,616.67	4,323.33	25,940.00	26,895.00	8.95	0	30D
GS								
Electric Propulsion (136PS) auto	1GJOA5TESFT0A0G6	27,604.17	5,520.83	33,125.00	34,080.00	11.34	0	26E
Electric Propulsion (156PS) auto – Long Range	1GJOA5TZIFTOA0G6	28,766.67	5,753.33	34,520.00	35,475.00	11.81	0	28E
Ultimate								
Electric Propulsion (136PS) auto	1GJOA5TESFT040G6	30,195.83	6,039.17	36,235.00	37,190.00	12.38	0	28E
Electric Propulsion (156PS) auto – Long Range	1GJOA5TZIFT040G6	31,358.33	6,271.67	37,630.00	38,585.00	12.84	0	27E

### WLTP combined CO<sub>2</sub> (g/km) figures are based on a configured vehicle as per LCDV code for UK with no options fitted.

"Provisional fuel consumption and CO<sub>2</sub> figures are determined according to the WLTP test cycle. CO<sub>2</sub> figures, BiK values and RRP pricing shown above are for a standard vehicle without any additional optional equipment. CO<sub>2</sub> figures are used to calculate Vehicle Excise Duty (VED) for the first registration of the vehicle and BiK. The addition of optional extras could increase the certified CO<sub>2</sub> emission output. This in turn may affect the amount of VED payable upon registration, and, for company car drivers, the P11D value and the amount of Benefit in Kind (BiK) tax payable. Figures shown are for comparison purposes and should only be compared to the fuel consumption and CO<sub>2</sub> values of other cars tested to the same technical standard. The fuel consumption and CO<sub>2</sub> produced, in real world conditions will depend upon a number of factors including, but not limited to: the accessories fitted (pre and post registration); variations in weather; driving styles and vehicle load. The WLTP (Worldwide Harmonised Light Vehicles Test Procedure) is used to measure fuel consumption and CO<sub>2</sub> figures. Full data relating to WLTP test cycles can be found at: www.vauxhall.co.uk/wltp

Please note: On-the-road recommended retail prices (RRP) include number plates and delivery to Retailer of £900.00 (including £150.00 VAT), 12 months' Vehicle Excise Duty and new vehicle first registration fee of £55.00. Excludes fuel and insurance. Company Car Benefit in Kind (BiK) rates are monthly based on the standard paint price.

### **Prices**

Petrol	LCDV code	Price (£)	VAT (£)	Total (£)	On-the-road RRP (£)	Financial year 2023/24 BiK 20% (£)	WLTP combined CO₂ (g/km) <sup>#</sup> - LCDV code	Insurance groups
Design			'					
1.2 (75PS)	1GJOA5HJUJT0A0G4	15,383.33	3,076.67	18,460.00	19,635.00	93.57	121	12E
1.2 (100PS) Turbo	1GJOA5HL6KT0A0G4	16,133.33	3,226.67	19,360.00	20,535.00	94.55	117	20D
1.2 (100PS) Turbo auto	1GJOA5HL81T0A0G4	17,575.00	3,515.00	21,090.00	22,265.00	109.95	125	19D
1.2 (100PS) Turbo Hybrid e-DCT6 auto	1GJOA5HJGWT0A0G4	18,133.33	3,626.67	21,760.00	22,900.00	94.42	102	20D
Corsa YES								
1.2 (100PS) Turbo	1GJOA5HL6KT02CG4	14,441.67	2,888.33	17,330.00	18,505.00	85.07	117	22D
GS								
1.2 (75PS)	1GJOA5TJUJT0A0G4	17,366.67	3,473.33	20,840.00	22,015.00	105.08	123	12E
1.2 (100PS) Turbo	1GJOA5TL6KT0A0G4	18,116.67	3,623.33	21,740.00	22,915.00	109.43	120	19E
1.2 (100PS) Turbo Hybrid e-DCT6 auto	1GJOA5TJGWT0A0G4	20,116.67	4,023.33	24,140.00	25,615.00	126.70	104	23E
1.2 (130PS) Turbo auto	1GJOA5TM61T0A0G4	20,366.67	4,073.33	24,440.00	25,280.00	104.33	127	19E
1.2 (136PS) Turbo Hybrid e-DCT6 auto	1GJOA5TJHWT0A0G4	20,925.00	4,185.00	25,110.00	26,250.00	112.71	106	25E
Ultimate								
1.2 (100PS) Turbo	1GJOA5TL6KT040G4	20,433.33	4,086.67	24,520.00	25,695.00	122.86	120	19E
1.2 (130PS) Turbo auto	1GJOA5TM61T040G4	22,683.33	4,536.67	27,220.00	28,395.00	140.60	127	23E
1.2 (136PS) Turbo Hybrid e-DCT6 auto	1GJOA5TJHWT040G4	23,241.67	4,648.33	27,890.00	29,030.00	124.76	106	26E

### WLTP combined CO<sub>2</sub> (g/km) figures are based on a configured vehicle as per LCDV code for UK with no options fitted.

"Provisional fuel consumption and CO<sub>2</sub> figures are determined according to the WLTP test cycle. CO<sub>2</sub> figures, BiK values and RRP pricing shown above are for a standard vehicle without any additional optional equipment. CO<sub>2</sub> figures are used to calculate Vehicle Excise Duty (VED) for the first registration of the vehicle and BiK. The addition of optional extras could increase the certified CO<sub>2</sub> emission output. This in turn may affect the amount of VED payable upon registration, and, for company car drivers, the P11D value and the amount of Benefit in Kind (BiK) tax payable. Figures shown are for comparison purposes and should only be compared to the fuel consumption and CO<sub>2</sub> values of other cars tested to the same technical standard. The fuel consumption achieved, and CO<sub>2</sub> produced, in real world conditions will depend upon a number of factors including, but not limited to: the accessories fitted (pre and post registration); variations in weather; driving styles and vehicle load. The WLTP (Worldwide Harmonised Light Vehicles Test Procedure) is used to measure fuel consumption and CO<sub>2</sub> figures. Full data relating to WLTP test cycles can be found at: www.vauxhall.co.uk/wltp

Please note: On-the-road recommended retail prices (RRP) include number plates and delivery to Retailer of £900.00 (including £150.00 VAT), 12 months' Vehicle Excise Duty and new vehicle first registration fee of £55.00. Excludes fuel and insurance. Company Car Benefit in Kind (BiK) rates are monthly based on the standard paint price.

# **PureSense**

Model specific features	Design	Design Electric	Corsa YES	Corsa Electric YES	GS	GS Electric	Ultimate	Ultimate Electric
Driver assistance								'
Cruise control with intelligent speed limiter	•	•	•	•	•			•
Front camera system – Forward collision alert/Automatic emergency braking with pedestrian detection/Lane departure warning with lane keep assist/Speed sign recognition			•					
Driver drowsiness alert		•			•			
Electronic parking brake	auto only	•			auto only			
Rear parking distance sensors	•	•		•				
Front and rear parking distance sensors								•
Rear-view camera (130°)					•			
Panoramic rear-view camera (180°)						•	•	•
Side blind spot alert					•	•	•	•
Enhanced automatic emergency braking							•	•
Adaptive cruise control							auto only	•
Lane positioning assistant							auto only	•
Exterior lighting								
LED headlights and daytime running lights	•	•	•	•	•	•	•	•
Automatic lighting control	•	•	•	•	•	•	•	•
LED tail lights					•	•	•	•
LED front fog lights					•	•	•	•
Automatic headlight levelling system							•	•
IntelliLux adaptive LED® Matrix headlights							•	•

Please note, Vauxhall driver assistance systems are intended to support the driver within the system-imminent limitations. The driver remains responsible for the driving task at all times.

### **PureConnect**

### Multimedia - Design/GS Petrol

### **Features**

- DAB Digital radio
- RDS with Traffic Programme
- AM/FM stereo radio
- Six speakers

### **Media connections**

- USB connection (Type C)
- Bluetooth® audio streaming

### Mobile phone portal

• Bluetooth® connectivity

### **Smartphone interface**

- Apple CarPlay and Android Auto<sup>™</sup>
- Smartphone projection that allows operations via voice command, touchscreen and buttons to control apps and music playback

#### Additional features

- Steering wheel-mounted audio controls
- Flexible roof-mounted aerial

### Multimedia Navi - GS Electric/Ultimate

### **Features over Multimedia**

- Predictive satellite navigation system
- Connected navigation via Vauxhall Connect
- 3D street level mapping
- European coverage Points-of-interest search
- Over-the-air map updates
- Wireless charger for mobile devices
- Front USB (Type C) and rear USB (Type C/charge only) connections
- Voice recognition
- Shark fin aerial

# Driver information Driver information display

- (centrally located in instrument cluster)Service-due indicator
- Deflation detection system

# Multi-function trip computer (displayed on driver information display)

- Trip mileage
- Vehicle range based on remaining fuel
- Average speed
- Average fuel economy
- Instantaneous fuel economy

# Central fascia display (format dependent on infotainment unit)

- Audio information
- Digital clock with automatic RDS time adjustment
- Outside air temperature with ice warning function
- Additional features dependent on infotainment unit

Model specific features	Design	Design Electric	Corsa YES	Corsa YES Electric	GS	GS Electric	Ultimate	Ultimate Electric
Driver information								
3.5-inch digital colour instrument cluster	•		•					
7-inch digital colour instrument cluster		•		•	•	•	•	•
Infotainment								
Multimedia with 10-inch touchscreen	•	•			•			
Multimedia Navi with 10-inch touchscreen						•	•	

# Vauxhall Connect



### **Safety**

The more you know, the safer your journey - that's why our smart tech and connected services keep you constantly updated on what's going on inside and outside your vehicle.

### Peace of mind

- Emergency call (SOS e-call)
- Breakdown call (b-call)



#### e-Remote control

Want seamless charging and added levels of comfort? Use e-Remote to schedule charging times, keep an eye on your range and even pre-set your vehicle's cabin temperature before you get in.

#### Convenience

- E-remote control (Electric only)\*\*
- Remote check of battery level, programming and charge management
- Pre-conditioning of vehicle temperature



### Live navigation plus<sup>†</sup>

With real-time directions and traffic information from the leading European GPS provider, TomTom®, every journey will be a breeze.

- TomTom® services
- Real time traffic news
- Parking prices and availability
- Weather forecast on your journey
- Natural voice control
- Fuel prices at petrol stations
- Search for charging stations
- Quick search for points of interest
- Road safety alerts



#### **Maintenance**

Connected services are here for you – even when things go wrong. Our Intelligent Telemaintenance service monitors the key functions of your vehicle – and notifies you as soon as something needs attention.

- Vehicle status and information\*\*
- Maintenance alerts, fuel level, average fuel consumption and mileage

Vauxhall Connect\* is the smart way to stay connected while on the road. Innovative technology systems and related services keep our drivers safe and provide an exciting, efficient yet safe trip.

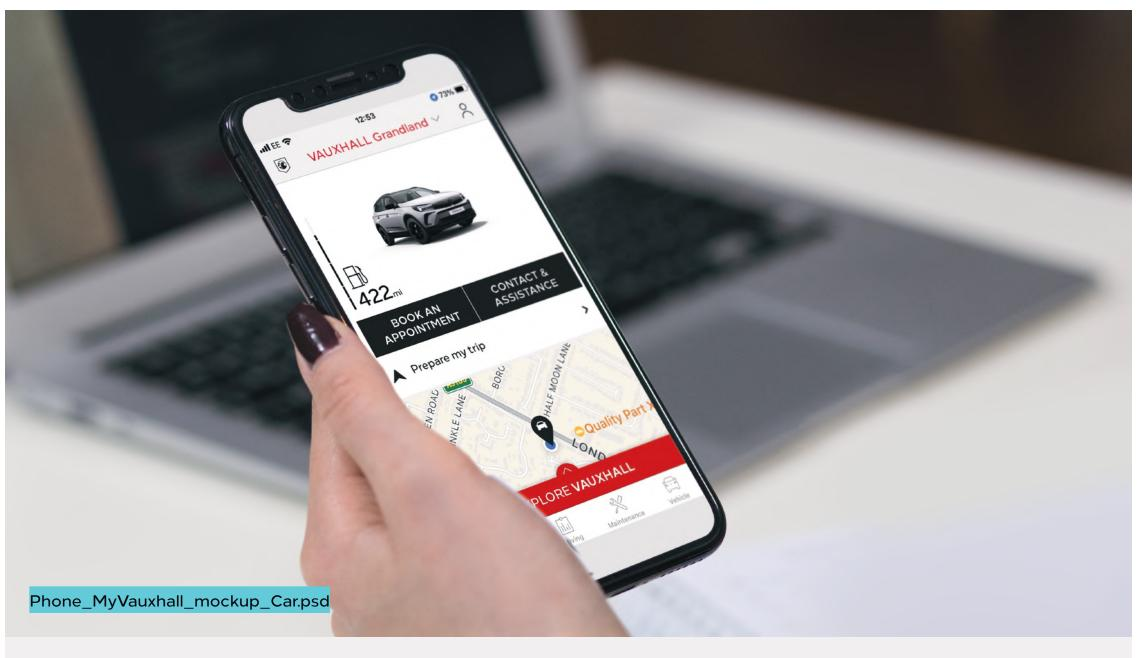


MyVauxhall now!

### **Explore MyVauxhall**

Ready to make life easier? Meet MyVauxhall - your one-stop shop for everything Vauxhall. Plan journeys from the comfort of your armchair. View your next scheduled service, book a vehicle repair, access your handbook and much more!

Also if you drive an electric vehicle or plug-in hybrid, you'll love our e-Remote Control app feature. Use it to pre-condition your cabin temperature before journeys – and maximise your charge. Or pre-schedule charging times at night, and benefit from cheaper electricity.



For more information visit vauxhall.co.uk/discover/myvauxhall.html

\*Subject to subscription – after you have taken delivery of your vehicle, please subscribe on: connect.vauxhall.co.uk \*\*via MyVauxhall App.†Standard on models with Satellite Navigation only. Additional terms and conditions apply to connected services, including customer acceptance of location sharing prior to activation.

# Comfort and convenience

Model specific features/options	Design	Design Electric	Corsa YES	Corsa Electric YES	GS	GS Electric	Ultimate	Ultimate Electri
Interior convenience								
Reach and rake adjustable steering				•	•			•
Steering wheel audio/phone/cruise controls			•	•	•	•	•	•
60/40 split folding rear seats	•	•	•	•	•	•	•	•
Rain-sensitive windscreen wipers	•	•	•	•	•	•	•	•
Automatic anti-dazzle rear-view mirror	•	•	•	•	•	•	•	•
Front centre armrest with storage					•	•	•	•
Keyless start		•		•		•		
Keyless entry and start						•**	•	•
Heating and ventilation	<u>,                                      </u>				,			,
Air conditioning with air recirculation facility	•		•					
Electronic climate control		•		•	•	•	•	•
Winter Pack (heated seats and heated steering wheel) - includes front centre armrest with storage					£350*	£350*	•	•
Interior lighting	•				,			,
LED ambient lighting						•	•	•
Interior styling								
Alloy-effect sports pedals					auto only	•	auto only	
Black headliner					•	•	•	•
Exterior convenience								
Fixed panoramic glass sunroof							£500*	£500*
Electrically adjustable/heated door mirrors								
Electrically folding door mirrors					•	•	•	•

# Safety and security

Model specific features/option	Design	Design Electric	Corsa YES	Corsa Electric YES	GS	GS Electric	Ultimate	Ultimate Electric
Airbags								
Driver's and front passenger's airbag		•	•	•	•		•	•
Front seat side-impact and full-size curtain airbags	•		•	•	•		•	•
Braking								
Hill start assist – holds the vehicle steady for two seconds on slopes with a gradient of over 3% after the brake pedal is released	•	•	•	•	•	•	•	•
Safety								
Deactivation switch for front passenger's airbag	•		•	•	•		•	•
ISOFIX child seat mountings incorporating top tether anchor points located on outer rear seats (does not include child seat)	•	•	•	•	•	•	•	•
Provision for spare wheel fitment – spare wheel is Retailer-fit, deletes emergency tyre inflation kit	£20*		£20*		£20*		£20*	
Security								•
Locking wheel bolts for alloy wheels	•	•	•	•	•	•	•	•
Remote control central locking	•	•	•	•	•	•	•	•
Remote control security alarm system					•	•	•	•

<sup>\*</sup>Optional at extra cost including VAT.







ISOFIX child seat mountings.

Remote control central locking.

Model specific features/options	Design	Design Electric	Corsa YES	Corsa Electric YES	GS	GS Electric	Ultimate	Ultimate Electric
Exterior styling								
Body-colour door handles, front and rear bumpers	•	•	•	•	•	•	•	•
Black door mirror housings	•	•	•	•	•	•	•	•
Body-colour roof and A-pillars	•	•	•	•	No-cost	No-cost	No-cost	No-cost
Black lower side window mouldings	•	•	•	•	•	•	•	•
Black roof and A-pillars			•	•	•	•	•	•
Chrome-effect Griffin logo and Black vizor frame	•	•	•	•				
Black Griffin logo and vizor frame					•	•	•	•
Sports front and rear body styling					•	•	•	•
High gloss black B-pillars					•	•	•	•
Chrome-effect exhaust tailpipe extension					*		•*	
Dark-tinted rear side and tailgate windows					•	•	•	•
Ultimate badging and sill plates							•	•

<sup>\*</sup>Available on 130PS models only.



Black Griffin logo and vizor frame.



Black roof and dark-tinted rear windows.



Rear Styling.

# **Exterior colours**

Arctic White (POWP)\*\*
Brilliant paint



Crimson Red (MOPQ)\*\*
Two-coat premium metallic paint £700



Crystal Silver (MOZR)\*\*
Two-coat metallic paint £600



**Graphic Grey (POSD)\*\***Two-coat premium metallic paint £700



Voltaic Blue (MOAV)\*\*
Two-coat metallic paint £600



Record Red (M01N)\*\*\*\*
Two-coat premium metallic paint



Carbon Black (M09V)\*\*\*
Two-coat metallic paint £600



The colours reproduced may vary slightly from the actual paint colour. As a result they should be used as a guide only. Your Vauxhall Retailer has a comprehensive display of our paint samples. Please note, vehicles illustrated are not model specific and are for illustrative purposes only.

\*Standard exterior paint. \*\*Optional at extra cost including VAT. \*\*\*Exclusive for the Corsa Electric YES/Corsa YES vehicles only. ‡Paints are free of charge for YES models.

# PureEnergy - Electric

### Single-speed electronic drive selector

As the motor is an all-electric single-speed drive unit, there is no need for multiple gears. Instead, the shifter lets the driver select from the following:

- Park Reverse Neutral Drive
- Braking (for increased regenerative braking)

### **Drive mode selector**

The driver can determine the driving style by selecting one of the following modes:

- Normal: for a balanced drive that offers a compromise between performance and energy efficiency
- **Sport:** for a dynamic drive with a responsive throttle and the highest top speed and torque
- **ECO**: for maximum range and energy efficiency. The ECO mode deactivates all unnecessary energy-consuming features and reduces the top speed, torque and overall performance

### Charging

Corsa Electric is fitted with a 11kW on board charger and is also equipped with a Mode 3 cable as standard. Additional charging accessories are available at extra cost. For more details please consult your local Retailer.

\*WLTP preliminary. \*\*5 hours (50kWh)/5 hour 15 minutes (51kWh).

The charging flap's Padlock LED lights up when the cable is correctly plugged in and locked and then acts as a user interface to show the charging status via coloured LED lights:

- White: welcome light that helps to light up the area, especially useful in dark conditions
- Flashing green: charging in progress
- Solid green: charging complete
- **Solid blue:** delayed charging toggled; changes to flashing green when charging commences
- Solid red: malfunction

The driver may also choose from two settings:

- Immediate charging (the standard setting):
   Starts charging as soon as the vehicle is docked for charging
- Delayed charging: This is especially useful for when cheaper electric rates are desired, e.g. charging at night. Simply enter a charging start time

Please note, EV range assumes that vehicle has been pre-conditioned prior to journey. This function can be accessed either via MyVauxhall App or by using the infotainment system.

Drivetrain – Electric	50kWh	51kWh		
CO <sub>2</sub> emissions	0g/km			
Maximum power	100kW (136PS)	115kW (156PS)		
Maximum torque	205Nm (151lb. ft.)	260Nm (192lb. ft.)		
Acceleration 0 - 62mph	8.2 sec	8.2 sec		
Maximum speed	93mph			
Transmission	Automatic electric dri	ve with fixed gear ratio		
Kerbweight	154	4kg		
Service interval	Initial inspection at 8,000 miles/1 year (whichever comes sooner). Thereafter 16,000 miles/2 years (whichever comes sooner)			
Battery	50kWh 51kWh			

Battery	50kWh	51kWh		
Battery capacity	50kWh	51kWh		
AC on-board charger speed	11kW			
EV range (WLTP high)*	221 miles	248 miles		
Energy consumption (Combined low/high)	15.7 – 16.3kWh/100km	14.4 – 14.5kWh/100km		
Battery warranty	8 years/100,000 miles/70% capacity			

Charging (Supply)	Socket	Charge Time (0 – 100%)
AC current - Domestic 3 pin socket (2.3kW)	Type 2	21h 45m
AC current - Home wallbox or public charger (7kW)	Type 2	7h 30m
AC current - Public charger (11kW)	Type 2	5h/5h 15m**
DC current – Rapid charger (100kW)	CCS	30m (0 – 80%)
Charging cables	11kW on-bo	ard charger

DC current - Rapid charger (100kw)	CCS	30M (0 - 80%)
Charging cables	11kW on-bo	oard charger
Mode 3, 3-phase 22kW cable	Star	ndard
Mode 2, emergency charging cable	Optional acc	cessory £584

The Corsa Electric is a battery electric vehicle requiring mains electricity for charging. Range data given has been determined according to WLTP test procedure methodology. The figures shown are intended for comparability purposes only and should only be compared to other cars tested to the same technical standard. The range you achieve under real world driving conditions will depend upon a number of factors, including but not limited to: the accessories fitted (pre and post registration); charging frequency; personal driving style; vehicle load and route characteristics; variations in weather; heating/air conditioning; pre-conditioning and battery condition. For more information, contact your local Vauxhall Retailer.

# PureEnergy - Petrol

Petrol engines	1.2 (75PS)	1.2 (100PS) Turbo	1.2 (100PS) Turbo Hybrid e-DCT6 auto	1.2 (130PS) Turbo automatic	1.2 (136PS) Turbo Hybrid e-DCT6 auto
Capacity	1199cc	1199cc	1199cc	1199cc	1199cc
Maximum power	75PS (55kW) @ 5750rpm	100PS (74kW) @ 5500rpm	100PS (74kW) @ 5500rpm	130PS (96kW) @ 5500rpm	136PS (100kW) @ 5500rpm
Maximum torque	118Nm (87lb.ft.) @ 2750rpm	205Nm (151lb.ft.) @ 1750rpm	205Nm (151lb.ft.) @ 1750rpm	230Nm (169lb.ft.) @ 1750rpm	230Nm (169lb.ft.) @ 1750rpm
Configuration	3 cylinders, 4 valves per cylinder, double overhead camshafts	3 cylinders, 4 valves per cylinder, double overhead camshafts	3 cylinders, 4 valves per cylinder, double overhead camshafts	3 cylinders, 4 valves per cylinder, double overhead camshafts	3 cylinders, 4 valves per cylinder, double overhead camshafts
Fuel/induction system	Naturally aspirated with Variable Valve Timing. Multi-point sequential fuel injection	Turbocharger. Multi-point sequential fuel injection	Turbocharger. Variable Valve Timing. Common rail direct injection	Turbocharger. Multi-point sequential fuel injection	Turbocharger. Variable Valve Timing. Common rail direct injection
Emission compliance	Euro 6d (6.3)	Euro 6d (6.3)	Euro 6d (6.4)	Euro 6d (6.3)	Euro 6d (6.4)
Service interval	12,500 miles or 1 year (whichever occurs sooner)	12,500 miles or 1 year (whichever occurs sooner)	16,000 miles or 1 year (whichever occurs sooner)	20,000 miles or 1 year (whichever occurs sooner)	16,000 miles or 1 year (whichever occurs sooner)

Performance, fuel economy and emissions	Performance (manufacturer's figures)		Fuel economy mpg (litres/100km)#		CO₂ emissions g/km#		Vehicle Excise Duty*		BiK rates from
	Maximum speed (mph)	Acceleration 0 - 62mph (sec)	Combined Low	Combined High	Combined Low	Combined High	First year rate	Standard rate	- 2023/24 tax year
1.2 (75PS)	108	13.2	51.4 (5.5)	52.3 (5.4)	121	123	£220	£190	29%
1.2 (100PS) Turbo	120	9.9	53.3 (5.3)	54.3 (5.2)	117	120	£220	£190	28%
1.2 (100PS) Turbo auto	119	10.8	51.4 (5.5)	51.4 (5.5)	125	125	£220	£190	30%
1.2 (100PS) Turbo Hybrid e-DCT6 auto	116	10.7	61.4 (4.6)	62.8 (4.5)	102	104	£185	£190	25%
1.2 (130PS) Turbo auto	130	8.7	49.6 (5.7)	49.6 (5.7)	127	127	£220	£190	30%
1.2 (136PS) Turbo Hybrid e-DCT6 auto	133	8.6	60.1 (4.7)	60.1 (4.7)	106	106	£185	£190	26%

<sup>#</sup>Figures shown are for comparison purposes and should only be compared to the fuel consumption and  $CO_2$  values of other cars tested to the same technical standard. The fuel consumption achieved, and  $CO_2$  produced, in real world conditions will depend upon a number of factors including, but not limited to: the accessories fitted (pre and post registration); variations in weather; driving styles and vehicle load. The WLTP (Worldwide Harmonised Light Vehicles Test Procedure) is used to measure fuel consumption and  $CO_2$  figures. The  $CO_2$  figures display a range to reflect the highest value for the highest emitting version with all available options added, through to a minimum value to represent the lowest emitting version in standard specification.

<sup>\*</sup>Correct at time of publication.

# **Specifications**

### **Transmissions**

Five-speed manual gearbox

Petrol engine: 1.2 (75PS)

Six-speed manual gearbox

Petrol engine: 1.2 (100PS) Turbo

**Eight-speed automatic transmission**Petrol engines: 1.2 (100/130PS) Turbo

This transmission enables increased drive comfort with improved fuel economy and features a manual shifting mode. For a more engaging drive, the driver can select gears using the shift paddles located on the steering wheel.

### **Drive mode selector (auto-only)**

The driver can determine the driving style by selecting one of the following modes:

- Normal: for a balanced drive that offers a compromise between performance and energy efficiency
- **Sport:** for a dynamic drive with a responsive throttle and the highest top speed and torque
- **ECO**: for maximum range and energy efficiency. The ECO mode deactivates all unnecessary energy-consuming features and reduces the top speed, torque and overall performance

### **Drive mode selector (manual-only)**

• **Sport:** available with the six-speed manual transmission featuring sound enhancement as well as a more responsive throttle and steering wheel

### **Hybrid e-DCT6 auto**

1.2-litre petrol engine paired with a new six-speed dual clutch automatic transmission and a 28hp electric motor.

Permanent magnet synchronous electric motor is integrated into the gearbox and produces peak power of 21kW (28hp) and maximum torque of 55Nm.

During deceleration from higher constant speeds, the petrol engine stops and the e-motor acts as a generator to recharge the hybrid system's 48v battery.

Under low torque requirements the e-motor allows short distances to be driven on electric power alone (e.g. when manoeuvring or under 18mph in city traffic). It also assists the petrol engine under acceleration, such as when driving from standstill.

### **Steering**

Speed-sensitive power-assisted steering

#### **Brakes**

- Electronic Stability Programme (ESP)
- Traction control
- Drag torque control
- Anti-lock Braking System (ABS)
- Electronic brakeforce distribution
- Emergency brake assist
- Cornering brake control
- Straight line stability control

### 1.2 (75PS) **Design/GS**

- Front ventilated discs: 356mm diameter
- Rear drums: 203mm diameter

### 1.2 (100PS) Design/Corsa YES/GS

- Front ventilated discs: 381mm diameter
- Rear drums: 203mm diameter

### 1.2 (100/130PS) Design/GS/Ultimate (auto only)

- Front ventilated discs: 381mm diameter
- Rear discs: 356mm diameter

### Fuel tank capacity

45 litres

Exterior dimensions – mm (inches)	Corsa	Corsa Electric
Length	4060 (159.8)	4060 (159.8)
Width (with mirrors)	1960 (77.2)	1960 (77.2)
Height	1433 (56.4)	1433 (56.4)
Wheelbase	2538 (99.9)	2538 (99.9)
Loadspace dimensions – mm (inches)	Corsa	Corsa Electric
Maximum length behind rear seats	885 (34.8)	885 (34.8)
Maximum length rear seats folded	1697 (66.8)	1697 (66.8)
Maximum width	867 (34.1)	867 (34.1)
Maximum height	574 (22.5)	574 (22.5)
Luggage capacities – Litres (cu.ft.)	Corsa	Corsa Electric
Rear seats up (under luggage compartment cover)	309 (10.9)	267 (9.4)
Rear seats folded (to roof)	1118 (39.4)	1081 (38.1)
Weights and towing data – kg	Gross vehicle weight	Maximum towing weights. Trailer with brakes (without brakes)
1.2 (75PS)	1550	500 (500)
1.2 (100PS) Turbo	1620	1200 (580)
1.2 (100PS) Turbo auto	1645	1200 (610)
	<u> </u>	<u> </u>
1.2 (100PS) Turbo duto  1.2 (100PS) Turbo Hybrid e-DCT6 auto	1690	1200 (423)
	1690 1650	1200 (423) 1200 (610)

Please note: Gross vehicle weight is the total permissible weight of the vehicle including passengers and their luggage. The maximum roof rack loading should not exceed 70kg. The maximum towing weights are based on the ability of the car, with two occupants of 75kg each, to restart on a 12% gradient, which is approximately 1 in 8.3, at sea level. The permitted trailer load applies up to the specified incline and up to an altitude of 1000 metres above sea level. The permissible gross train weight decreases by 10% for every 1000 metres of additional altitude. At altitudes above 1500 metres, the engine output may drop with a corresponding reduction in towing capability. Any extra weight, such as luggage or additional passengers, should be deducted from the maximum towing weight. With a trailer fully loaded, maximum noseweight should not exceed 55kg. Always fit Vauxhall towing attachments and accessories available from your Vauxhall Retailer. They are designed specifically for Vauxhall models and carry a 12-month guarantee. During trailer towing do not exceed a maximum speed of 60mph. This speed limit is also applicable in countries with higher permitted speeds for trailer-vehicle combinations. Pay attention to the local speed limits. For trailers with low driving stability and caravans the use of an oscillation damper is strongly recommended.

# Company car driver and fleet information

### Benefit in kind company car taxation\*

The car benefit charge will be the car's list price (including VAT, options and accessories fitted, delivery to Retailer and number plates, but excluding Vehicle Excise Duty and new vehicle first registration fee) multiplied by the percentage charge for the CO<sub>2</sub> emissions band in which the car falls (see table opposite). Multiply this figure by your personal income tax rate (20%\*\* for Basic Rate, 40%\*\* for Higher Rate) to calculate your annual benefit in kind tax liability.

### **Generic example:**

ELECTRIC vehicle: Og/km CO <sub>2</sub>	
On-the-road RRP	£27,305.00
Deduct: Vehicle Excise Duty	£0.00
New vehicle first registration fee	-£55.00
Effective list price	£27,250.00
Add: Optional two-coat metallic paint	£600.00
List price for tax purposes (P11D value)	£27,850.00
Car benefit charge 2023 – 24 tax year (2%)	£557.00
Benefit in kind tax liability	
Basic Rate (20%) tax payer	£111.40
Higher Rate (40%) tax payer	£222.80

<sup>\*</sup>Please note this Price Guide provides taxation information as a guide only. Vauxhall does not provide taxation guidance. Drivers should always take professional advice on their own tax position. \*\*Excludes residents of Scotland.

#### **BiK for Scottish Residents**

Effective 6 April 2018 the Scottish Government have introduced their own BiK taxation structure. This only applies to Company Car Drivers that are Scottish taxpayers. HMRC will determine whether or not an individual is a Scottish taxpayer based on where their main place of residence is.

#### The BiK rates for Scotland are:

- Over £12,570 £14,732 Starter Rate 19%
- Over £14,732 £25,688 Basic Rate 20%
- Over £25,688 £43,662 Intermediate Rate 21%
- Over £43,662 £150,000 Higher Rate 41%
- Above £150,000 Top Rate 46%

To calculate your own personal liability, click the link **Vauxhall BiK Tool** 

CO <sub>2</sub> (g/km)	Electric range (miles)	% 2024 – 25 tax year
0	_	2%
1 – 50	130+	2%
1 – 50	70 – 129	5%
1 – 50	40 – 69	8%
1 – 50	30 – 39	12%
1 – 50	<30	14%
51 – 54	_	15%
55 – 59	_	16%
60 – 64	_	17%
65 – 69	_	18%
70 – 74	_	19%
75 – 79	_	20%
80 – 84	_	21%
85 – 89	_	22%
90 – 94	_	23%
95 – 99	_	24%
100 – 104	_	25%
105 – 109	_	26%
110 – 114	_	27%
115 – 119	_	28%
120 – 124	_	29%
125 – 129	_	30%
130 – 134	_	31%
135 – 139	_	32%
140 – 144	_	33%
145 – 149	_	34%
150 – 154	_	35%
155 – 159	-	36%
160+	_	37%

### **Vehicle Excise Duty**<sup>†</sup>

The amount of Vehicle Excise Duty (road fund licence) payable on new cars varies depending on the level of carbon dioxide (CO<sub>2</sub>) emissions produced by the vehicle. CO<sub>2</sub> emissions are measured in grams per kilometre (g/km) travelled and divided into 13 charging bands shown in the table below.

A 'first year rate' of Vehicle Excise Duty is payable on all new cars and in subsequent years the amount payable reverts to a different rate. Also, for vehicles with a list price over £40,000, including factory-fitted options, an additional £410 is payable for five years after registration.

VED Band	CO₂ (g/km)	First year rate Petrol/ Diesel	First year rate Hybrid/ Electric
Α	0	£O	£O
В	1-50	£10	£O
С	51 – 75	£30	£20
D	76 – 90	£135	£125
Е	91 – 100	£175	£165
F	101 – 110	£195	£185
G	111 – 130	£220	£210
Н	131 – 150	£270	£260
I	151 – 170	£680	£670
J	171 – 190	£1,095	£1,085
K	191 – 225	£1,650	£1,640
L	226 – 255	£2,340	£2,330
M	Over 255	£2,745	£2,735

<sup>&</sup>lt;sup>†</sup>Correct at time of issue.

### Fleet Toolbox

The Fleet Toolbox has a host of useful calculators, comparators, interactive listings and information.

### Click the link for more information

**Vauxhall Fleet Tool Box** 

### **Contact Vauxhall Fleet**

Please contact one of our dedicated sales teams who will be happy to help with your particular enquiry.

### Fleet Decision Makers

Depending on the size of your fleet of vehicles, we have a dedicated team to handle your enquiries. The lines are open Monday to Friday excluding Bank Holidays.

#### 1 – 24 vehicles

Call: **0203 885 4560** (8:30am – 5:00pm) Email: enquiries@stellantis-fleet.co.uk

#### 50+ vehicles

Call: **0203 885 4562** (8:30am – 5:00pm) Email: **enquiries@vauxhallfleet.co.uk** 

### Special Vehicles (Police, Fire and Ambulance) Email: psvo@stellantis.com

For more information visit vauxhall.co.uk/fleet

# **Further information**

### **On-the-road prices**

To eliminate uncertainty about hidden costs when buying a new car, Vauxhall publishes on-the-road recommended retail prices (RRP) and these are shown in the pricing tables within this price guide. These prices include VAT, number plates and delivery to Retailer of £900.00 (including £150.00 VAT), 12 months' Government Vehicle Excise Duty and the DVLA new vehicle first registration fee of £55.00.\*

Please note: The on-the-road recommended retail price (RRP) does not include fuel supplied by the Retailer, motor insurance or any other goods or services supplied by agreement between the Retailer and the customer.

### **Price protection**

Order a new Vauxhall for build in the current model year (as confirmed by your Retailer) for delivery no more than three months in advance and the price you are quoted is the price you pay. This is irrespective of any subsequent price rises between placing your order and delivery of your new car, but you must take delivery as soon as the car is available. Please note: Vauxhall Motors Limited is not liable for price adjustments caused by Government changes in the rate of VAT (currently 20%), Vehicle Excise Duty, DVLA new vehicle first registration fee or by any other applicable legislation or regulations.

### **Customer Care Commitment**

For added peace of mind, Vauxhall has an innovative Customer Care Commitment that offers the following:

• Three-year vehicle warranty consisting of a one year/unlimited mileage manufacturer's warranty and a second and third year manufacturer's warranty with a 60,000 miles limitation

- Vauxhall Assistance for 12 months from first registration
- Six years' body panel anti-perforation warranty

  Please note: Warranty is only available on
  vehicles sourced from Vauxhall Motors Limited.

  Terms and conditions apply please see your
  Vauxhall Retailer for details.

### **Vauxhall Assistance**

Vauxhall Assistance is provided automatically with every new Vauxhall for 12 months from first registration and covers everything from accident assistance, roadside recovery and 'at home' service to flat tyres. For even more peace of mind, on fully electric models, the cover is extended\*\* to 3 years. Even more reason for you to stay calm and let us take care of everything should the need arise. With Vauxhall Assistance help is literally just a free<sup>†</sup> phone call away, 24 hours a day, 365 days a year!

### **LEASYS**

### Leasys UK

Leasys is the proud Business Contract Hire partner of Vauxhall and consequently, can provide quick vehicle delivery to keep your business mobile. Specialised in Medium to Long-Term Leasing options and Fleet Management solutions for businesses of all sizes, <a href="Leasys">Leasys</a> lead mobility by offering sustainable and innovative solutions designed around customers, for a best-in-class experience. Their team of experts can personally support you and provide dedicated consultation.

<a href="Leasys">Leasys</a> lead mobility by offering sustainable and innovative solutions designed around customers, for a best-in-class experience. Their team of experts can personally support you and provide dedicated consultation.

<a href="Leasys">Leasys</a> lead mobility by offering sustainable and innovative solutions designed around customers, for a best-in-class experience. Their team of experts can personally support you and provide dedicated consultation.

<a href="Leasys">Leasys</a> lead mobility by offering sustainable and innovative solutions designed around customers, for a best-in-class experience. Their team of experts can personally support you and provide dedicated consultation.

<a href="Leasys">Leasys</a> lead mobility by offering sustainable and innovative solutions designed around customers, for a best-in-class experience. Their team of experts can personally support you and provide dedicated consultation.

<a href="Leasys">Leasys</a> lead mobility by offering sustainable and innovative solutions designed around customers, for a best-in-class experience. Their team of experts can personally support you and provide dedicated consultation.

<a href="Leasys">Leasys</a> lead mobility by offering sustainable and innovative solutions designed around customers, for a best-in-class experience. Their team of experts can personally support you and provide dedicated consultation.

<a href="Leasys">Leasys</a> lead mobility by offering sustainable and innovative solutions designed around customers.

<a href="Leasys">L

### In the event of an accident

Vauxhall Accident Management helps keep you mobile following an accident. Benefits include vehicle recovery, Vauxhall-approved repairs and contacting your insurer. For more details, visit vauxhall.co.uk/AccidentManagement

### Vauxhall Flexcare - Service Plans and Extended Warranty

Designed for your peace of mind. A collection of extended warranty and service plans to match the way you drive.

### **Extended Warranty**

An extended warranty for your Vauxhall offers you similar cover for material or manufacturing defects beyond the original warranty period on the vehicle. By choosing an official Vauxhall Extended Warranty, we guarantee that any repairs you need are carried out by Vauxhall trained technicians using genuine Vauxhall parts.

### **Service Plans**

There's no need to worry about budgeting for your next service. Simply take out a Vauxhall Fixed Price Service Care Plan. You can then focus on the more important things in life, knowing your servicing costs are taken care of. For more information, click on the link below or call us on 0345 600 2065. See vauxhall.co.uk/discover/here-for-you.html

### **Vauxhall Service Club**

A world of servicing, repair and accessory benefits with Vauxhall Service Club is available for all Vauxhall owners, and it's free to join via the MyVauxhall app (terms and conditions apply). For a list of benefits and details on how to join visit: vauxhall.co.uk/serviceclub

### Vauxhall Insurance with added reassurance

Join the family or find out more about Vauxhall Insurance Services by contacting our insurance team on **0330 678 1130**<sup>††</sup>, or visit: vauxhall.co.uk/offers-finance/insurance.html

### Vauxhall Accessories

From the small things that make life easier to the big things that make life exciting – personalise your Vauxhall with Vauxhall Accessories. So what are you looking for? A device holder, roof box, or even splash guards? Whatever it is we've got the solution for you. With our huge accessory range, all tailor-made for your Vauxhall and come with a full year's warranty. For further details visit your local Retailer or see vauxhall.co.uk/owners/accessories.html

### **Protecting the environment**

Vauxhall's commitment to the environment is demonstrated by our products' many environmental awards. For even more information on Vauxhall's efforts to achieve an environmentally sustainable future, and how to dispose of your end-of-life vehicle, see vauxhall.co.uk/recycling

### For more product information

For further information on the Vauxhall range or location of your nearest Vauxhall Retailer please call **0800 026 0034**. Alternatively, details can be found on our website at **vauxhall.co.uk** 

### VAUXHALL

For more information call 0800 026 0034

For Fleet enquiries call **0203 476 2268** 

Discover the full Vauxhall range at vauxhall.co.uk

Join us online

The invoice price, including delivery to Retailer, factory-fitted options, accessories fitted by the Retailer and number plates, is subject to VAT. Some feature descriptions in this guide may refer to, and some illustrations may show, optional equipment not included in the standard delivery. The information contained in this guide was accurate at the time of publication. We reserve the right to make changes in design and equipment. Please note that Vauxhall Retailers are not the agents of Vauxhall Motors Limited and are not authorised to bind Vauxhall Motors Limited by any specific or implied undertaking or representation. It is advisable to ensure that your motor insurance policy provides adequate cover for additional fitted options and accessories. The colours in this guide are only approximate actual colours. Illustrated optional equipment is available at extra charge. Availability, technical features and equipment provided on our vehicles can vary by model. For precise information on the equipment provided on our vehicles, please contact your local Vauxhall Retailer.